

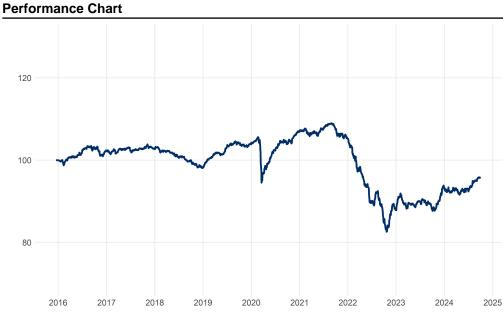
# White Fleet II - Centrica Global Bond Fund

## September 2024



White Fleet II - Centrica Global Bond is an open-end fund incorporated in Luxembourg. The Fund's objective is to achieve a capital appreciation in the long term employing a multi sector asset allocation strategy.

The Fund invests in debt securities, all types of asset-backed securities, convertible bonds, convertible notes, alternative fixed income strategies and securities warrants. This Subfund is actively managed without

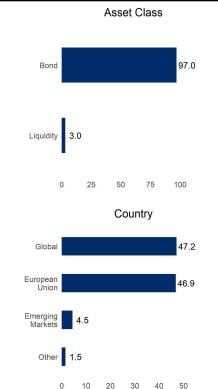


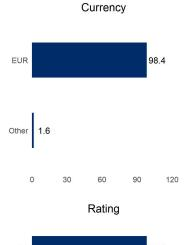
					Since
	3 Months	6 Months	YTD	1 Year	
Performance	3.4%	2.9%	2.6%	8.6%	-4.1%

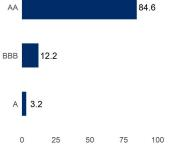
## Monthly Performance Net of Fees (last 3 years)

		-						-						
_ `	Year	Jan	Feb	Mar	Apr	May	Jun	Jul	Aug	Sep	Oct	Nov	Dec	Yearly
	2024	-0.3%	-0.8%	0.8%	-1.4%	0.5%	0.4%	1.5%	0.9%	1.0%				2.6%
_	2023	3.7%	-1.6%	-0.7%	0.4%	-0.3%	0.9%	0.4%	-0.4%	-1.9%	0.1%	2.8%	2.8%	6.4%
_ `	2022	-2.0%	-3.0%	-1.7%	-3.0%	-1.5%	-4.5%	2.3%	-2.2%	-5.5%	-1.1%	4.7%	-0.0%	-16.6%

## Exposures







#### **Fund Facts**

reference to any benchmark.

**Fund Profile** 

Fund Focus	Bond	
Fund Geographical Focus	Global	
Fund of Funds	Yes	
Investment Manager	Copernicus Wealth Management SA	F
Investment manager since	2021-02-25	
Location	Lugano	_
Fund domicile	Luxembourg	ľ
UCITS	Yes	
Fund currency	EUR	-
Close of financial year	31st December	-
Inception date	2015-12-17	-
Countries of distribution	Italy, Luxembourg, Switzerland	-
Management Company	MultiConcept Fund Management SA	E
Depositary	Credit Suisse (Luxembourg) SA	
Administrator	Credit Suisse Fund Services (Luxembourg) SA	
Auditor	PwC Luxembourg SC	
Dealing Frequency	Daily	
Subscriptions	0 days notice	
Redemptions	1 day notice	
Last NAV	95.91	
Total Assets (Millions)	38.04	

Fund Statistics					
	Since Inception	1 Year	Instrument		
Annualized Volatility (%)	3.2	3.2	Robeco Glol		
Annualized Downside Volatility (%)	2.7	1.8	Storm Bond		
Max Drawdown (%)	24.2	2.4	Man GLG H		
Sharpe Ratio	-0.1	2.6	FISCH Bond		

#### Fop holdings

r Instrument	% of Assets
2 Robeco Global Credits Fund	9.4
B Storm Bond Fund	8.3
4 Man GLG High Yield Opportunities Fund	8.1
6 FISCH Bond Global Corporates Fund	8.0
Government of France 3.5%/ Nov 2033	7.8

## **Monthly Commentary**

The Fund (share class I-EUR) returned +0.99% in September. At the beginning of September bond yields declined as investors anticipated more aggressive rate cuts from the Fed, including the possibility of a 50bps cut at the upcoming meeting. This was despite economic data mostly aligning with expectations, and signs of a rebound in shelter inflation from the August consumer price index, although the labor market report did confirm earlier indications of slowing. At its September meeting, the Fed implemented the expected 50 bps cut and emphasized its commitment to preventing further employment weakness. However, it maintained a positive outlook on the labor market, with long-term policy rate estimates, shifting upward. This led to a steepening of the yield curve. In the latter half of the month, longer-term bond yields increased as stronger-than-expected economic data, including jobless claims, were released. The US 10-year bond closed the month at 3.79%, reflecting rate-cutting measures. The decision of the Fed set the stage for other central banks to either take more aggressive easing actions or adopt a more dovish stance on rates. In Europe, the ECB and SNB both reduced rates by 25bps. In China, the Politburo surprised the markets with a series of stronger-than-expected stimulus initiatives, including a 20bps policy rate cut and a 50bps reduction in the banks' reserve ratio. The best contributors were a position in Man GLG High Yield Opportunities Fund (gross portfolio contribution: +13bps), Robeco Global Credits Fund (gross portfolio contribution: +13bps), and Government of Fance 3.5%/ Nov 2033 (gross portfolio contribution: +13bps). There were no notable detractors over the month.

#### **Fund classes**

Class	Class Type	CCY	Launch Date	Min. Inv.	ISIN	Bloomberg Ticker	Management Fee	Performance Fee
I EUR	Institutional - Accumulation	EUR	2015-12-17	1'000	LU1311508904	WFGPCIE LX	0.50%	0.00%
I USD Hedged	Institutional - Accumulation	USD	2021-03-16	1'000	LU1311509894	CECGBIU LX	0.50%	0.00%
Other share classes are	available upon request							

## **Copernicus Wealth Management**

Swiss centre of excellence for innovation-oriented Asset Management, Wealth Management, Risk Management and family office financial services Founded in December 2016, Copernicus is an independent financial group with offices in Lugano and Zurich. The Group is majority-owned by its founding partners. In 2017, Copernicus Wealth Management obtained its licence for the Collective Investment Schemes Act (CISA) by the Swiss Financial Market Supervisory Authority (FINMA). The offer of Copernicus includes Asset Management, Risk Management, Family Office, Investment Advisory and Wealth Planning services. Copernicus Wealth Management acts independently of banks or other financial entities with complete freedom of choice of financial products and services. The Group currently comprises of Copernicus Wealth Management, Finpartner Financial Services and Thalia Capital Advisors.



#### Disclaimer

This is an advertising document. The state of the origin of Centrica – Global Bond Fund (the "Fund") is Luxembourg. This document may only be provided to qualified investors in Switzerland, within the meaning of art. 10 para. 3 and 3ter CISA and to professional investors in Luxembourg. In Switzerland, the representative is Acolin Fund Services AG, Leutschenbachstrasse 50, CH-8050 Zürich, whilst the paying agent is Credit Suisse (Switzerland) (td, Paradeplatz 8, CH-8001 Zurich. The basic documents of the Fund as well as the annual and, if applicable, semi-annual report may be obtained free of charge from the representative. The performance shown does not take account of any commissions and costs charged when subscribing to and redeeming shares. Past performance may not be reliable guide to future performance. The current document is intended for information purposes only and shall not to be used as an offer to buy and/or sell shares. Before the subscribin you should read the prospectus. Unless otherwise stated, opinions, calculations and estimates included in this report do not constitute the judgment of Copernicus Cannot guarantee its accuracy and such information may be incomplete or condensed. Certain information is presented as background on market historical characteristics. Performance analysis assumes an investment at the beginning of the period and reinvestment of the proceeds from such investment over the entire period. Investment performance provided does reflect management fees, performance fees and other expenses. Historical market characteristics may not be indicative of future market characteristics. This report is for informational purposes only and does not constitute an offer to sell or the solicitation of an offer to purchase any securities in any jurisdiction in which such an offer or solicitation is not authorized. Further, this report is not to be construed as investment advice. No securities are offered in the United States or to US persons and securities are not registered in the United St