## GAM Star MBS Total Return Ordinary USD Inc

Marketing Material - Data as of 31.08.2024





#### Investment objective and overview

The investment objective of the Fund seeks to generate returns. The Fund seeks to achieve this objective primarily through selective investment in a diversified portfolio of mortgage backed debt securities ("MBS") and asset backed debt securities ("ABS"). The Fund may also invest to a lesser extent in debt securities (such as bonds and notes) issued by corporations and governments.

The Fund gives investors easy access to asset backed securities, which may offer attractive potential returns in various segments The objective is to identify the potential investments that, in the Investment manager's opinion, are attractive and could generate positive opportunities for investors

A highly qualified and experienced management team actively manages the Fund.

Capital at Risk: All financial investments involve an element of risk. Therefore, the value of the investment and the income from it will vary and the

Counterparty / Derivatives Risk: If a counterparty to a financial derivative contract were to default, the value of the contract, the cost to replace it

and any cash or securities held by the counterparty to facilitate it, may be lost.

Credit Risk / ABS / MBS: The issuer of mortgage or asset-backed securities may not receive in full the amounts owed to them by underlying borrowers, affecting the performance of the Fund.

Credit Risk / Non-Investment Grade: Non-investment grade securities, which will generally pay higher yields than more highly rated securities, will

be subject to greater market and credit risk, affecting the performance of the Fund.

Currency Risk - Non Base Currency Share Class: Non-base currency share classes may or may not be hedged to the base currency of the Fund. Changes in exchange rates will have an impact on the value of shares in the Fund which are not denominated in the base currency. Where hedging strategies are employed, they may not be fully effective.

Leverage Risk: Derivatives may multiply the exposure to underlying assets and expose the Fund to the risk of substantial losses.

Liquidity Risk: Some investments can be difficult to sell quickly which may affect the value of the Fund and, in extreme market conditions, its ability to meet redemption requests

List Not Exhaustive: This list of risk factors is not exhaustive. Please refer to the relevant Fund's prospectus

#### Fund performance

Performance - % Growth

15%

10%

5%

0% -5%

-10%

-15%

| i una periorina  | 1100 |            |             |      |             |       |             |       |                 |            |             |                 |
|------------------|------|------------|-------------|------|-------------|-------|-------------|-------|-----------------|------------|-------------|-----------------|
| Performance in % | 6    | Cumulative |             |      |             |       |             |       |                 | Annualised |             |                 |
|                  | YTD  | 1M         | 3M          | 6M   | 1Y          | 2Y    | 3Y          | 5Y    | Since<br>launch | 3Y         | 5Y          | Since<br>launch |
| Fund             | 5.54 | 0.81       | 2.32        | 4.30 | 6.70        | 6.93  | 6.36        | 10.17 | 14.81           | 2.08       | 1.95        | 2.09            |
| Benchmark        | 3.40 | 1.56       | 5.49        | 5.50 | 7.54        | 5.12  | -5.12       | -0.98 | 5.89            | -1.74      | -0.20       | 0.86            |
| Rolling performa | nce  |            |             |      |             |       |             |       |                 |            |             |                 |
| Aug - Aug (%)    |      |            | 2019 - 2020 |      | 2020 - 2021 |       | 2021 - 2022 |       | 2022 - 2023     |            | 2023 - 2024 |                 |
| Fund             |      |            | -0          | .33  |             | 3.92  |             | -0.53 |                 | 0.21       |             | 6.70            |
| Benchmark        |      |            | 4           | .55  |             | -0.17 |             | -9.74 |                 | -2.25      |             | 7.54            |

### Fund statistics

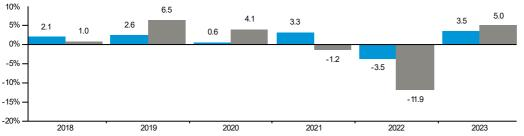
| Statistic   | Fund  | Benchmark |
|---|-------|-----------|
| Annualised standard deviation (%)                       | 2.38  | 8.27      |
| Beta  | 0.05  | n.a.      |
| Correlation   | 0.19  | n.a.      |
| Sharpe ratio**  | -0.63 | -0.64     |
| Tracking error (%)                                      | 8.02  | n.a.      |
| * Computed over 3 years                                 |       |           |
| **Risk free rate is Average USD 1 Month<br>Deposit Rate |       |           |

### Portfolio statistics

| Statistic             | Fund |
|-----------------------|------|
| Average coupon (%)    | 4.54 |
| Yield to maturity (%) | 6.76 |
| Effective duration    | 0.82 |
| Average life          | 4.42 |

Dec 20

Dec 18



#### Risk profile

| Lower risk              |   | Higher risk              |
|-------------------------|---|--------------------------|
| Typically lower rewards |   | Typically higher rewards |
| 1 2 3                   | 4 | 5 6 7                    |

#### **Fund facts**

Fund management company: GAM Fund

Management Limited

Investment management company: GAM USA Fund managed by: Tom Mansley, Chien-Chung

Chen, Gary Singleterry
Legal structure: PLC (IE)

Domicile: Ireland Benchmark: ICE BofA US Mortgage Backed

Securities in USD IA Sector: Specialist Bond

Inception date of the fund: 23.07.2014 Inception date of the class: 27.12.2017 Total fund assets: USD 266.21 m Base currency of the class: USD Currency hedging: not hedged against base

currency Min investment of the class: USD 10,000

Dealing day: Daily

Subscriptions (Cut off): Daily (Notice 1 BD 12:00

Redemptions (Cut off): Daily (Notice 5 BD 12:00

Investment manager and sponsor fees: 1.30% Please see the current fund prospectus for further details on fees and charges Ongoing charge: 1.48%, 31.12.2023

Performance fee calculation methodology: 10% of any Share Class Return, subject to a High Water Mark or outperformance of the prorated United States SOFR Secured Overnight Financing Rate Compounded Index, whichever is lower

Performance fee: 0.00%, 31.12.2023 ISIN: IE00BNQ4LM51 Bloomberg: GAMIUOI ID SEDOL: BNQ4LM5 Valoren: 39475086 WKN: A2H9FA

Data sources: RIMES, Bloomberg

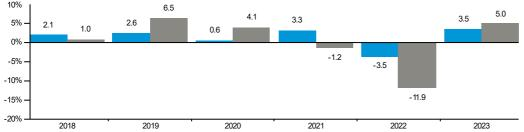
### **Contact details**

**GAM Fund Management Limited** Dockline, Mayor Street, IFSC, Dublin, Ireland Freephone: 0800 919 927 (UK only)

Tel: +353 (0) 1 6093927 Fax: +353 (0) 1 6117941

For updates on this fund see www.gam.com. Access may be subject to certain restrictions

# Calendar year performance in %



Key to charts and tables:

Fund: GAM Star MBS Total Return Ordinary USD Inc Benchmark: ICE BofA US Mortgage Backed Securities in USD

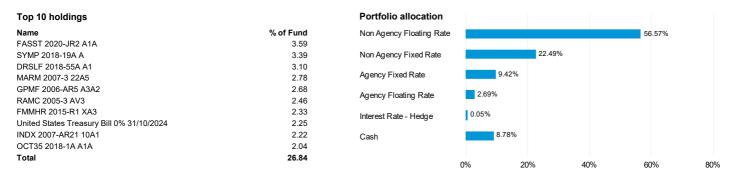
Dec 22

Past performance is not an indicator of future performance and current or future trends. The performance values refer to the net asset value and are calculated without the commission and costs incurred on issue, redemption or swapping (e.g. transaction and custody costs of the investor). The fund does not include the security of capital which is characteristic of a deposit with a bank or building society. The indications are based on figures denominated in USD. If this currency is different from the currency of the country in which the investor is resident, the return may increase or decrease as a result of currency fluctuations. Indices cannot be purchased directly

Before subscribing, please read the prospectus and the KID/KIID which are available at www.gam.com or from your distributor.



#### Asset allocation



Allocations and holdings are subject to change. Past performance is not an indicator of future performance and current or future trends.

#### **Glossary**

**Average coupon:** is the average yield paid by a fixed-income security. The coupon rate is the yield the bond paid on its issue date. **Average life:** is the average length of time the principal of a financial obligation is expected to be outstanding.

Effective duration: calculates the expected price decline for a bond when interest rates rise by 1%. When all other factors are equal, the longer the maturity of a bond, the larger the effective duration.

High water mark: the high water mark principle establishes a cap on or allows for a potential rise in performance fees. According to this principle, the investment fund manager only receives the relevant remuneration when the fund exceeds the highest level of return that it has ever achieved.

Ongoing charge: the ongoing charge is a measure of the annual expenses incurred by a fund and is expressed as a percentage. It allows an accurate comparison of the costs of funds from different companies to be made

Risk rating: The summary risk indicator is a combination of a market risk measure and credit risk measure. The market risk measure is based on an annualized volatility measure, calculated over the last 5 years of history if available. Where 5 years' performance history is not available the data is supplemented by proxy fund, benchmark data or a simulated historical series as appropriate. This profile is determined using historical data, as such may not be a reliable indication for the future risk profile. The credit risk measure is assessing credit and concentration risk within the portfolio. The indicators are not guaranteed and may shift over time. The lowest category does not mean 'risk free'.

Yield to maturity (%): the yield to maturity is the average yield generated by an investment each year if it is held until expiry

#### Important legal information

Source: GAM, unless otherwise stated. (Where applicable and, unless otherwise noted, performance is shown net of fees, on a NAV to NAV basis). GAM has not independently verified the information from other sources and GAM gives no assurance, expressed or implied, as to whether such information is accurate, true or complete. This document is not intended for distribution to or use by persons or entities with nationality of or with their residence, domicile or registered office in a State or Country in which such distribution, publication, making available or use is contrary to laws or other regulations. The responsibility for the further use of fund descriptions contained in this document lies solely with the intermediary. Nothing contained herein constitutes investment, legal, tax or other advice, nor is it to be solely relied on in making an investment or other decision. This document qualifies as marketing material. The views expressed herein are those of the manager at the time and are subject to change. The price of shares may go down as well as up and the price will depend on fluctuations in financial markets outside GAM's control. As a result an investor may not get back the amount invested. Past performance is not indicative of future performance and reference to a security is not a recommendation to buy or sell that security. Allocations and holdings are subject to change. This document is a mere advertisement and not an invitation to invest in any GAM product or strategy. Investments should only be made after a thorough reading of the current prospectus, the collective investment agreement (contractual funds), the articles of association/investment regulations/company agreement (corporate funds), the Key Information Document/Key Investor Information Document (KID/KIID, BIB or similar) and the current annual and semi-annual reports (the legal documents), as well as after consulting an independent finance and tax specialist. The legal documents can be obtained in hard copy and free of charge from the addresses indicated below. Some of the sub-funds may not be registered for sale in all jurisdictions. Therefore, no active marketing must be carried out for them. Subscriptions will only be received and the addresses indicated below. Some of the sub-funds may not be registered for sale in all jurisdictions. Therefore, no active marketing must be carried out for them. Subscriptions will only be received and shares or units issued on the basis of the current fund prospectus. Shares of the fund have not been registered under the US Descurities Act of 1933, as amended (the "Securities Act") and the fund is not registered under the US Investment Company Act of 1940, as amended (the "Company Act"). Accordingly, such shares may not be offered, sold or distributed in the United States or to US persons unless an exemption from registration under the Securities Act and the Company Act is available. In addition, certain GAM products are closed to all US investors. This material/presentation mentions one or several sub-funds of GAM Star Fund p.l.c., registered office at Dockline, Mayor Street, IFSC, Dublin, Ireland, an umbrella investment company with variable capital and segregated liability between the sub-funds, incorporated under the laws of Ireland and authorised by the Central Bank of Ireland (CBI) as a UCITS Fund in accordance with the Directive 2009/65/EC. Management Company is GAM Fund Management Limited, Dockline, Mayor Street, IFSC, Dublin, Ireland. SWITZERLAND: The legal documents in German can be obtained free of charge, from the Swiss Representative: Carne Global Fund Managers (Schweiz) AG, Beethovenstrasse 48, CH-8002 Zurich or on the internet at www.gam.com. Paying Agent is State Street Bank International GmbH, Munich, Zurich Branch, Beethovenstrasse 19, CH-8027 Zurich. GERMANY: The legal documents in English and the KID/KIID in German can be obtained free of charge, from the information agent GAM (Luxembourg) S.A. - Zweigniederlassung Deutschland, Bockenheimer Landstr. 51-53 60325 Frankfurt am Main or on the internet at www.funds.gam.com. Paying Agent in Austria, Erste Bank der oesterreichischen Sparkassen AG, Graben 21, A-1010 Vienna or on the internet at www.gam.com. BULGARIA: The English version of the document is destined exclusively for professional or institutional investors in Denmark and shall not be passed on to third parties. Particularly, this document shall not be used as advertising material for distribution to retail investors or any other kind of public offering of the funds, their sub-funds or share categories. The English version of the prospectus, the articles of association and the most recent published distribution to retail investors or any other kind of public offering of the funds, their sub-funds or share categories. The English version of the prospectus, the articles of association and the most recent published annual- and semi-annual report, as well as the Danish version of the KID/KIID, can be obtained free of charge on the internet at www.gam.com. FINLAND: The English version of the prospectus and the Finnish version of the KID/KIID can be obtained free of charge from the centralising agent in France, CACEIS Bank, 1-3, place Valhubert - 75013 Paris or on the internet at www.gam.com. IRELAND: The legal documents in English can be obtained free of charge from the Management Company GAM Fund Management Limited, Dockline, Mayor Street, IFSC, Dublin or on the internet at www.gam.com. LUECHTENSTEIN: The legal documents in English and the KID/KIID in German can be obtained free of charge, from the representative and paying agent Liechtenstein LGT Bank AG, Herrengasse 12, FL-9490 Vaduz or on the internet at www.gam.com. LUXEMBOURG: The legal documents in English can be obtained free of charge, from the Paying Agent in Luxembourg J.P. Morgan Bank Luxembourg S.A., 6, route de Trèves, L-2633, Senningerberg or on the internet at www.gam.com. NORWAY: The English version of the prospectus and the Dutch version of the KID/KIID can be obtained free of charge on the internet at www.gam.com. NORWAY: The English version of the KID/KIID can be obtained, free of charge, on the internet at www.gam.com. SPAIN: The legal documents in English and the KID/KIID can be obtained free of charge from the representative in Spain, ATL 12 Capital Inversiones A.V., S.A., Montalbán 9, 28014 Madrid or on the internet at www.gam.com. SWEDEN: The English version of the prospectus and the Swedish version of the KID/KIID can be obtained free of charge from the Facilities Agent GAM Sterling Management Limited, 8 Finsbury Circus, London EC2M 7GB (authorised and regulated by the FCA) or on the internet at www.gam.com. Investments in the funds a material is restricted to professional investors (as defined in the Securities and Futures Ordinance (Cap 571)) only. JAPAN: In Japan, the funds mentioned herein are not registered for public sale or private placement (except for some of the funds, if applicable) pursuant to the Law on Investment Trusts and Investment Companies and shall not be disclosed publicly pursuant to the Financial Instruments and Exchange Law (the FIEL). Therefore, none of the Shares of the funds mentioned herein may be solicited in Japan or to residents in Japan. This material is intended for circulation to professional, institutional and/or qualified investors only. Any person in receipt of this material is not allowed to distribute it to residents in Japan nor communicate to residents in Japan about the funds mentioned herein. SINGAPORE: In Singapore, this material is limited to institutional investors (as defined in the Securities and Futures Act (Cap.289)) ('SFA') only and does not constitute to an offer to subscribe for shares in any of the funds mentioned herein. OR for restricted recognized schemes: In Singapore, shares of the fund may only be offered to institutional and accredited investors (as defined in the Securities and Futures Act (Cap.289)) ('SFA') and this material is limited to the investors in those categories. Within the UK, this material has been issued and approved by GAM London Ltd, 8 Finsbury Circus, London Ec2M 7GB, authorised and regulated by the Financial Conduct Authority. The Management Company may decide to terminate the marketing arrangements made for the fund(s) in accordance with Article 93a of Directive 2009/65/EC / Article 32a of Directive 2011/61/EU (as applicable). A summary of shareholder rights can be obtained, free of charge, on the internet: www.gam.com/en/policies-and-disclosures.