GAM Star Global Growth Ordinary EUR Hdg Acc

Marketing Material - Data as of 31.10.2024 NAV per share EUR 14.5440



Investment objective and overview

The investment objective of the Fund is to achieve long term capital growth. The Fund seeks to achieve this objective by investment primarily in open ended collective investment schemes which gain exposure to equities (e.g. shares), Fixed Income Securities (with no restriction on the minimum credit rating), property, commodities and currencies.

The Fund invests in a broadly diversified investment universe and seeks opportunities for returns wherever they exist

The objective is to identify the potential investments that, in the Investment manager's opinion, are attractive and could generate positive opportunities for investors

A highly qualified and experienced management team actively manages the Fund on the basis of a fundamental valuation approach.

Capital at Risk: All financial investments involve an element of risk. Therefore, the value of the investment and the income from it will vary and the initial investment amount cannot be guaranteed.

Credit Risk / Debt Securities: Bonds may be subject to significant fluctuations in value. Bonds are subject to credit risk and interest rate risk Currency Risk - Non Base Currency Share Class: Non-base currency share classes may or may not be hedged to the base currency of the Fund. Changes in exchange rates will have an impact on the value of shares in the Fund which are not denominated in the base currency. Where hedging strategies are employed, they may not be fully effective. **Equity:** Investments in equities (directly or indirectly via derivatives) may be subject to significant fluctuations in value

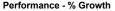
Liquidity Risk (Fund of Funds): Investments in other funds are subject to the liquidity of those underlying funds. If underlying funds suspend or defer payment of redemption proceeds, the Fund's ability to meet redemption requests may also be affected.

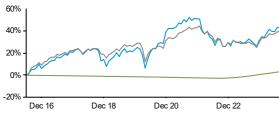
Operational Risk / Third Parties: Investments in other funds have direct and indirect dependence on other service providers. The Fund may suffer

List Not Exhaustive: This list of risk factors is not exhaustive. Please refer to the relevant Fund's prospectus

Fund performance

Performance in %		Cumulative							Aı	Annualised		
	YTD	1M	3M	6M	1Y	2Y	3Y	5Y	Since launch	3Y	5Y	Since launch
Fund	7.89	1.58	1.74	4.09	15.33	15.42	-3.97	19.96	45.44	-1.34	3.70	4.56
Benchmark	4.91	-0.35	0.47	2.77	12.22	11.36	-1.62	11.52	40.53	-0.54	2.20	4.13
Rolling performance												
Oct - Oct (%)			2019 - 20	20	2020	- 2021	2	021 - 2022	20	22 - 2023	20	023 - 2024
Fund			6.	29		17.52		-16.80		0.08		15.33
Benchmark			-1.	.37		14.93		-11.66		-0.76		12.22





Fund statistics*

Statistic	Fund	Benchmark
Annualised standard deviation (%)	8.63	6.73
Beta	1.18	n.a.
Correlation	0.92	n.a.
Sharpe ratio**	-0.41	-0.40
Tracking error (%)	3.56	n.a.
* Computed over 3 years		
**Risk free rate is Average EUR 1 Month Deposit Rate		

Risk profile



Investments

Fund facts

Fund management company: GAM Fund Management Limited

Investment management company: GAM International Management Limited, GAM Investment Management (Switzerland) AG

Fund managed by: Andrea Quapp, Fabio Di Grezia, Daniel Rossacher, Sandra Wolfensberger

Legal structure: PLC (IE) Domicile: Ireland

Benchmark: Lipper Global Mixed Asset Flex (GAM Hedged) in EUR

Benchmark 2: Average EUR 1 Month Deposit Rate

IA Sector: Volatility Managed Inception date of the fund: 12.10.2012

Inception date of the class: 07.06.2016 Total fund assets: EUR 122.58 m Base currency of the class: EUR Currency hedging: hedged against base currency

Min investment of the class: EUR 10,000 Dealing day: Daily

Subscriptions (Cut off): Daily (10:00 GMT) Redemptions (Cut off): Daily (10:00 GMT) Investment manager and sponsor fees: 1.05%
Please see the current fund prospectus for further details on fees and charges Ongoing charge: 1.64%, 30.06.2024 ISIN: IE00B777YC23

Bloomberg: GGRWOAE ID SEDOL: B777YC2 Valoren: 19726234

Data sources: RIMES, Bloomberg

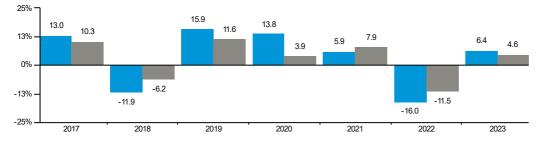
Contact details

GAM Fund Management Limited Dockline, Mayor Street, IFSC, Dublin, Ireland Freephone: 0800 919 927 (UK only)

Tel: +353 (0) 1 6093927 Fax: +353 (0) 1 6117941

For updates on this fund see www.gam.com. Access may be subject to certain restrictions.

Calendar year performance in %



Key to charts and tables:

Fund: GAM Star Global Growth Ordinary EUR Hdg Acc Benchmark: Lipper Global Mixed Asset Flex (GAM Hedged) in EUR Benchmark 2: Average EUR 1 Month Deposit Rate Return

Past performance is not an indicator of future performance and current or future trends. The performance values refer to the net asset value and are calculated without the commission and costs incurred on issue, redemption or swapping (e.g. transaction and custody costs of the investor). The fund does not include the security of capital which is characteristic of a deposit with a bank or building society. The indications are based on figures denominated in EUR. If this currency is different from the currency of the country in which the investor is resident, the return may increase or decrease as a result of currency fluctuations. Indices cannot be purchased directly

Before subscribing, please read the prospectus and the KID/KIID which are available at www.gam.com or from your distributor.

On the 01.06.2024 the fund managers changed from Charles Hepworth, James McDaid to Andrea Quapp, Fabio Di Grezia, Daniel Rossacher, Sandra Wolfensberger. Benchmark: Until 01.02.2018 IA Flexible Investment Share Average.

Statistics for the indices used in this report have been prepared using currency hedged index levels produced by GAM for valid comparison to our currency hedged fund product. Details of GAM's index currency hedging calculation process can be supplied upon request.



Model asset allocation breakdown

Asset Class	Region	Name	% of Fund
Equity Asia Pacific		Veritas Funds PLC - Veritas Asian Fund	1.99
	Cont'l Europe	AMUNDI PRIME EUROZONE UCITS ETF DR	3.51
		Comgest Growth PLC - Growth Europe Ex UK	3.44
		BlackRock Global Funds - Continental European Flexible Fund	2.97
	Emerging	Amundi MSCI Emerging Markets UCITS ETF	5.54
	Global	GAM Star Disruptive Growth Z GBP Acc	3.53
	Japan Equity	JPMorgan Fund ICVC - JPM Japan Fund	3.58
	North America	iShares Core S&P 500 UCITS ETF	18.42
		Natixis International Funds Lux I - Loomis Sayles U.S. Growth	7.10
		Amundi MSCI USA UCITS ETF	6.98
		iShares Edge MSCI USA Value Factor UCITS ETF	6.07
		SPDR S&P 400 U.S. Mid Cap UCITS ETF	1.21
		SPDR S&P 500 UCITS ETF	0.60
	United Kingdom	iShares plc - iShares Core FTSE 100 UCITS ETF	4.00
Fixed Income	Credit	GAM Star MBS Total Return W GBP Acc	2.05
		GAM Star MBS Total Return Institutional GBP Hdg Acc	2.03
		GAM Star Credit Opportunities (GBP) Z II GBP Acc	2.02
	Money Market	Lyxor Smart Overnight Return UCITS ETF	8.85
		iShares USD Treasury Bond 1-3yr UCITS ETF	2.02
		Amundi US Treasury Bond 7-10Y UCITS ETF	2.00
Alternative	Commodities	iShares Physical Gold ETC	4.00
Absolute Return	Macro	JPM Global Macro Opportunities Fund	3.55
Liquidity		Liquidity	4.56



Equity 68.92%



Fixed Income 18.97%



Alternative 4.00%



Absolute Return 3.55%



Liquidity 4.56%

Allocations and holdings are subject to change. Past performance is not an indicator of future performance and current or future trends.

Glossary

Ongoing charge: the ongoing charge is a measure of the annual expenses incurred by a fund and is expressed as a percentage. It allows an accurate comparison of the costs of funds from different companies to be made.

Risk rating: The summary risk indicator is a combination of a market risk measure and credit risk measure. The market risk measure is based on an annualized volatility measure, calculated over the last 5 years of history if available. Where 5 years' performance history is not available the data is supplemented by proxy fund, benchmark data or a simulated historical series as appropriate. This profile is determined using historical data, as such may not be a reliable indication for the future risk profile. The credit risk measure is assessing credit and concentration risk within the portfolio. The indicators are not guaranteed and may shift over time. The lowest category does not mean 'risk free'.

Important legal information

Source: GAM, unless otherwise stated. (Where applicable and, unless otherwise noted, performance is shown net of fees, on a NAV to NAV basis), GAM has not independently verified the information from other sources and GAM gives no assurance, expressed or implied, as to whether such information is accurate, true or complete. This document is not intended for distribution to or use by persons or entities with nationality of or with their residence, domicile or registered office in a State or Country in which such distribution, publication, making available or use is contrary to laws or other regulations. The responsibility for the further use of fund descriptions contained in this document lies solely with the intermediary. Nothing contained herein constitutes investment, legal, tax or other advice, nor is it to be solely relied on in making an investment or other decision. This document is as marketing material. The views expressed or the manager at the time and are subject to change. The price of shares may go down as well as up and the price will depend on fluctuations in financial markets outside GAM's control. As a result an investor may not get back the amount invested. Past performance is not indicative of future performance and reference to a security is not a recommendation to buy or sell that security. Allocations and holdings are subject to change. This document is a mere advertisement and not an invitation to invest in any GAM product or strategy. Investments should only be made after a thorough reading of the current prospectus, the collective investment agreement (contractual funds), the articles of association/investment regulations/company agreement (corporate funds), the Key Information Document/Key Investor Information Document (KID/KIID, BIB or similar) and the current fund prospectus. Shares or units issued on the basis of the current fund prospectus. Shares or solid in a state or solid in a stat



documents in English and the KID/KIID in German can be obtained free of charge, from the representative and paying agent Liechtenstein LGT Bank AG, Herrengasse 12, FL-9490 Vaduz or on the internet at www.gam.com. LUXEMBOURG: The legal documents in English can be obtained free of charge, from the Paying Agent in Luxembourg J.P. Morgan Bank Luxembourg S.A., 6, route de Trèves, L-2633, Senningerberg or on the internet at twww.gam.com. NDRWAY: The English version of the prospectus and the Dutch version of the KID/KIID can be obtained free of charge, on the internet at www.gam.com. NDRWAY: The English version of the prospectus and the Norwegian version of the KID/KIID can be obtained, free of charge, on the internet at www.gam.com. PORTUGAL: The English version of the prospectus and the Portuguese version of the KID/KIID in Spanish can be obtained free of charge from the representative in Spain, ATL 12 Capital Inversiones A.V., S.A., Montablan 9, 28014 Madrid or on the internet at www.gam.com. SWEDEN: The English version of the KID/KIID can be obtained free of charge from the Paying Agent MFEX Mutual Funds Exchange AB, Linnégatan 9-11, SE-114 47 Stockholm or on the internet at www.gam.com. SWEDEN: The English version of the KID/KIID can be obtained free of charge, from the Facilities Agent GAM Sterling Management Limited, 8 Finsbury Circus, London EC2M TGB (authorised and regulated by the FCA) or on the internet at www.gam.com. Investments in the funds are not protected by the Financial Services Compensation Scheme. ITALY: This document is destined exclusively for internal use by intermediaries appointed by GAM and/or institutional or qualified investors and shall not be passed on to third parties. Particularly, this document shall not be used as advertising material for public distribution or any other kind of public offering of the funds, their sub-funds or share categories. The Prospectus, the Key Information Document/Key Investor Information Document-KiD/KIID, the annual, the semi-annual reports as well as the s