GAM Star Fund p.l.c. GAM Sustainable Emerging Equity Ordinary GBP Acc

Marketing Material - Data as of 28.02.2025

NAV per share GBP 28.0322

Fund description

Investment objective and overview

The investment objective of the Fund is to achieve capital appreciation. The Fund seeks to achieve this objective through investing primarily in equities (e.g. shares) of companies listed on or dealt in Recognised Markets in Emerging Markets or which are listed on or dealt in Recognised Markets outside of the Emerging Markets but which generate the bulk of their earnings in Emerging Markets.

Opportunities

The Fund invests in a broadly diversified equity universe and seeks opportunities for returns wherever they exist. The Fund gives investors easy access to the emerging markets. Many of these countries may offer attractive potential returns in various asset

classes The objective is to identify the potential investments that, in the Investment manager's opinion, are attractive and could generate positive

opportunities for investors

A highly qualified and experienced management team actively manages the Fund on the basis of a fundamental valuation approach **Risk factors**

Capital at Risk: All financial investments involve an element of risk. Therefore, the value of the investment and the income from it will vary and the Counterparty / Derivatives Risk: If a counterparty to a financial derivative contract were to default, the value of the contract, the cost to replace it

and any cash or securities held by the counterparty to facilitate it, may be lost. Currency Risk: The value of investments in assets that are denominated in currencies other than the base currency will be affected by changes in

the relevant exchange rates which may cause a decline. Equity: Investments in equities (directly or indirectly via derivatives) may be subject to significant fluctuations in value.

Market Risk / Emerging Markets: Emerging markets will generally be subject to greater political, market, counterparty and operational risks. Single Country Risk: Investment in companies of a single country may be subject to greater political, social, economic and tax risks and may be more volatile than investments in more broadly diversified funds. Local tax law may change retrospectively and without notice. Special Country Risk / China: Changes in China's political, social or economic policies may significantly affect the value of the Fund's investments.

China's tax law is also applied under policies that may change without notice and with retrospective effect. List Not Exhaustive: This list of risk factors is not exhaustive. Please refer to the relevant Fund's prospectus

24.29

Fu	nd	performance	
----	----	-------------	--

Benchmark

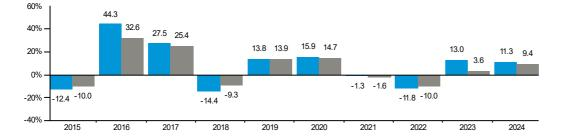
Performance in %					Cumula	ative				А	nnualised	
	YTD	1M	3M	6M	1Y	2Y	3Y	5Y	Since launch	3Y	5Y	Since launch
Fund	5.38	1.10	4.69	8.12	12.57	31.73	25.73	41.59	180.32	7.92	7.19	7.99
Benchmark	1.73	-0.84	3.10	4.77	10.58	15.07	8.04	24.98	118.27	2.61	4.55	5.99
Rolling performan	се											
Feb - Feb (%)			2020 - 20	21	2021	- 2022	2	022 - 2023	202	23 - 2024	2	024 - 2025
Fund			23	.90		-9.12		-4.55		17.02		12.57

-6.94

Perfo	ormance - % Growth
^{200%} ٦	
150% -	my m
100% -	man have a second
50% -	and and we we
_{0%}	Nor man bol



Calendar year performance in %



Key to charts and tables:

Fund: GAM Sustainable Emerging Equity Ordinary GBP Acc Benchmark: MSCI EM (Emerging Markets) in GBP Net Total Return Benchmark 2: Average GBP 1 Month Deposit Rate Return

Past performance is not an indicator of future performance and current or future trends. The performance values refer to the net asset value and are calculated without the commission and costs incurred on issue, redemption or swapping (e.g. transaction and custody costs of the investor). The fund does not include the security of capital which is characteristic of a deposit with a bank or building society. The indications are based on figures denominated in GBP. If this currency is different from the currency of the country in which the investor is resident, the return may increase or decrease as a result of currency fluctuations. Indices cannot be purchased directly.

-6.11

Annualised standard deviation (%)

**Risk free rate is Average GBP 1 Month

Fund statistics Statistic

Beta

Correlation

Sharpe ratio**

Deposit Rate

Tracking error (%)

* Computed over 3 years

4.06

10.58

13.34

n.a.

n.a.

-0.11

n.a.

Fund Benchmark

15 27

0.92

0.80

0.24

9.07

Before subscribing, please read the prospectus and the KID/KIID which are available at www.gam.com or from your distributor.

Investments

Risk profile Lower risk



Fund facts

Fund management company: Bridge Fund Management Limited Investment management company: GAM Investment Management (Switzerland) AG, GAM Hong Kong Limited, GAM International Management I imited Fund managed by: GAM Emerging Markets Equities Team Legal structure: PLC (IE) Domicile: Ireland Benchmark: MSCI EM (Emerging Markets) in GBP Net Total Return Benchmark 2: Average GBP 1 Month Deposit Rate Return IA Sector: Global Emerging Markets Inception date of the fund: 25.07.2011 Inception date of the class: 03.10.2011 Total fund assets: GBP 38 19 m Base currency of the class: GBP Currency hedging: not hedged against base currency Min investment of the class: GBP 6,000 Dealing day: Daily Subscriptions (Cut off): Daily (Notice 1 BD 12:00 GMT) Redemptions (Cut off): Daily (Notice 1 BD 12:00 GMT) Investment manager and sponsor fees: 1.60% Please see the current fund prospectus for further details on fees and charges. Ongoing charge: 1.94%, 31.12.2024 ISIN: IE00B5NTY067 Bloomberg: GSNSEMG ID SEDOL: B5NTY06 Valoren: 12309314 WKN: A1JLYG Data sources: RIMES, Bloomberg

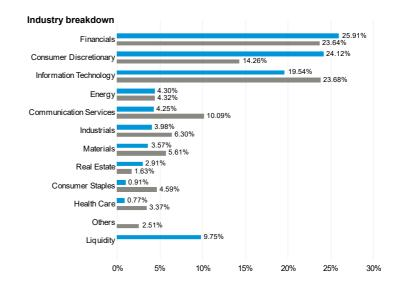
Contact details

Bridge Fund Management Limited Percy Exchange, 8/34 Percy Place, Dublin 4, D04 P5K3, Ireland Tel: +353 (0)1 6093927 Dealing +353 (0)1 6093974 Freephone: 0800 919 927 (UK only)

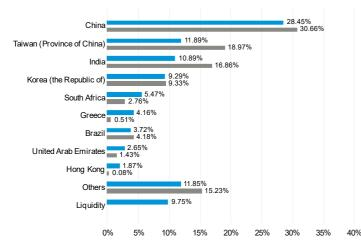
For updates on this fund see www.gam.com. Access may be subject to certain restrictions

Asset allocation

Top 10 holdings	
Name	% of Fund
Taiwan Semiconductor Manufacturing Co Ltd	9.05
Alibaba Group Holding Ltd	5.18
Reliance Industries Ltd	4.09
Naspers Ltd	4.07
Meituan	3.57
BYD Co Ltd	3.31
Samsung Electronics Co Ltd (PFD)	2.93
JD.com Inc	2.58
Kingdee International Software Group Co Ltd	2.27
KB Financial Group Inc	2.13
Total	39.18



Geographic breakdown



Key to charts and tables:

Fund: GAM Sustainable Emerging Equity Ordinary GBP Acc Benchmark: MSCI EM (Emerging Markets) in GBP Net Total Return

Allocations and holdings are subject to change. Geographic breakdown is classified using country of risk. Past performance is not an indicator of future performance and current or future trends.

Glossary

Ongoing charge: the ongoing charge is a measure of the annual expenses incurred by a fund and is expressed as a percentage. It allows an accurate comparison of the costs of funds from different companies to be made.

companies to be indue. **Risk rating:** The summary risk indicator is a combination of a market risk measure and credit risk measure. The market risk measure is based on an annualized volatility measure , calculated over the last 5 years of history if available. Where 5 years' performance history is not available the data is supplemented by proxy fund, benchmark data or a simulated historical series as appropriate. This profile is determined using historical data, as such may not be a reliable indication for the future risk profile. The credit risk measure is assessing credit and concentration risk within the portfolio. The indicators are not guaranteed and may shift over time. The lowest category does not mean 'risk free'.

Important legal information

Sources: GAM, unless otherwise stated, (Where applicable and, unless otherwise noted, performance is shown net of fees, on a NAV to NAV basis) GAM has not independently verified the information for other sources and GAM gives no assurance, expressed or implied, as to whether such information is accurate, true or complete. This document is not intended for distribution to or use by persons or entifies with nationality of or with their residence, domicile or registered office in a State or Country in which such distribution, publication, making available or use is contrary to laws or other regulations. The responsibility for the further uses of fund descriptions contained in this document lies solely with the intermediary. Nothing contained herein constitutes investment, legal, tax or other advice, nor is it to be solely relied on in making as well as up and the price will depend on fundicing so ascurity is not a recommendation to buy or sell that security. Allocations and holdings are subject to change. The price of shares may go down as well as up enformance is an org GAM product or strategy. Investment should only be made after a thorough reading of the current prospectus, the collective investment lagend ending. The fundicide context the analytic content prospectus, the collective investment lagend ending of the current prospectus, the collective investment lagend ending of the current prospectus, bases or the sub-funds may not be registered for sale in all jurisdicions. Therefore, no active marketing must be carried out for them. Subscriptions will only be received and shares or units lists and on the sub-funds may not be registered for sale in all jurisdicions. Therefore, no active marketing must be carried out for them. Subscriptions will only be received and shares or units lists and on the sub-funds are sub-funds and sub-fundicing, each and and sequencial the sub-funds in a sub-fundicing and the current unal prospective. Starts of the fund haves and sub-fundicing and the current fund prospectus. Shares o

GAM Investments

English version of the prospectus and the Swedish version of the KID/KIID can be obtained free of charge from the Paying Agent MFEX Mutual Funds Exchange AB, Linnégatan 9-11, SE-114 47 Stockholm or on the internet at www.gam.com. UK: As far as UCITS domiciled in Ireland described herein are recognised schemes under section 264 of the Financial Services and Markets Act 2000: Copies of the legal documents can be obtained in English, free of charge, from the Facilities Agent GAM Sterling Management Limited, 8 Finsbury Circus, London EC2M 7GB (authorised and regulated by the FCA) or on the internet at www.gam.com. Investments in the funds are not protected by the Financial Services Compensation Scheme. ITALY: This document is destined exclusively for internal use by intermediaries appointed by GAM and/or institutional or qualified investors and shall not be passed on to third parties. Particularly, this document shall not be used as advertising material for public distribution or any other kind of public offering of the funds, their sub-funds or share categories. The Prospectus, the Key Information Document/Key Investor Information Document - KID/KIID, the annual, the semi-annual reports as well as the subscription form and the Italian distribution partners'list of each subfund are not included in the above mentioned restriction. The English version of the prospectus and the Italian version of the KID/KIID can be obtained for public sale or private placement (except for some of the funds, if applicable) pursuant to the Exam of the applicable laws in the relevant jurisdiction. HONG KONG: In Hong Kong, this material is intended for circulation to professional, institutional and/or qualified investors only. Any person in receipt of this material is not allowed to distribute in accordance with the applicable laws in the relevant gursuant to the Financial Instruments and Exchange Law (the FIEL). Therefore, none of the Shares of the funds mentioned herein may be solicited in Japan nor communicate to residents in Japan. T