GAM Sustainable Emerging Equity Ordinary USD Acc

Marketing Material - Data as of 28.02.2025 NAV per share USD 19.9442

Fund description

Investment objective and overview

The investment objective of the Fund is to achieve capital appreciation. The Fund seeks to achieve this objective through investing primarily in equities (e.g. shares) of companies listed on or dealt in Recognised Markets in Emerging Markets or which are listed on or dealt in Recognised Markets outside of the Emerging Markets but which generate the bulk of their earnings in Emerging Markets.

The Fund invests in a broadly diversified equity universe and seeks opportunities for returns wherever they exist.

The Fund gives investors easy access to the emerging markets. Many of these countries may offer attractive potential returns in various asset

The objective is to identify the potential investments that, in the Investment manager's opinion, are attractive and could generate positive

A highly qualified and experienced management team actively manages the Fund on the basis of a fundamental valuation approach

Capital at Risk: All financial investments involve an element of risk. Therefore, the value of the investment and the income from it will vary and the initial investment amount cannot be guaranteed.

Counterparty / Derivatives Risk: If a counterparty to a financial derivative contract were to default, the value of the contract, the cost to replace it

and any cash or securities held by the counterparty to facilitate it, may be lost.

Currency Risk: The value of investments in assets that are denominated in currencies other than the base currency will be affected by changes in the relevant exchange rates which may cause a decline. **Equity:** Investments in equities (directly or indirectly via derivatives) may be subject to significant fluctuations in value.

Market Risk / Emerging Markets: Emerging markets will generally be subject to greater political, market, counterparty and operational risks.

Single Country Risk: Investment in companies of a single country may be subject to greater political, social, economic and tax risks and may be more volatile than investments in more broadly diversified funds. Local tax law may change retrospectively and without notice.

Special Country Risk / China: Changes in China's political, social or economic policies may significantly affect the value of the Fund's investments.

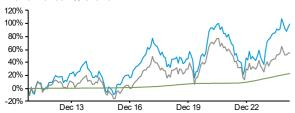
China's tax law is also applied under policies that may change without notice and with retrospective effect.

List Not Exhaustive: This list of risk factors is not exhaustive. Please refer to the relevant Fund's prospectus

Fund performance

Performance in %		Cumulative							Annualised			
	YTD	1M	3M	6M	1Y	2Y	3Y	5Y	Since launch	3Y	5Y	Since launch
Fund	5.95	2.45	3.71	3.59	12.05	37.02	18.07	39.65	99.44	5.69	6.90	5.26
Benchmark	2.28	0.48	2.14	0.37	10.07	19.68	1.39	23.20	55.05	0.46	4.26	3.31
Rolling performan	ce											
Feb - Feb (%)			2020 - 20	21	2021	- 2022	2	022 - 2023	202	23 - 2024	20	024 - 2025
Fund			35.	.61		-12.78		-13.83		22.29		12.05
Benchmark			36.	.05		-10.69		-15.28		8.73		10.07

Performance - % Growth

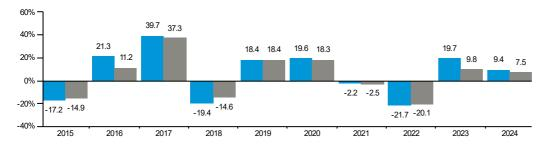


Fund statistics

Deposit Rate

Statistic	Fund	Benchmark
Annualised standard deviation (%)	20.86	17.51
Beta	1.07	n.a.
Correlation	0.90	n.a.
Sharpe ratio**	0.06	-0.22
Tracking error (%)	9.06	n.a.
* Computed over 3 years		
**Risk free rate is Average USD 1 Month		

Calendar year performance in %



Risk profile



Fund facts

Fund management company: Bridge Fund

Management Limited

Investment management company: GAM Investment Management (Switzerland) AG, GAM Hong Kong Limited, GAM International Management

Fund managed by: GAM Emerging Markets

Equities Team
Legal structure: PLC (IE)

Domicile: Ireland Benchmark: MSCI EM (Emerging Markets) in USD

Net Total Return

Benchmark 2: Average USD 1 Month Deposit Rate

IA Sector: Global Emerging Markets Inception date of the fund: 25.07.2011 Inception date of the class: 16.09.2011

Total fund assets: USD 48 08 m Base currency of the class: USD Currency hedging: not hedged against base

currency

Min investment of the class: USD 10,000 Dealing day: Daily

Subscriptions (Cut off): Daily (Notice 1 BD 12:00

Redemptions (Cut off): Daily (Notice 1 BD 12:00

Investment manager and sponsor fees: 1.60% Please see the current fund prospectus for further details on fees and charges.

Ongoing charge: 1.99%, 31.12.2024 ISIN: IE00B5B44815 Bloomberg: GSNSEMA ID SEDOL: B5B4481 Valoren: 12309312 WKN: A1JKU5

Data sources: RIMES, Bloomberg

Contact details

Bridge Fund Management Limited Percy Exchange,

Freephone: 0800 919 927 (UK only)

may be subject to certain restrictions

8/34 Percy Place, Dublin 4, D04 P5K3, Ireland

Tel: +353 (0)1 6093927 Dealing +353 (0)1 6093974

For updates on this fund see www.gam.com. Access

Key to charts and tables:

Fund: GAM Sustainable Emerging Equity Ordinary USD Acc Benchmark: MSCI EM (Emerging Markets) in USD Net Total Return Benchmark 2: Average USD 1 Month Deposit Rate Return

Past performance is not an indicator of future performance and current or future trends. The performance values refer to the net asset value and are calculated without the commission and costs incurred on issue, redemption or swapping (e.g. transaction and custody costs of the investor). The fund does not include the security of capital which is characteristic of a deposit with a bank or building society. The indications are based on figures denominated in USD. If this currency is different from the currency of the country in which the investor is resident, the return may increase or decrease as a result of currency fluctuations. Indices cannot be purchased directly.

Before subscribing, please read the prospectus and the KID/KIID which are available at www.gam.com or from your distributor.

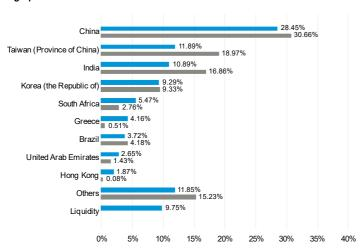


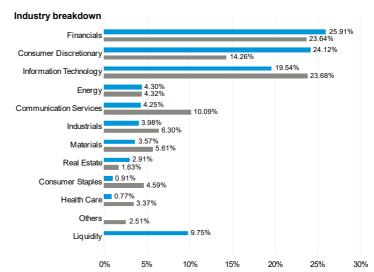
Asset allocation

Top 10 holdings

Name	% of Fund
Taiwan Semiconductor Manufacturing Co Ltd	9.05
Alibaba Group Holding Ltd	5.18
Reliance Industries Ltd	4.09
Naspers Ltd	4.07
Meituan	3.57
BYD Co Ltd	3.31
Samsung Electronics Co Ltd (PFD)	2.93
JD.com Inc	2.58
Kingdee International Software Group Co Ltd	2.27
KB Financial Group Inc	2.13
Total	39.18

Geographic breakdown





Key to charts and tables:

Fund: GAM Sustainable Emerging Equity Ordinary USD Acc Benchmark: MSCI EM (Emerging Markets) in USD Net Total Return

Allocations and holdings are subject to change. Geographic breakdown is classified using country of risk. Past performance is not an indicator of future performance and current or future frends

Glossary

Ongoing charge: the ongoing charge is a measure of the annual expenses incurred by a fund and is expressed as a percentage. It allows an accurate comparison of the costs of funds from different companies to be made.

companies to be made.

Risk rating: The summary risk indicator is a combination of a market risk measure and credit risk measure. The market risk measure is based on an annualized volatility measure, calculated over the last 5 years of history if available. Where 5 years' performance history is not available the data is supplemented by proxy fund, benchmark data or a simulated historical series as appropriate. This profile is determined using historical data, as such may not be a reliable indication for the future risk profile. The credit risk measure is assessing credit and concentration risk within the portfolio. The indicators are not guaranteed and may shift over time. The lowest category does not mean 'risk free'.

Important legal information

Source: GAM, unless otherwise stated. (Where applicable and, unless otherwise noted, performance is shown net of fees, on a NAV to NAV basis). GAM has not independently verified the information from other sources and GAM gives no assurance, expressed or implied, as to whether such information is accurate, true or competer. This document is not intended for distribution to or use by persons or entities with nationality of or with their residence, dornical or registered office in a State or Country in which such distribution, publication, making available or use is contrary to laws or other registrate of flow as or other registrate of flow as or other registrate. The possibility for the further use of fund descriptions contained in this document lies solely with the intermediary. Nothing contained herein constitutes investment, legal, tax or other advice, nor is it to be solely relied on in making an investment or other decision. This document qualifies as an asketing material. The views expressed herein an entreed constitution of the price of shares may od own as well as up and the price will depend on fluctuations in financial anarkets outside GAM's control. As a result an investor may not get back the amount invested. Past performance is not indicative of future performance and reference to a security is not a recommendation to buy or sell that security. Allocations and holdings are subject to change. This document is a mere advice of future performance and reference to a security and the control of the price of shares or the security. Allocations and holdings are subject to change. This document is a mere advice of future performance and the price of shares and asserting and semi-annual reports (the legal documents), as well as a share and asserting and semi-annual reports (the legal documents), as well as a share and asserting and semi-annual reports (the legal documents), as well as a fire or soulling an intendence of the price of shares or units issued on the basis of the current fund prospectus. Shares of



English version of the prospectus and the Swedish version of the KID/KIID can be obtained free of charge from the Paying Agent MFEX Mutual Funds Exchange AB, Linnégatan 9-11, SE-114 47 Stockholm or on the internet at www.gam.com. UK: As far as UCITS domiciled in Ireland described herein are recognised schemes under section 264 of the Financial Services and Markets Act 2000: Copies of the legal documents can be obtained in English, free of charge, from the Facilities Agent GAM Sterling Management Limited, 8 Finsbury Circus, London EC2M 7GB (authorised and regulated by the FCA) or on the internet at www.gam.com. Investments in the funds are not protected by the Financial Services Compensation Scheme. ITALY: This document is destined exclusively for internal use by intermediaries appointed by GAM and/or institutional or qualified investors and shall not be passed on to third parties. Particularly, this document shall not be used as advertising material for public distribution or any other kind of public offering of the funds, their sub-funds or share categories. The Prospectus, the Key Information Document/Key Investor Information Document - KID/KIID, the annual, the semi-annual reports as well as the subscription form and the Italian distribution partners'list of each subfund are not included in the above mentioned restriction. The English version of the prospectus and the Italian version of the KID/KIID can be obtained, free of charge, on the internet at www.gam.com. ASIA PACIFIC: In other countries in Asia Pacific, this material should only be distributed in accordance with the applicable laws in the relevant jurisdiction. HONG KONG: In Hong Kong, this material is restricted to professional investors (as defined in the Securities and Futures Ordinance (Cap 571)) only. JAPAN: In Japan, the funds mentioned herein are not registered for public sale or private placement (except for some of the funds, if applicable) pursuant to the Law on Investment Trusts and Investment Companies and shall not be disclosed publical