Marketing Material - Data as of 31.08.2024

NAV per share USD 46.0390

Fund description

Investment objective and overview

The investment objective of the Fund is to achieve capital appreciation. The Fund seeks to achieve this objective through investing primarily in equity and equity related securities (such as warrants and rights issues) of companies listed on or dealt in Recognised Markets worldwide, and up to 10% of its net assets in unlisted equities, in each case which demonstrate long term growth opportunities within sectors whose business models are driven by new technologies.

Opportunities

The Fund invests in a broadly diversified equity universe and seeks opportunities for returns wherever they exist.

The objective is to identify the potential investments that, in the Investment manager's opinion, are attractive and could generate positive opportunities for investors

A highly qualified and experienced management team actively manages the Fund on the basis of a fundamental valuation approach

Risk factors

Capital at Risk: All financial investments involve an element of risk. Therefore, the value of the investment and the income from it will vary and the initial investment amount cannot be guaranteed

Concentration Risk: Concentration in a limited number of securities and industry sectors may result in more volatility than investing in broadly diversified funds

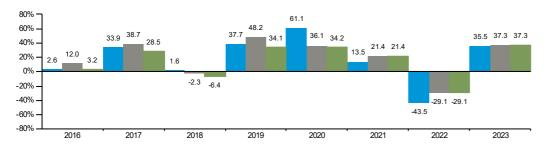
Counterparty / Derivatives Risk: If a counterparty to a financial derivative contract were to default, the value of the contract, the cost to replace it and any cash or securities held by the counterparty to facilitate it, may be lost.

Currency Risk - Non Base Currency Share Class: Non-base currency share classes may or may not be hedged to the base currency of the Fund. Changes in exchange rates will have an impact on the value of shares in the Fund which are not denominated in the base currency. Where hedging strategies are employed, they may not be fully effective. Equity: Investments in equities (directly or indirectly via derivatives) may be subject to significant fluctuations in value

Special Country Risk / China: Changes in China's political, social or economic policies may significantly affect the value of the Fund's investments. China's tax law is also applied under policies that may change without notice and with retrospective effect. List Not Exhaustive: This list of risk factors is not exhaustive. Please refer to the relevant Fund's prospectus.

Fund perform												
Performance in % Cumulative					ative	Annualised					I	
	YTD	1M	3M	6M	1Y	2Y	3Y	5Y	Since launch	3Y	5Y	Since launch
Fund	10.24	2.35	4.03	2.59	25.51	29.38	-15.21	71.46	360.39	-5.35	11.37	11.89
Benchmark	19.12	2.48	6.40	10.04	27.45	54.05	19.04	122.32	622.31	5.98	17.31	15.67
Benchmark 2	19.12	2.48	6.40	10.04	27.45	54.05	19.04	108.59	375.68	5.98	17.31	12.16
Rolling perform	ance											
Aug - Aug (%)		2019 - 2020		2020	- 2021 2021 - 2022		2021 - 2022		2022 - 2023	2023 - 2024		
Fund		44.49			39.95	-34.46			3.08		25.51	
Benchmark		45.46			28.40	-22.73			20.87		27.45	
Benchmark 2			36	6.47		28.40	-22.73			20.87		27.45
Performance - %	% Growth						Fund s	statistics*				
ר ^{800%}							Statistic			Fund Benchmark Benchmark 2		
600% -					M	~~~~	deviatio	sed standard n (%)		23.30	20.90	20.90
400% -				N	m 1	A AM	Beta			1.02	n.a.	n.a
200% -			~ <i>N</i>	سر کرکر	min	\sim	Correlat	tion		0.92	n.a.	n.a
20070 -							Sharpe	ratio**		-0.39	0.11	0.11
0%							Tracking	g error (%)		9.26	n.a.	n.a
200%	Dec 13	Dec 16	D	ec 19	Dec	22	* Compu **Risk fr	uted over 3 y ree rate is Av	ears erage US	D 1 Month De	oosit Rate	

Calendar year performance in %



Key to charts and tables:

Fund: GAM Star Disruptive Growth Ordinary USD Acc Benchmark: MSCI World Growth in USD Gross Total Return Benchmark 2: MSCI World Growth in USD Gross Total Return

Benchmark 3: Average USD 1 Month Deposit Rate Return

Past performance is not an indicator of future performance and current or future trends. The performance values refer to the net asset value and are calculated without the commission and costs incurred on issue, redemption or swapping (e.g. transaction and custody costs of the investor). The fund does not include the security of capital which is characteristic of a deposit with a bank or building society. The indications are based on figures denominated in USD. If this currency is different from the currency of the country in which the investor is resident, the return may increase or decrease as a result of currency fluctuations. Indices cannot be purchased directly.

Before subscribing, please read the prospectus and the KID/KIID which are available at www.gam.com or from your distributor.

Benchmark: Until 20.01.2020 MSCI World Information Technology Index.

On the 04.04.2024 the fund manager changed from Mark Hawtin to Paul Markham.

Investments

Risk profile



Fund facts

Fund management company: GAM Fund Management Limited Investment management company: GAM International Management Limited Fund managed by: Paul Markham Legal structure: PLC (IE) Domicile: Ireland Benchmark: MSCI World Growth in USD Gross Total Return Benchmark 2: MSCI World Growth in USD Gross Total Return Benchmark 3: Average USD 1 Month Deposit Rate Return IA Sector: Global Inception date of the fund: 01.02.2011 Inception date of the class: 01.02.2011 Total fund assets: USD 151.11 m Base currency of the class: USD Currency hedging: not hedged against base currency Min investment of the class: USD 10,000 Dealing day: Daily Subscriptions (Cut off): Daily (12:00 GMT) Redemptions (Cut off): Daily (12:00 GMT) Investment manager and sponsor fees: 1.50% Please see the current fund prospectus for further details on fees and charges. Ongoing charge: 1.73%, 31.12.2023 Performance fee calculation methodology: 10% of any Share Class Return above the MSCI World Growth Index, subject to a High Water Mark. Performance fee: 0.00%, 31.12.2023 ISIN: IE00B5THWW23 Bloomberg: GSTECUA ID SEDOL: B5THWW2 Valoren: 12300715 WKN: A1H7SV Data sources: RIMES, Bloomberg

Contact details

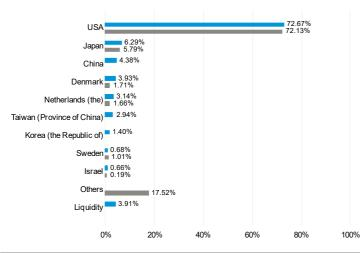
GAM Fund Management Limited Dockline, Mayor Street, IFSC, Dublin, Ireland Freephone: 0800 919 927 (UK only) Tel: +353 (0) 1 6093927 Fax: +353 (0) 1 6117941

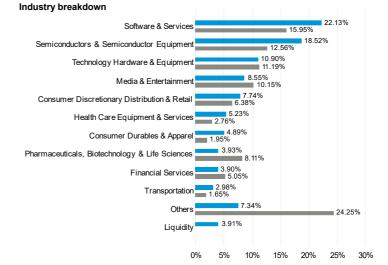
For updates on this fund see www.gam.com. Access may be subject to certain restrictions.

Asset allocation

Top 10 holdings	
Name	% of Fund
Microsoft Corp	9.17
Apple Inc	8.64
Amazon.com Inc	7.02
NVIDIA Corp	6.57
Alphabet Inc	5.22
Novo Nordisk A/S	3.93
Intuitive Surgical Inc	3.90
Netflix Inc	3.33
SharkNinja Inc	3.19
Taiwan Semiconductor Manufacturing Co Ltd (ADR)	2.94
Total	53.91

Geographic breakdown





Key to charts and tables:

Fund: GAM Star Disruptive Growth Ordinary USD Acc Benchmark: MSCI World Growth in USD Gross Total Return

Allocations and holdings are subject to change. Geographic breakdown is classified using the MSCI country. Past performance is not an indicator of future performance and current or future trends.

Glossary

High water mark: the high water mark principle establishes a cap on or allows for a potential rise in performance fees. According to this principle, the investment fund manager only receives the relevant remuneration when the fund exceeds the highest level of return that it has ever achieved. Ongoing charge: the ongoing charge is a measure of the annual expenses incurred by a fund and is expressed as a percentage. It allows an accurate comparison of the costs of funds from different

Ongoing charge: the ongoing charge is a measure of the annual expenses incurred by a fund and is expressed as a percentage. It allows an accurate comparison of the costs of funds from different companies to be made.

Risk rating: The summary risk indicator is a combination of a market risk measure and credit risk measure. The market risk measure is based on an annualized volatility measure, calculated over the last 5 years of history if available. Where 5 years' performance history is not available the data is supplemented by proxy fund, benchmark data or a simulated historical series as appropriate. This profile is determined using historical data, as such may not be a reliable indication for the future risk profile. The credit risk measure is assessing credit and concentration risk within the portfolio. The indicators are not guaranteed and may shift over time. The lowest category does not mean 'risk free'.

Important legal information

Sources GAM, unless otherwise stated, (Where applicable and, unless otherwise noted, performance is shown net of fees, on a NAV to NAV basis) GAM has not independently verified the information from other be sources and GAM gives on assurance, expressed or implied, as to which sex outh information is accurate, true or complete. This document is not intended of distribution to rule by persons or entities with antionality of or with their residence, domicile or registered office in a State or Country in which such distribution, publication, making available or use is contrary to taw or other regulations. The responsibility for the further use of the manager at the time and are subject to change. The price of shares may go down as well as up and the price will depend on fluctuations in financial markets outside GAM's control. As a result an investion and holdings are subject to change. The price of shares may go down as well as up and the price will depend on fluctuations in financial markets outside GAM's control. As a result an investor may not get back the anount invested. Past performance is not indicative of future performance to a socium/s like or commendation to buy or sell that security. Allocations and holdings are subject to change. This document is a mere advertisement and not invitation to invest in any GAM product or strategy. Investine future performance is not indicately of hums, hit entities of association/mexternet to prospectus. The elgal documents can be obtained in eact the earlier security and the current fund prospectus. Shares of the fund have not been registered under the US Newston States or US persons unless an exemption from other securities Act and the fund invite. Working for a distributed in the United States or to US persons unless an exemption from other diverse diverse and the State or the US heaves and the Company Act i available. In addition, certain GAM products are closed to all US investors. This material/presentation methers and antipated of the self advertes or the State of C

GAM Investments

2000: Copies of the legal documents can be obtained in English, free of charge, from the Facilities Agent GAM Sterling Management Limited, 8 Finsbury Circus, London EC2M 7GB (authorised and regulated by the FCA) or on the internet at www.gam.com. Investments in the funds are not protected by the Financial Services Compensation Scheme. ITALY: This document is destined exclusively for internal use by intermediaries appointed by GAM and/or institutional or qualified investors and shall not be passed on to thift parties. Particularly, this document shall not be used as advertising material for public distribution or any other kind of public offering of the funds, their sub-funds or share categories. The Prospectus, the Key Information Document/Key Investor Information Document - KID/KIID, the annual, the semi-annual reports as well as the subscription form and the Italian distribution partners? list of each subfund are not included in the above mentioned restriction. The English version of the KDI/KIID can be obtained, free of charge, on the internet at www.gam.com. ASIA PACIFIC: In other countries in Asia Pacific, this material should only be distributed in accordance with the applicable laws in the relevant jurisdiction. HONG KONC: In Hong Kong, this material is restricted to professional investors (as defined in the Securities and Futures As IC (ap.2871)) only. JAPAN: In Japan, the funds mentioned for circulation to professional, institutional and/or qualified investors and the funds; mentioned herein may be solicited in Japan or to residents in Japan. This material is intended for circulation to professional, institutional and/or qualified investors in lorespit of this material is indiced to institutional and accrediate to investors (as defined in the Securities and Futures ACI (Cap.289)) ('SFA') only and does not constitute to an offer to subscribe for shares in Argap. This material is initied to the investors in those categories. ISRAEL: No action has been or will be taken in streel that woulide permit invest