# GAM Star Disruptive Growth Ordinary GBP Acc

Marketing Material - Data as of 31.10.2024 NAV per share GBP 57.6458



#### Investment objective and overview

The investment objective of the Fund is to achieve capital appreciation. The Fund seeks to achieve this objective through investing primarily in equity and equity related securities (such as warrants and rights issues) of companies listed on or dealt in Recognised Markets worldwide, and up to 10% of its net assets in unlisted equities, in each case which demonstrate long term growth opportunities within sectors whose business models are driven

### Opportunities

The Fund invests in a broadly diversified equity universe and seeks opportunities for returns wherever they exist.

The objective is to identify the potential investments that, in the Investment manager's opinion, are attractive and could generate positive

A highly qualified and experienced management team actively manages the Fund on the basis of a fundamental valuation approach

Capital at Risk: All financial investments involve an element of risk. Therefore, the value of the investment and the income from it will vary and the initial investment amount cannot be guaranteed

Concentration Risk: Concentration in a limited number of securities and industry sectors may result in more volatility than investing in broadly

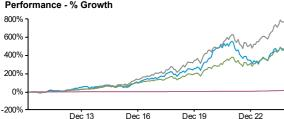
Counterparty / Derivatives Risk: If a counterparty to a financial derivative contract were to default, the value of the contract, the cost to replace it and any cash or securities held by the counterparty to facilitate it, may be lost.

Currency Risk - Non Base Currency Share Class: Non-base currency share classes may or may not be hedged to the base currency of the Fund. Changes in exchange rates will have an impact on the value of shares in the Fund which are not denominated in the base currency. Where hedging strategies are employed, they may not be fully effective. **Equity:** Investments in equities (directly or indirectly via derivatives) may be subject to significant fluctuations in value

Special Country Risk / China: Changes in China's political, social or economic policies may significantly affect the value of the Fund's investments. China's tax law is also applied under policies that may change without notice and with retrospective effect.

List Not Exhaustive: This list of risk factors is not exhaustive. Please refer to the relevant Fund's prospectus.

runa penonii	ance											
Performance in	%				Cumula	ative				Α	nnualised	
	YTD	1M	3M	6M	1Y	2Y	3Y	5Y	Since launch	3Y	5Y	Since launch
Fund	9.82	3.01	2.73	4.84	29.62	27.78	-10.40	67.83	476.46	-3.59	10.90	13.64
Benchmark	18.28	2.45	2.52	9.72	30.83	46.94	25.60	112.22	793.10	7.87	16.22	17.33
Benchmark 2	18.28	2.45	2.52	9.72	30.83	46.94	25.60	103.11	488.53	7.87	16.22	13.81
Rolling perform	ance											
Oct - Oct (%)			2019 - 20	20	2020	- 2021	2	2021 - 2022	20	22 - 2023	2	023 - 2024
Fund			41.	.81		32.09		-29.88		-1.42		29.62
Benchmark			28.	.51		31.49		-14.52		12.31		30.83
Benchmark 2			22.	.99		31.49		-14.52		12.31		30.83
Performance - %	6 Growth						Fund s	statistics*				
800% ]						~	Statistic	С		Fund Bend	hmark Be	nchmark 2



Statistic	i unu be	ilcilliaik Dei	Cillian Z
Annualised standard deviation (%)	18.74	15.59	15.59
Beta	1.04	n.a.	n.a.
Correlation	0.87	n.a.	n.a.
Sharpe ratio**	-0.38	0.26	0.26
Tracking error (%)	9.22	n.a.	n.a.
* Computed over 3 years **Risk free rate is Average GI	BP 1 Month D	eposit Rate	

## Risk profile

Lower risk	Higher risk
Typically lower rewards	Typically higher rewards
1 2 3 4	5 6 7

Investments

#### **Fund facts**

Fund management company: GAM Fund Management Limited

Investment management company: GAM International Management Limited
Fund managed by: Paul Markham Legal structure: PLC (IE)

Domicile: Ireland

Benchmark: MSCI World Growth in GBP Gross Total Return

Benchmark 2: MSCI World Growth in GBP Gross

Total Return **Benchmark 3:** Average GBP 1 Month Deposit Rate Return

IA Sector: Global

Inception date of the fund: 01.02.2011 Inception date of the class: 21.02.2011 Total fund assets: GBP 105.93 m Base currency of the class: GBP Currency hedging: not hedged against base

currency
Min investment of the class: GBP 6,000

Dealing day: Daily Subscriptions (Cut off): Daily (12:00 GMT) Redemptions (Cut off): Daily (12:00 GMT) Investment manager and sponsor fees: 1.50% Please see the current fund prospectus for further details on fees and charges.

Ongoing charge: 1.79%, 30.06.2024
Performance fee calculation methodology: 10%
of any Share Class Return above the MSCI World Growth Index, subject to a High Water Mark. Performance fee: 0.00%, 30.06.2024

ISIN: IE00B50J9265 Bloomberg: GSTECBA ID SEDOL: B50J926 Valoren: 12300717

Data sources: RIMES, Bloomberg

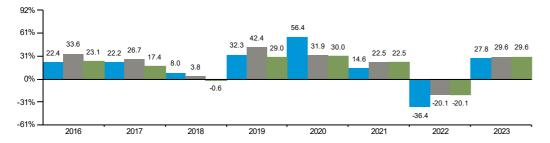
### **Contact details**

**GAM Fund Management Limited** Dockline, Mayor Street,

IFSC, Dublin, Ireland Freephone: 0800 919 927 (UK only) Tel: +353 (0) 1 6093927 Fax: +353 (0) 1 6117941

For updates on this fund see www.gam.com. Access may be subject to certain restrictions.

### Calendar year performance in %



#### Key to charts and tables:

Fund: GAM Star Disruptive Growth Ordinary GBP Acc Benchmark: MSCI World Growth in GBP Gross Total Return Benchmark 2: MSCI World Growth in GBP Gross Total Return Benchmark 3: Average GBP 1 Month Deposit Rate Return

Past performance is not an indicator of future performance and current or future trends. The performance values refer to the net asset value and are calculated without the commission and costs incurred on issue, redemption or swapping (e.g. transaction and custody costs of the investor). The fund does not include the security of capital which is characteristic of a deposit with a bank or building society. The indications are based on figures denominated in GBP. If this currency is different from the currency of the country in which the investor is resident, the return may increase or decrease as a result of currency fluctuations. Indices cannot be purchased directly.

Before subscribing, please read the prospectus and the KID/KIID which are available at www.gam.com or from your distributor.

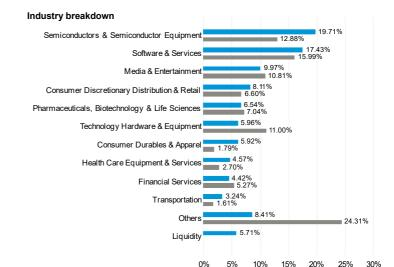
Benchmark: Until 20.01.2020 MSCI World Information Technology Index. On the 04.04.2024 the fund manager changed from Mark Hawtin to Paul Markham



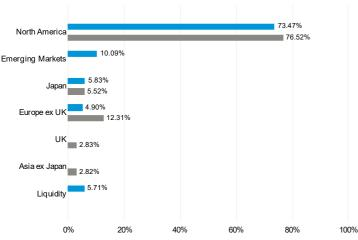
#### Asset allocation







#### Geographic breakdown



Key to charts and tables:

Fund: GAM Star Disruptive Growth Ordinary GBP Acc Benchmark: MSCI World Growth in GBP Gross Total Return

Allocations and holdings are subject to change. Geographic breakdown is classified using Global Equity Region. Past performance is not an indicator of future performance and current or future trends.

### Glossary

High water mark: the high water mark principle establishes a cap on or allows for a potential rise in performance fees. According to this principle, the investment fund manager only receives the relevant remuneration when the fund exceeds the highest level of return that it has ever achieved.

Ongoing charge: the ongoing charge is a measure of the annual expenses incurred by a fund and is expressed as a percentage. It allows an accurate comparison of the costs of funds from different

Ongoing charge: the ongoing charge is a measure of the annual expenses incurred by a fund and is expressed as a percentage. It allows an accurate comparison of the costs of funds from differen companies to be made.

Risk rating: The summary risk indicator is a combination of a market risk measure and credit risk measure. The market risk measure is based on an annualized volatility measure, calculated over the last 5 years of history if available. Where 5 years' performance history is not available the data is supplemented by proxy fund, benchmark data or a simulated historical series as appropriate. This profile is determined using historical data, as such may not be a reliable indication for the future risk profile. The credit risk measure is assessing credit and concentration risk within the portfolio. The indicators are not guaranteed and may shift over time. The lowest category does not mean 'risk free'.

## Important legal information

Source: GAM, unless otherwise stated. (Where applicable and, unless otherwise noted, performance is shown net of fees, on a NAV to NAV basis). GAM has not independently verified the information from other sources and GAM gives no assurance, expressed or implied, as to whether such information is accurate, true or complete. This document is not intended for distribution to or use by persons or entities with nationality of or with their residence, domicile or registered office in a State or Country in which such distribution, publication, making available or use is contrary to laws or other regulations. The responsibility for the further use of fund descriptions contained in this document lies solely with the intermediary. Nothing contained herein constitutes investment, legal, tax or other advice, nor is it to be solely relied on in making an investment or other decision. This document is marketing material. The views expressed herein are those of the manager at the time and are subject to change. The price of shares may go down as well as up and the price will depend on fluctuations in financial markets outside GAM's control. As a result an investor may not get back the amount invested. Past performance is not indicative of future performance and reference to a security is not a recommendation to buy or self the security. Allocations and holdings are subject to change. This document is a mere advertisement and not an invitation to invest in any GAM product or strategy. Investments should only be made after a thorough reading of the current prospectus, the collective investment agreement (Contractual funds), the articles of association/investment regulations/company agreement (corporate funds). We be present to a second part of the sale in a second part of the current prospectus, and the current prospectus, and the current prospectus, the current prospectus of the durate prospectus and the pros



2000: Copies of the legal documents can be obtained in English, free of charge, from the Facilities Agent GAM Sterling Management Limited, 8 Finsbury Circus, London EC2M 7GB (authorised and regulated by the FCA) or on the internet at www.gam.com. Investments in the funds are not protected by the Financial Services Compensation Scheme. ITALY: This document is destined exclusively for internal use by intermediaries appointed by GAM and/or institutional or qualified investors and shall not be passed on to third parties. Particularly, this document shall not be used as advertising material for public distribution or any other kind of public offering of the funds, their sub-funds or share categories. The Prospectus, the Key Information Document/Key Investor Information Document - KID/KIID, the annual, the semi-annual reports as well as the subscription form and the Italian distribution partners/list of each subfund are not included in the above mentioned restriction. The English version of the prospectus and the Italian version of the KID/KIID can be obtained, free of charge, on the internet at www.gam.com. ASIA PACIFIC: In other countries in Asia Pacific, this material should only be distributed in accordance with the applicable laws in the relevant jurisdiction. HONG KONG: In Hong Kong, this material is restricted to professional investors (as defined in the Securities and Futures Ordinance (Cap 571)) only. JAPAN: In Japan, the funds mentioned herein are not registered for public sale or private placement (except for some of the funds, if applicable) pursuant to the Law on Investment Trusts and Investmen