GAM Star Alpha Technology Ordinary EUR Hdg Inc

Marketing Material - Data as of 31.12.2024 NAV per share EUR 19.4315



Investment objective and overview

The investment objective of the Fund is to achieve long term capital appreciation. The Fund seeks to achieve this objective by taking long and short positions primarily in equities (e.g. shares) or equity related derivative contracts (e.g. contracts for difference and futures) of technology related companies. Such companies will be listed on or dealt in Recognised Markets globally (including in Emerging Markets) and up to 10% of the Fund's Net Asset Value may be invested in unlisted equities of such companies

Opportunities

The Fund invests in a broadly diversified equity universe and seeks opportunities for returns wherever they exist.

The expected volatility is likely to be significantly lower than in traditional equity Funds.

The objective is to identify the potential investments that, in the Investment manager's opinion, are attractive and could generate positive opportunities for investors.

opportunities for investors.

The Fund primarily pursues a sector-neutral long/short strategy, giving it the opportunity to profit from both rising and falling prices.

A highly qualified and experienced management team actively manages the Fund on the basis of a fundamental valuation approach.

Risk factors

Capital at Risk: All financial investments involve an element of risk. Therefore, the value of the investment and the income from it will vary and the initial investment amount cannot be guaranteed

Concentration Risk: Concentration in a limited number of securities and industry sectors may result in more volatility than investing in broadly diversified funds

Counterparty / Derivatives Risk: If a counterparty to a financial derivative contract were to default, the value of the contract, the cost to replace it and any cash or securities held by the counterparty to facilitate it, may be lost.

Currency Risk - Non Base Currency Share Class: Non-base currency share classes may or may not be hedged to the base currency of the Fund. Changes in exchange rates will have an impact on the value of shares in the Fund which are not denominated in the base currency. Where hedging strategies are employed, they may not be fully effective.

Equity: Investments in equities (directly or indirectly via derivatives) may be subject to significant fluctuations in value

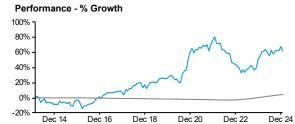
Leverage Risk: Derivatives may multiply the exposure to underlying assets and expose the Fund to the risk of substantial losses.

Special Country Risk / China: Changes in China's political, social or economic policies may significantly affect the value of the Fund's investments. China's tax law is also applied under policies that may change without notice and with retrospective effect.

List Not Exhaustive: This list of risk factors is not exhaustive. Please refer to the relevant Fund's prospectus

Fund performance

| Performance in % | Cumulative | | | | | | | Aı | nnualised | | | |
|---------------------|------------|-------|-----------|-------|------|--------|--------|------------|-----------------|-----------|------|-----------------|
| | YTD | 1M | 3M | 6M | 1Y | 2Y | 3Y | 5Y | Since launch | 3Y | 5Y | Since launch |
| Fund | 4.83 | -3.50 | -0.57 | -0.81 | 4.83 | 13.78 | -10.43 | 25.86 | 61.85 | -3.60 | 4.70 | 4.51 |
| Benchmark | 3.79 | 0.27 | 0.82 | 1.78 | 3.79 | 7.23 | 7.26 | 6.17 | 4.55 | 2.36 | 1.20 | 0.41 |
| Rolling performance | | | | | | | | | | | | |
| Dec - Dec (%) | | | 2019 - 20 | 20 | 2020 | - 2021 | 2 | 021 - 2022 | 20: | 22 - 2023 | 20 | 23 - 2024 |
| Fund | | | 28 | .62 | | 9.25 | | -21.27 | | 8.53 | | 4.83 |
| Benchmark | | | -0 | .47 | | -0.54 | | 0.03 | | 3.32 | | 3.79 |



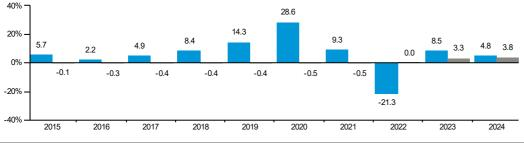
Fund statistics

Deposit Rate

**Risk free rate is Average EUR 1 Month

| Statistic | Fund | Benchmark |
|-----------------------------------|-------|-----------|
| Annualised standard deviation (%) | 10.98 | 0.51 |
| Correlation | 0.02 | n.a. |
| Sharpe ratio** | -0.55 | -0.04 |
| Tracking error (%) | 10.78 | n.a. |
| * Computed over 3 years | | |

Calendar year performance in %



Risk profile



Investments

Fund facts

Fund management company: Bridge Fund Management Limited Investment management company: GAM International Management Limited

Delegated Investment Manager Liontrust Investment Partners LLP

Fund managed by: Mark Hawtin Legal structure: PLC (IE) Domicile: Ireland

Benchmark: Average EUR 1 Month Deposit Rate Return

IA Sector: Specialist

Inception date of the fund: 06.02.2014 Inception date of the class: 06.02.2014 Total fund assets: EUR 26.41 m Base currency of the class: EUR Currency hedging: hedged against base currency

Min investment of the class: EUR 10,000

Dealing day: Daily

Subscriptions (Cut off): Daily (12:00 GMT) Redemptions (Cut off): Daily (12:00 GMT) Investment manager and sponsor fees: 1.35%
Please see the current fund prospectus for further details on fees and charges Ongoing charge: 1.79%, 30.06.2024

Performance fee calculation methodology: 15% of any Share Class Return, subject to a High Water

Mark

Performance fee: 0.00%, 30.06.2024 ISIN: IE00B5BBQJ73 Bloomberg: GAABEEI ID SEDOL: B5BBQJ7 Valoren: 10679823 WKN: A0YEXU Data sources: Bloomberg

Contact details

Bridge Fund Management Limited Percy Exchange. 8/34 Percy Place, Dublin 4, D04 P5K3, Ireland

Tel: +353 (0)1 6093927 Dealing +353 (0)1 6093974 Freephone: 0800 919 927 (UK only)

For updates on this fund see www.gam.com, Access may be subject to certain restrictions.

Key to charts and tables:

Fund: GAM Star Alpha Technology Ordinary EUR Hdg Inc Benchmark: Average EUR 1 Month Deposit Rate Return

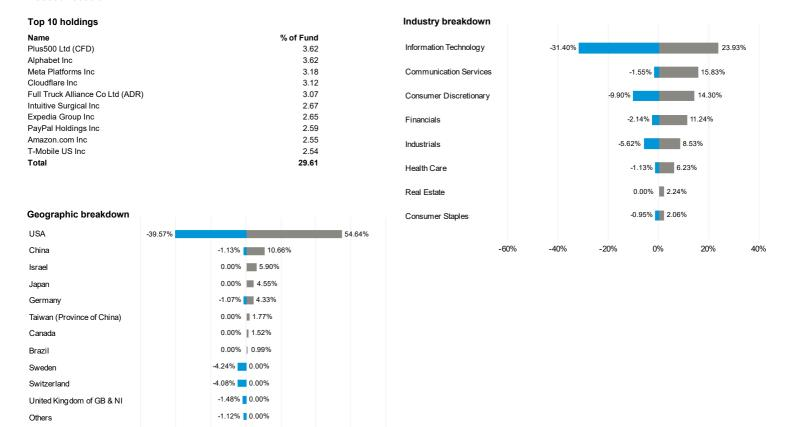
Past performance is not an indicator of future performance and current or future trends. The performance values refer to the net asset value and are calculated without the commission and costs incurred on issue, redemption or swapping (e.g. transaction and custody costs of the investor). The fund does not include the security of capital which is characteristic of a deposit with a bank or building society. The indications are based on figures denominated in EUR. If this currency is different from the currency of the country in which the investor is resident, the return may increase or decrease as a result of currency fluctuations. Indices cannot be purchased directly

Before subscribing, please read the prospectus and the KID/KIID which are available at www.gam.com or from your distributor.

With effect 06.02.2014, the investment objective and policy for GAM Star Alpha Technology Fund changed, its past performance and previous trading history is therefore no longer relevant.



Asset allocation



Allocations and holdings are subject to change. Geographic breakdown is classified using country of risk. Past performance is not an indicator of future performance and current or future trends.

80%

Industry/Geographic breakdown, non see-through for Other Equities.

-60%

Glossary

Key to charts and tables:

High water mark: the high water mark principle establishes a cap on or allows for a potential rise in performance fees. According to this principle, the investment fund manager only receives the relevant remuneration when the fund exceeds the highest level of return that it has ever achieved.

remuneration when the fund exceeds the highest level of return that it has ever achieved.

Ongoing charge: the ongoing charge is a measure of the annual expenses incurred by a fund and is expressed as a percentage. It allows an accurate comparison of the costs of funds from different

-40%

-20%

0%

20%

40%

60%

Long

companies to be made.

Risk rating: The summary risk indicator is a combination of a market risk measure and credit risk measure. The market risk measure is based on an annualized volatility measure, calculated over the last 5 years of history if available. Where 5 years' performance history is not available the data is supplemented by proxy fund, benchmark data or a simulated historical series as appropriate. This profile is determined using historical data, as such may not be a reliable indication for the future risk profile. The credit risk measure is assessing credit and concentration risk within the portfolio. The indicators are not guaranteed and may shift over time. The lowest category does not mean 'risk free'.

Important legal information

Source: CAM, unless otherwise stated. (Where applicable and, unless otherwise noted, performance is shown net of fees, on a NAV to NAV basis), GAM has not independently verified the information from other sources and GAM gives no assurance, expressed or implied, as to whether such information is accurate, true or complete. This document is not intended for distribution to or use by persons or entities with nationality of or with their residence, domicile or registered office in a State or Country in which such distribution, country in some or other decisions, contrary to laws or other regulations. The responsibility for the further use of fund descriptions contained in this document lies solely with the intermediary. Nothing contained herein constitutes investment, legal, tax or other advice, nor is it to be solely relied on in making an investment or other decision. This document qualifies as marketing material. The views expressed herein are at the time and are subject to change. The price of shares may go down as well as up and the price will depend on fluctuations in financial markets outside GAM's control. As a result an investor may not get back the amount invested. Past performance is not indicative of future performance and reference to a security is not a recommendation to buy or sell that servity. Allocations are subject to change. This document is a mere advertisement and not an invitation to invest in any GAM product or strategy. Investments should only be made after a thorough reading of the current prospectus, the collective investment agreement (contractual funds), the articles of association/investment regulations/company agreement (corporate funds), the price of association/investment agreement (contractual funds), the articles of association/investment regulations/corporate funds on the properties of association/investment and the current annual and semi-annual reports (the legal documents), as well as after consulting an independent finance and tax specialist. The legal documents can be obtai



English version of the prospectus and the Swedish version of the KID/KIID can be obtained free of charge from the Paying Agent MFEX Mutual Funds Exchange AB, Linnégatan 9-11, SE-114 47 Stockholm or on the internet at www.gam.com. UK: As far as UCITS domiciled in Ireland described herein are recognised schemes under section 264 of the Financial Services and Markets Act 2000: Copies of the legal documents can be obtained in English, free of charge, from the Facilities Agent GAM Sterling Management Limited, 8 Finsbury Circus, London EC2M 7GB (authorised and regulated by the FCA) or on the internet at www.gam.com. Investments in the funds are not protected by the Financial Services Compensation Scheme. ITALY: This document is destined exclusively for internal use by intermediaries appointed by GAM and/or institutional or qualified investors and shall not be passed on to third parties. Particularly, this document shall not be used as advertising material for public distribution or any other kind of public offering of the funds, their sub-funds or share categories. The Prospectus, the Key Information Document/Key Investor Information Document - KID/KIID, the annual, the semi-annual reports as well as the subscription form and the Italian distribution partners'list of each subfund are not included in the above mentioned restriction. The English version of the prospectus and the Italian version of the KID/KIID can be obtained, free of charge, on the internet at www.gam.com. ASIA PACIFIC: In other countries in Asia Pacific, this material should only be distributed in accordance with the applicable laws in the relevant jurisdiction. HONG KONG: In Hong Kong, this material is restricted to professional investors (as defined in the Securities and Futures Ordinance (Cap 571)) only. JAPAN: In Japan, the funds mentioned herein are not registered for public sale or private placement (except for some of the funds, if applicable) pursuant to the Law on Investment Trusts and Investment Companies and shall not be disclosed publical