## GAM Star Fund p.l.c. GAM Star Alpha Technology Ordinary EUR Hdg Inc

Marketing Material - Data as of 30.11.2024

NAV per share EUR 20.1358

#### **Fund description**

#### Investment objective and overview

The investment objective of the Fund is to achieve long term capital appreciation. The Fund seeks to achieve this objective by taking long and short positions primarily in equities (e.g. shares) or equity related derivative contracts (e.g. contracts for difference and futures) of technology related companies. Such companies will be listed on or dealt in Recognised Markets globally (including in Emerging Markets) and up to 10% of the Fund's Net Asset Value may be invested in unlisted equities of such companies

#### Opportunities

The Fund invests in a broadly diversified equity universe and seeks opportunities for returns wherever they exist.

The expected volatility is likely to be significantly lower than in traditional equity Funds. The objective is to identify the potential investments that, in the Investment manager's opinion, are attractive and could generate positive opportunities for investors.

The Fund primarily pursues a sector-neutral long/short strategy, giving it the opportunity to profit from both rising and falling prices. A highly qualified and experienced management team actively manages the Fund on the basis of a fundamental valuation approach.

#### **Risk factors**

Capital at Risk: All financial investments involve an element of risk. Therefore, the value of the investment and the income from it will vary and the initial investment amount cannot be guaranteed

Concentration Risk: Concentration in a limited number of securities and industry sectors may result in more volatility than investing in broadly diversified funds

Counterparty / Derivatives Risk: If a counterparty to a financial derivative contract were to default, the value of the contract, the cost to replace it and any cash or securities held by the counterparty to facilitate it, may be lost.

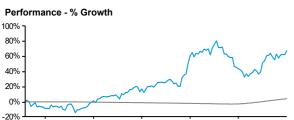
Currency Risk - Non Base Currency Share Class: Non-base currency share classes may or may not be hedged to the base currency of the Fund. Changes in exchange rates will have an impact on the value of shares in the Fund which are not denominated in the base currency. Where hedging strategies are employed, they may not be fully effective.

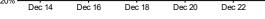
Equity: Investments in equities (directly or indirectly via derivatives) may be subject to significant fluctuations in value

Leverage Risk: Derivatives may multiply the exposure to underlying assets and expose the Fund to the risk of substantial losses. Special Country Risk / China: Changes in China's political, social or economic policies may significantly affect the value of the Fund's investments. China's tax law is also applied under policies that may change without notice and with retrospective effect.

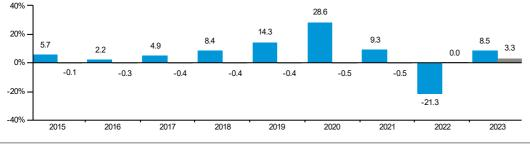
List Not Exhaustive: This list of risk factors is not exhaustive. Please refer to the relevant Fund's prospectus

Fund performan	се												
Performance in %		Cumulative								Annualised			
	YTD	1M	3M	6M	1Y	2Y	3Y	5Y	Since launch	3Y	5Y	Since launch	
Fund	8.63	3.22	3.38	7.71	10.71	16.33	-4.80	32.85	67.72	-1.63	5.84	4.90	
Benchmark	3.51	0.26	0.86	1.80	3.83	7.08	6.91	5.84	4.27	2.25	1.14	0.39	
Rolling performance	ce												
Nov - Nov (%)	2019 - 2020		020	2020 - 2021		2021 - 2022		2022 - 2023		2023 - 2024			
Fund		27.42		9.52		-18.17		5.09		10.71			
Benchmark		-0.47			-0.54	-0.1		3.13		3.83			





#### Calendar year performance in %



Key to charts and tables:

Fund: GAM Star Alpha Technology Ordinary EUR Hdg Inc Benchmark: Average EUR 1 Month Deposit Rate Return

Past performance is not an indicator of future performance and current or future trends. The performance values refer to the net asset value and are calculated without the commission and costs incurred on issue, redemption or swapping (e.g. transaction and custody costs of the investor). The fund does not include the security of capital which is characteristic of a deposit with a bank or building society. The indications are based on figures denominated in EUR. If this currency is different from the currency of the country in which the investor is resident, the return may increase or decrease as a result of currency fluctuations. Indices cannot be purchased directly

Annualised standard deviation (%)

\*\*Risk free rate is Average EUR 1 Month

Fund statistics<sup>1</sup>

Statistic

Correlation

Sharpe ratio\*

Deposit Rate

Tracking error (%)

\* Computed over 3 years

Before subscribing, please read the prospectus and the KID/KIID which are available at www.gam.com or from your distributor.

With effect 06.02.2014, the investment objective and policy for GAM Star Alpha Technology Fund changed, its past performance and previous trading history is therefore no longer relevant.

# Investments

### **Risk profile**



#### **Fund facts**

Fund management company: GAM Fund Management Limited Investment management company: GAM International Management Limited Delegated Investment Manager Liontrust Investment Partners LLP Fund managed by: Mark Hawtin Legal structure: PLC (IE) Domicile: Ireland Benchmark: Average EUR 1 Month Deposit Rate Return IA Sector: Specialist Inception date of the fund: 06.02.2014 Inception date of the class: 06.02.2014 Total fund assets: EUR 27.15 m Base currency of the class: EUR Currency hedging: hedged against base currency Min investment of the class: EUR 10,000 Dealing day: Daily Subscriptions (Cut off): Daily (12:00 GMT) Redemptions (Cut off): Daily (12:00 GMT) Investment manager and sponsor fees: 1.35% Please see the current fund prospectus for further details on fees and charges Ongoing charge: 1.79%, 30.06.2024 Performance fee calculation methodology: 15% of any Share Class Return, subject to a High Water Mark Performance fee: 0.00%, 30.06.2024 ISIN: IE00B5BBQJ73 Bloomberg: GAABEEI ID SEDOL: B5BBQJ7 Valoren: 10679823 WKN: A0YEXU Data sources: Bloomberg

#### **Contact details**

0.53

n.a.

-0.06

n.a.

Fund Benchmark

10.93

0.06

-0.36

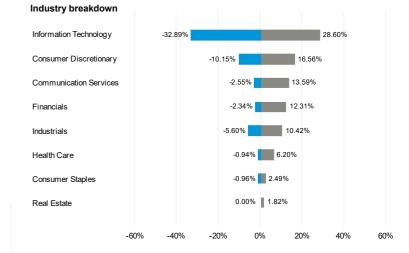
10.73

GAM Fund Management Limited Percy Exchange. 8/34 Percy Place, Dublin, D04 P5K3, Ireland Tel: +353 (0)1 6093927 Dealing +353 (0)1 6093974 Freephone: 0800 919 927 (UK only)

For updates on this fund see www.gam.com. Access may be subject to certain restrictions.

#### **Asset allocation**

Top 10 holdings					
Name	% of Fund				
Seagate Technology Holdings PLC	3.42				
Plus500 Ltd (CFD)	3.30				
ServiceNow Inc	3.26				
Salesforce Inc	3.17				
Alphabet Inc	3.07				
Meta Platforms Inc	2.96				
Cloudflare Inc	2.74				
T-Mobile US Inc	2.70				
Full Truck Alliance Co Ltd (ADR)	2.70				
Intuitive Surgical Inc	2.63				
Total	29.95				



#### Geographic breakdown

	-80%	-60%	-40%	-20%	0%	20%	40%	60%	80%
Others				-1.39	9% 🚺 0.0	00%			
Switzerland				-2.87	% 🚺 0.0	00%			
Sweden				-4.02%	6 🗖 0.0	00%			
France				-1.01	% 🚺 0.9	98%			
Canada				0.00	0% 1.	56%			
Taiwan (Province of China)				0.00	0% 1.	57%			
Brazil				0.00	0% ∎2.	19%			
Japan				0.00	0% 📕 4	.54%			
Germany				-2.06	% 💼 4	.73%			
Israel				0.00	)% 🔳 t	5.56%			
China				-1.10	0%	7.93%			
USA		-42.98	%					6	2.93%

Short

Long

Allocations and holdings are subject to change. Geographic breakdown is classified using country of risk. Past performance is not an indicator of future performance and current or future trends.

100%

Industry/Geographic breakdown, non see-through for Other Equities.

#### Glossary

High water mark: the high water mark principle establishes a cap on or allows for a potential rise in performance fees. According to this principle, the investment fund manager only receives the relevant remuneration when the fund exceeds the highest level of return that it has ever achieved.

Ongoing charge: the ongoing charge is a measure of the annual expenses incurred by a fund and is expressed as a percentage. It allows an accurate comparison of the costs of funds from different companies to be made.

Risk rating: The summary risk indicator is a combination of a market risk measure and credit risk measure. The market risk measure is based on an annualized volatility measure , calculated over the last 5 years of history if available. Where 5 years' performance history is not available the data is supplemented by proxy fund, benchmark data or a simulated historical series as appropriate. This profile is determined using historical data, as such may not be a reliable indication for the future risk profile. The credit risk measure is assessing credit and concentration risk within the portfolio. The indicators are not guaranteed and may shift over time. The lowest category does not mean 'risk free'.

#### Important legal information

Sources GAM, unless otherwise stated, (Where applicable and, unless otherwise noted, performance is shown net of fees, on a NAV to NAV basis) GAM has not independently verified the information for other sources and CAM gives no assurance, expressed or implied, as to whether such information is accurate, true or complete. This document is not intended for distribution to or use by persons or entifies with nationally of or with their residence, donicile or registered office in a State or Country in which such distribution, publication, making available or use is contrary to laws or other regulations. The responsibility for the further use of fund descriptions contained in this document lies solely with the intermediary. Nothing contained herein constitutes investment. Legal, tax or other advice, or or is to be solely relied on in making an investment and relations. This document qualifies as marketing material. The views expressed herein are those of the manager at the time and are subject to change. The price of shares may go down as well as up and the price will dopend on timestimest outside GAM's control. As a result an investor may not get back the amount investment agreement (contractual funds), the articles of association/investment regulations/company agreement (contractual funds), the Key information Document/Key Investor Information Document (KID/KID, BIB or similar) and the current annual reports (the legal documents), as well as alter consulting an independent finance and tax specialism. The legal documents, and to tay and the price will be advected to be available. In addition, earling will be the dire dire will be the registered on the sociation of the sociation in the document is a sub-funds, as an ended (the "Securities Act) and the fund as a sub-funds. The legal documents is a sub-funds as a sub-fund by a same data speciality, such shares any not be officed, sol or distributed in the United States or to Stap ersons unless an exemption from theres state and the company Act is available. In addition

# GAM Investments

English version of the prospectus and the Swedish version of the KID/KIID can be obtained free of charge from the Paying Agent MFEX Mutual Funds Exchange AB, Linnégatan 9-11, SE-114 47 Stockholm or on the internet at www.gam.com. UK: As far as UCITS domiciled in Ireland described herein are recognised schemes under section 264 of the Financial Services and Markets Act 2000: Copies of the legal documents can be obtained in English, free of charge, from the Facilities Agent GAM Sterling Management Limited, 8 Finsbury Circus, London EC2M 7GB (authorised and regulated by the FCA) or on the internet at www.gam.com. Investments in the funds are not protected by the Financial Services Compensation Scheme. ITALY: This document is destined exclusively for internal use by intermediaries appointed by GAM and/or institutional or qualified investors and shall not be passed on to third parties. Particularly, this document shall not be used as advertising material for public distribution or any other kind of public offering of the funds, their sub-funds or share categories. The Prospectus, the Key Information Document/Key Investor Information Document - KID/KIID, the annual, the semi-annual reports as well as the subscription form and the Italian distribution partners'list of each subfund are not included in the above mentioned restriction. The English version of the prospectus and the Italian version of the KID/KIID can be obtained for public sale or private placement (except for some of the funds, if applicable) pursuant to the Exam of the applicable laws in the relevant jurisdiction. HONG KONG: In Hong Kong, this material is intended for circulation to professional, institutional and/or qualified investors only. Any person in receipt of this material is not allowed to distribute in accordance with the applicable laws in the relevant gursuant to the Financial Instruments and Exchange Law (the FIEL). Therefore, none of the Shares of the funds mentioned herein may be solicited in Japan nor communicate to residents in Japan. T