GAM Star China Equity Ordinary USD Acc

Marketing Material - Data as of 31.10.2024 NAV per share USD 19.7480



Investment objective and overview

The investment objective of the Fund is to achieve long term capital appreciation. The Fund seeks to achieve this objective by investing primarily in equities (e.g. shares) and equity related securities (e.g. warrants) listed on any Recognised Market which are issued by companies with principal offices or significant business activities in the People's Republic of China and Hong Kong.

The Fund invests in a broadly diversified equity universe and seeks opportunities for returns wherever they exist.

The Fund gives investors easy access to the emerging markets. Many of these countries may offer attractive potential returns in various asset

The objective is to identify the potential investments that, in the Investment manager's opinion, are attractive and could generate positive

A highly qualified and experienced management team actively manages the Fund on the basis of a fundamental valuation approach

Capital at Risk: All financial investments involve an element of risk. Therefore, the value of the investment and the income from it will vary and the initial investment amount cannot be guaranteed.

Currency Risk - Non Base Currency Share Class: Non-base currency share classes may or may not be hedged to the base currency of the Fund. Changes in exchange rates will have an impact on the value of shares in the Fund which are not denominated in the base currency. Where hedging strategies are employed, they may not be fully effective.

Equity: Investments in equities (directly or indirectly via derivatives) may be subject to significant fluctuations in value.

Liquidity Risk: Some investments can be difficult to sell quickly which may affect the value of the Fund and, in extreme market conditions, its ability to meet redemption requests

Market Risk / Emerging Markets: Emerging markets will generally be subject to greater political, market, counterparty and operational risks Onshore Renminbi Currency Risk: Currency control decisions made by the Chinese government could affect the value of the fund's investments and could cause the fund to defer or suspend redemptions of its shares.

Shanghai-Hong Kong Stock Connect / Shenzhen Connect Risk: The Fund may be investing in China A Shares via the Shanghai - Hong Kong Stock Connect or Shenzhen Connect which may entail additional clearing and settlement, regulatory, operational and counterparty risks.

Single Country Risk: Investment in companies of a single country may be subject to greater political, social, economic and tax risks and may be

more volatile than investments in more broadly diversified funds. Local tax law may change retrospectively and without notice.

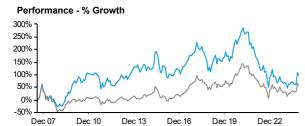
Special Country Risk / China: Changes in China's political, social or economic policies may significantly affect the value of the Fund's investments.

China's tax law is also applied under policies that may change without notice and with retrospective effect.

List Not Exhaustive: This list of risk factors is not exhaustive. Please refer to the relevant Fund's prospectus

Fund performance

| Performance in % | | | Cumulative | | | | | | | Annualised | | | |
|------------------|-------|-------|------------|-------|-------|--------|--------|-------------|-----------------|------------|-------|-----------------|--|
| | YTD | 1M | 3M | 6M | 1Y | 2Y | 3Y | 5Y | Since launch | 3Y | 5Y | Since launch | |
| Fund | 19.72 | -5.04 | 22.16 | 16.00 | 19.88 | 31.64 | -36.47 | -25.89 | 97.48 | -14.00 | -5.81 | 4.01 | |
| Benchmark | 21.15 | -5.47 | 18.58 | 17.13 | 21.20 | 46.39 | -22.21 | -1.92 | 56.18 | -8.01 | -0.39 | 2.61 | |
| Rolling performa | ınce | | | | | | | | | | | | |
| Oct - Oct (%) | | | 2019 - 2 | 020 | 2020 | - 2021 | 2 | 2021 - 2022 | 20 |)22 - 2023 | 2 | 023 - 2024 | |
| Fund | | 26.62 | | -7.88 | | -51.74 | | 9.81 | | 19.88 | | | |
| Benchmark | | | 29 | .70 | | -2.79 | | -46.86 | | 20.79 | | 21.20 | |



Fund statistics

| Statistic | Fund | Benchmark |
|-----------------------------------|-------|-----------|
| Annualised standard deviation (%) | 32.99 | 31.48 |
| Beta | 1.04 | n.a. |
| Correlation | 0.99 | n.a. |
| Sharpe ratio** | -0.57 | -0.39 |
| Tracking error (%) | 4.45 | n.a. |
| * Computed over 2 years | | |

*Risk free rate is Average USD 1 Month Deposit Rate

Risk profile



Fund facts

Fund management company: GAM Fund

Management Limited

Investment management company: GAM Hong Kong Limited, GAM Investment Management

(Switzerland) AG

Fund managed by: Jian Shi Cortesi Legal structure: PLC (IE)

Domicile: Ireland
Benchmark: MSCI CHINA 10-40 Gross Total

Return USD Index

IA Sector: China/Greater China Inception date of the fund: 09.07.2007 Inception date of the class: 09.07.2007 Total fund assets: USD 85.4 m Base currency of the class: USD Currency hedging: not hedged against base

currency

Min investment of the class: USD 10,000

Dealing day: Daily

Subscriptions (Cut off): Daily (10:00 GMT) Redemptions (Cut off): Daily (10:00 GMT) Investment manager and sponsor fees: 1.35%
Please see the current fund prospectus for further details on fees and charges. Ongoing charge: 1.79%, 30.06.2024

ISIN: IF00B1W3WR42 Bloomberg: GAMCOAU ID SEDOL: B1W3WR4 Valoren: 3191966 WKN: A0MW0K

Data sources: RIMES, Bloomberg

Contact details

GAM Fund Management Limited Dockline.

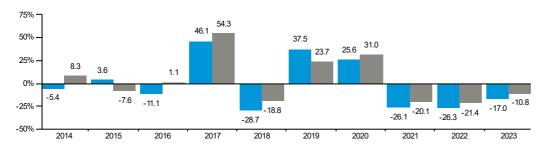
Mayor Street, IFSC, Dublin, Ireland

Freephone: 0800 919 927 (UK only) Tel: +353 (0) 1 6093927

Fax: +353 (0) 1 6117941

For updates on this fund see www.gam.com. Access may be subject to certain restrictions.

Calendar year performance in %



Key to charts and tables:

Fund: GAM Star China Equity Ordinary USD Acc Benchmark: MSCI CHINA 10-40 Gross Total Return USD Index

Past performance is not an indicator of future performance and current or future trends. The performance values refer to the net asset value and are calculated without the commission and costs incurred on issue, redemption or swapping (e.g. transaction and custody costs of the investor). The fund does not include the security of capital which is characteristic of a deposit with a bank or building society. The indications are based on figures denominated in USD. If this currency is different from the currency of the country in which the investor is resident, the return may increase or decrease as a result of currency fluctuations. Indices cannot be purchased directly

Before subscribing, please read the prospectus and the KID/KIID which are available at www.gam.com or from your distributor.

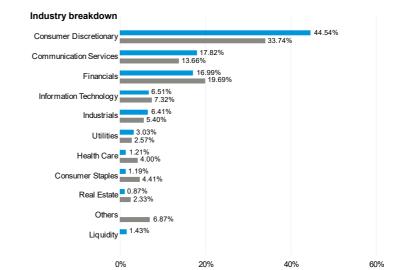
Benchmark: Until 01.01.2020 MSCI China Index.



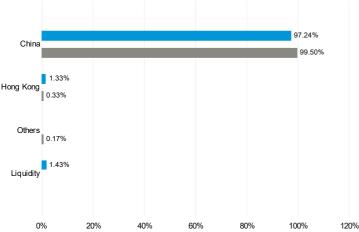
Asset allocation

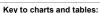
Top 10 holdings





Geographic breakdown





Fund: GAM Star China Equity Ordinary USD Acc Benchmark: MSCI CHINA 10-40 Gross Total Return USD Index

Allocations and holdings are subject to change. Geographic breakdown is classified using country of risk. Past performance is not an indicator of future performance and current or future frends

Glossary

Ongoing charge: the ongoing charge is a measure of the annual expenses incurred by a fund and is expressed as a percentage. It allows an accurate comparison of the costs of funds from different companies to be made.

Risk rating: The summary risk indicator is a combination of a market risk measure and credit risk measure. The market risk measure is based on an annualized volatility measure, calculated over the last 5 years of history if available. Where 5 years' performance history is not available the data is supplemented by proxy fund, benchmark data or a simulated historical series as appropriate. This profile is determined using historical data, as such may not be a reliable indication for the future risk profile. The credit risk measure is assessing credit and concentration risk within the portfolio. The indicators are not guaranteed and may shift over time. The lowest category does not mean 'risk free'.

Important legal information

Sources CAM, unless otherwise stated, (Where applicable and, unless otherwise noted, performance is shown net of fees, on a NAV to NAV basis) GAM has not independently verified the information for other sources and GAM gives no assurance, expressed or implied, as to whether such information in a courate, true or monities. The responsibility for the further use of fund descriptions contained in this document lies solely with the intermediary, Nothing contained here in constitutes investment, legal, tax or other advice, nor is it to be solely relied on in making an investment or other decision. This document qualifies as marketing material. The views expressed herein are those of the manager at the time and are subject to change. The price of shares may go down as well as up and the price will depend on fluctuations in financial markets outside GAM's control. As a set al nivestor may not get back the amount invested. Past performance is not indicative of future performance and reference to a security is not a recommendation to buy or self that security. Allocations and holdings are subject to change. The price of shares may go down advertisement and not an invitation to invest in any GAM product or strategy. Investments should only be made adding of the current prospectus, the collective investment and control transfer and not an invitation to invest in any GAM product or strategy. Investment should only be made and tax specialists. The legal documents, the collective investment agreement (contractual funds), the articles of association/investment regulations/company agreement (corporate funds), the Key Information Document/Key Investor Information Document (KIDKIID, BIB or similar) and the current annual reports (the legal documents), as well as a single and several producents are consulting an independent finance and tax specialists. The legal documents in the obtained in hard consulting an independent finance and tax specialists. The legal documents will also the consulting an independent finance and tax speci



and the Swedish version of the KID/KIID can be obtained free of charge from the Paying Agent MFEX Mutual Funds Exchange AB, Linnégatan 9-11, SE-114 47 Stockholm or on the internet at www.gam.com. UK: As far as UCITS domiciled in Ireland described herein are recognised schemes under section 264 of the Financial Services and Markets Act 2000: Copies of the legal documents can be obtained in English, free of charge, from the Facilities Agent GAM Sterling Management Limited, 8 Finsbury Circus, London EC2M 7GB (authorised and regulated by the FCA) or on the internet at www.gam.com. Investments in the funds are not protected by the Financial Services Compensation Scheme. ITALY: This document is destined exclusively for internal use by intermediaries appointed by GAM and/or institutional or qualified investors and shall not be passed on to third parties. Particularly, this document shall not be used as advertising material for public distribution or any other kind of public offering of the funds, their sub-funds or share categories. The Prospectus, the Key Information Document/Key Investor Information Document - KID/KIID, the annual, the semi-annual reports as well as the subscription form and the Italian distribution partners' list of each subfund are not included in the above mentioned restriction. The English version of the prospectus and the Italian version of the KID/KIID can be obtained, free of charge, on the internet at www.gam.com. ASIA PACIFIC: In other countries in Asia Pacific, this material should only be distributed in accordance with the applicable laws in the relevant jurisdiction. HONG KONG: In Hong Kong, this material is restricted to professional investors (as defined in the Securities and Futures Ordinance (Cap 5711) only. JAPAN: In Japan, the funds mentioned herein are not registered for public sale or private placement (except for some of the funds, if applicable) pursuant to the Financial Instruments and Exchange Law (the FIEL). Therefore, none of the Shares of the funds mentioned herein may be