# Marketing Material - Data as of 31.08.2024

# NAV per share USD 16.2838

# **Fund description**

### Investment objective and overview

The investment objective of the Fund is to achieve long term capital appreciation. The Fund seeks to achieve this objective by investing primarily in equities (e.g. shares) and equity related securities (e.g. warrants) listed on any Recognised Market which are issued by companies with principal offices or significant business activities in the People's Republic of China and Hong Kong.

### Opportunities

The Fund invests in a broadly diversified equity universe and seeks opportunities for returns wherever they exist. The Fund gives investors easy access to the emerging markets. Many of these countries may offer attractive potential returns in various asset

classes The objective is to identify the potential investments that, in the Investment manager's opinion, are attractive and could generate positive

opportunities for investors A highly qualified and experienced management team actively manages the Fund on the basis of a fundamental valuation approach

### **Risk factors**

Capital at Risk: All financial investments involve an element of risk. Therefore, the value of the investment and the income from it will vary and the

# initial investment amount cannot be guaranteed.

Currency Risk - Non Base Currency Share Class: Non-base currency share classes may or may not be hedged to the base currency of the Fund. Changes in exchange rates will have an impact on the value of shares in the Fund which are not denominated in the base currency. Where hedging strategies are employed, they may not be fully effective.

Equity: Investments in equities (directly or indirectly via derivatives) may be subject to significant fluctuations in value. Liquidity Risk: Some investments can be difficult to sell quickly which may affect the value of the Fund and, in extreme market conditions, its ability to meet redemption requests

Market Risk / Emerging Markets: Emerging markets will generally be subject to greater political, market, counterparty and operational risks Onshore Reminibil Currency Risk: Currency Risk: Currency Risk: Currency and by the Chinese government could affect the value of the fund's investments and could cause the fund to defer or suspend redemptions of its shares.

Shanghai-Hong Kong Stock Connect / Shenzhen Connect Risk: The Fund may be investing in China A Shares via the Shanghai - Hong Kong Stock Connect or Shenzhen Connect which may entail additional clearing and settlement, regulatory, operational and counterparty risks. Single Country Risk: Investment in companies of a single country may be subject to greater political, social, economic and tax risks and may be

more volatile than investments in more broadly diversified funds. Local tax law may change retrospectively and without notice. Special Country Risk / China: Changes in China's political, social or economic policies may significantly affect the value of the Fund's investments.

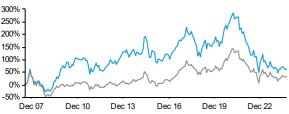
China's tax law is also applied under policies that may change without notice and with retrospective effect. List Not Exhaustive: This list of risk factors is not exhaustive. Please refer to the relevant Fund's prospectus

**Fund performance** 

Performance in %	Cumulative								Annualised			
	YTD	1 <b>M</b>	3M	6M	1Y	2Y	3Y	5Y	Since launch	3Y	5Y	Since launch
Fund	-1.28	0.73	-5.31	-0.20	-6.38	-23.69	-49.98	-36.30	62.84	-20.62	-8.61	2.88
Benchmark	2.86	0.68	-2.71	6.00	-3.90	-11.24	-35.32	-13.38	32.60	-13.52	-2.83	1.66

Rolling performance					
Aug - Aug (%)	2019 - 2020	2020 - 2021	2021 - 2022	2022 - 2023	2023 - 2024
Fund	32.22	-3.67	-34.45	-18.49	-6.38
Benchmark	33.57	0.27	-27.13	-7.64	-3.90

# Performance - % Growth



#### Fund statistics\* Statistic Fund Benchmark Annualised standard deviation (%) 29.42 28.51 Beta 1.02 n.a. Correlation 0.99 n.a. Sharpe ratio\*\* -0.91 -0.63 Tracking error (%) 4.10 n.a. Computed over 3 vears

\*\*Risk free rate is Average USD 1 Month Deposit Rate

### Calendar year performance in %



### Key to charts and tables:

Fund: GAM Star China Equity Ordinary USD Acc Benchmark: MSCI CHINA 10-40 Gross Total Return USD Index

Past performance is not an indicator of future performance and current or future trends. The performance values refer to the net asset value and are calculated without the commission and costs incurred on issue, redemption or swapping (e.g. transaction and custody costs of the investor). The fund does not include the security of capital which is characteristic of a deposit with a bank or building society. The indications are based on figures denominated in USD. If this currency is different from the currency of the country in which the investor is resident, the return may increase or decrease as a result of currency fluctuations. Indices cannot be purchased directly

### Before subscribing, please read the prospectus and the KID/KIID which are available at www.gam.com or from your distributor.

Benchmark: Until 01.01.2020 MSCI China Index

# Investments

# **Risk profile**



### **Fund facts**

Fund management company: GAM Fund Management Limited Investment management company: GAM Hong Kong Limited, GAM Investment Management (Switzerland) AG Fund managed by: Jian Shi Cortesi Legal structure: PLC (IE) Domicile: Ireland Benchmark: MSCI CHINA 10-40 Gross Total Return USD Index IA Sector: China/Greater China Inception date of the fund: 09.07.2007 Inception date of the class: 09.07.2007 Total fund assets: USD 70.82 m Base currency of the class: USD Currency hedging: not hedged against base currency Min investment of the class: USD 10,000 Dealing day: Daily Subscriptions (Cut off): Daily (10:00 GMT) Redemptions (Cut off): Daily (10:00 GMT) Investment manager and sponsor fees: 1.35% Please see the current fund prospectus for further details on fees and charges. Ongoing charge: 1.39%, 31.12.2023 ISIN: IE00B1W3WR42 Bloomberg: GAMCOAU ID SEDOL: B1W3WR4 Valoren: 3191966 WKN: A0MW0K Data sources: RIMES, Bloomberg

# **Contact details**

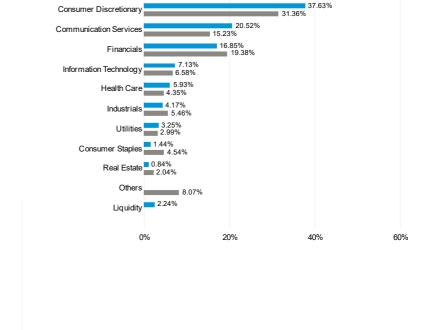
GAM Fund Management Limited Dockline. Mayor Street, IFSC, Dublin, Ireland Freephone: 0800 919 927 (UK only) Tel: +353 (0) 1 6093927 Fax: +353 (0) 1 6117941

For updates on this fund see www.gam.com. Access may be subject to certain restrictions.

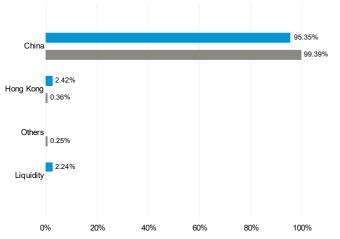
# Asset allocation

Top 10 holdings	
Name	% of Fund
Tencent Holdings Ltd	9.67
Alibaba Group Holding Ltd	9.57
Meituan	5.56
Trip.com Group Ltd	4.02
BYD Co Ltd	3.75
China Pacific Insurance Group Co Ltd	3.68
Industrial & Commercial Bank of China Ltd	3.43
PDD Holdings Inc (ADR)	3.42
JD.com Inc	3.10
China Merchants Bank Co Ltd	2.75
Total	48.95

# Industry breakdown



### Geographic breakdown



### Key to charts and tables:

Fund: GAM Star China Equity Ordinary USD Acc Benchmark: MSCI CHINA 10-40 Gross Total Return USD Index

Allocations and holdings are subject to change. Geographic breakdown is classified using country of risk. Past performance is not an indicator of future performance and current or future trends.

120%

# Glossary

Ongoing charge: the ongoing charge is a measure of the annual expenses incurred by a fund and is expressed as a percentage. It allows an accurate comparison of the costs of funds from different companies to be made.

companies to be made. **Risk rating:** The summary risk indicator is a combination of a market risk measure and credit risk measure. The market risk measure is based on an annualized volatility measure, calculated over the last 5 years of history if available. Where 5 years' performance history is not available the data is supplemented by proxy fund, benchmark data or a simulated historical series as appropriate. This profile is determined using historical data, as such may not be a reliable indication for the future risk profile. The credit risk measure is assessing credit and concentration risk within the portfolio. The indicators are not guaranteed and may shift over time. The lowest category does not mean 'risk free'.

### Important legal information

Sources (CAM, unless otherwise stated, (Where applicable and, unless otherwise noted, performance is shown net of fees, on a NAV to NAV basis) GAM has not independently verified the information for other sources and GAM gives no assurance, expressed or implied, as to whether such information is accurate, true or complete. This document is not intended for distribution to or use by persons or entiellies with nationality of or with their residence, domicile or registered office in a State or Country in which such distribution, publication, making available or use is contrary to laws or other regulations. The responsibility for the further uses of fund descriptions contained in this document lies solely with the intermediary. Nothing contained herein constitutes investment, legal, tax or other advice, nor is it to be solely relied on in making as well as up and the price will depend on fundicable substick of MX's control. As a result an investor may not get back the amount invested. Past performance is not indicative of future performance and reference to a security is not a recommendation to buy or sell that security. Allocations and holdings are subject to change. This document is a mere advertisement and not an invitation to invest in any GAM product or strategy. Investment should only be made after a thorough reading of the current prospectus, the collective investment legal documents), as well as at periodice to state in all prisidicions. Therefore, no active marketing must be carried out for them. Subscriptions will only be received and shares or units issued on the basis of the current fund prospectus. Shares of the fund have not been registred funder the USS ecurrents. This metain/presentation exercises an exemption from registration under the Securities Add 1 and secure and a sub-funds, incorporate funds), fast Fund p. L.c., registred office at Dockline, Mayor Street, IFSC, Dublin, Ireland, an unbrelia investment company with variable capital and segregated liability between the sub-funds, incorporate fun

# GAM Investments

and the Swedish version of the KID/KIID can be obtained free of charge from the Paying Agent MFEX Mutual Funds Exchange AB, Linnégatan 9-11, SE-114 47 Stockholm or on the internet at www.gam.com. UK: As far as UCITS domiciled in Ireland described herein are recognised schemes under section 264 of the Financial Services and Markets Act 2000: Copies of the legal documents can be obtained in English, free of charge, from the Facilities Agent GAM Sterling Management Limited, 8 Finsbury Circus, London EC2M 7GB (authorised and regulated by the FCA) or on the internet at www.gam.com. Investments in the funds are not protected by the Financial Services Compensation Scheme. ITALY: This document is destined exclusively for internal use by intermediaries appointed by GAM and/or institutional or qualified investors and shall not be passed on to third parties. Particularly, this document shall not be used as advertising material for public distribution or any other kind of public offering of the funds, their sub-funds or share categories. The Prospectus, the Key Information Document restriction. The English version of the prospectus and the talian version of the KID/KIID can be obtained, free of charge, on the internet at www.gam.com. ASIA PACIFIC: In other countries in Asia Pacific, this material should only be distributed in accordance with the applicable laws in the relevant jurisdiction. HONG KONG: In Hong Kong, this material is restricted to professional investors (as defined in the Securities and Futures Ordinance (Cap 571)) only. JAPAN: In Japan, the funds insterial is intended for circulation to professional, institutional and/or qualified investors only. Any person in receipt of this material is not allowed to distribute it to residents in Japan or communicate to residents in Japan about the funds mentioned herein. SINGAPORE: In Singapore, that way, gam.com of the Subscription of the Subscription of the Subscription of the Subscription of the funds.