# GAM Star Fund p.l.c. GAM Star Asian Equity Ordinary USD Inc

Marketing Material - Data as of 30.06.2024

# NAV per share USD 9.7336

# **Fund description**

# Investment objective and overview

The investment objective of the Fund is to achieve long term capital appreciation. The Fund seeks to achieve this objective by investment in primarily in quoted securities which are issued by public companies with principal offices or significant business activities in the Asian region, excluding Japan (up to 40% of net assets may also be in frontier markets).

# Opportunities

The Fund invests in a broadly diversified equity universe and seeks opportunities for returns wherever they exist.

The Fund gives investors easy access to the emerging markets. Many of these countries may offer attractive potential returns in various asset classes

The objective is to identify the potential investments that, in the Investment manager's opinion, are attractive and could generate positive opportunities for investors

A highly qualified and experienced management team actively manages the Fund on the basis of a fundamental valuation approach

# **Risk factors**

Capital at Risk: all financial investments involve an element of risk. Therefore, the value of the investment and the income from it will vary and the initial investment amount cannot be guaranteed.

Currency Risk - Non Base Currency Share Class: non-base currency share classes may or may not be hedged to the base currency of the Fund. Changes in exchange rates will have an impact on the value of shares in the Fund which are not denominated in the base currency. Where hedging strategies are employed, they may not be fully effective.

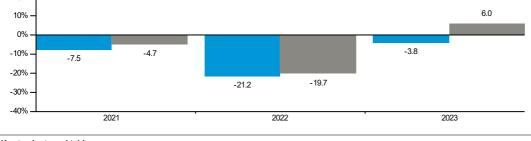
Equity: investments in equities (directly via derivatives) may be subject to significant fluctuations in value. Market Risk / Emerging Markets: emerging markets will generally be subject to greater political, market, counterparty and operational risks. Special Country Risk / China: changes in China's political, social or economic policies may significantly affect the value of the Fund's investments. China's tax law is also applied under policies that may change without notice and with retrospective effect.

List Not Exhaustive: This list of risk factors is not exhaustive. Please refer to the relevant Fund's Prospectus

Fund perform	mance											
Performance in % Cumulative							Annualised				sed	
		YTD	1M	3M	1Y	3Y	5Y	Since launch	3Y	5Y	Since launch	
Fund		7.13	3.72	6.06	5.81	-30.36	n.a.	-2.57	-11.37	n.a.	-0.59	
Benchmark		9.75	4.26	7.54	12.89	-16.33	n.a.	8.96	-5.78	n.a.	1.95	
Rolling perform	mance											
Jun - Jun (%)			2019 - 2	2020	2020 - 2	021	2021 - 20	22	2022 - 2023		2023 - 2024	
Fund				n.a.	45	5.62	-28	.87	-7.48		5.81	
Benchmark				n.a.	39	9.65	-25	.03	-1.15		12.89	
Performance - % Growth						F	Fund statistics*					
<sup>60%</sup>						S	tatistic			Fund	Benchmark	
40% -	$\sim$					A	nnualised stan	dard deviatio	on (%)	20.51	19.23	
000/		5				В	eta			1.05	n.a.	
20% -			<b>N</b>			C	orrelation			0.98	n.a.	
0% -	9			A		s	harpe ratio**			-0.75	-0.48	
					Ň	Т	racking error (%	6)		3.75	n.a.	
-20% -				V		*	Computed over	· 3 years				
-40%	Dec 20	Dec 21	C	)ec 22	Dec 23		**Risk free rate is Average USD 1 Month Deposit Rate					

## Calendar year performance in %

20%



Key to charts and tables:

Fund: GAM Star Asian Equity Ordinary USD Inc Benchmark: MSCI AC Asia ex Japan in USD Net Total Return

Past performance is not an indicator of future performance and current or future trends. The performance values refer to the net asset value and are calculated without the commission and costs incurred on issue, redemption or swapping (e.g. transaction and custody costs of the investor). The fund does not include the security of capital which is characteristic of a deposit with a bank or building society. The indications are based on figures denominated in USD. If this currency is different from the currency of the country in which the investor is resident, the return may increase or decrease as a result of currency fluctuations. Indices cannot be purchased directly

Before subscribing, please read the prospectus and the KID/KIID which are available at www.gam.com or from your distributor.

# Investments

# **Risk profile**



# **Fund facts**

Fund management company: GAM Fund Management Limited Investment management company: GAM Hong Kong Limited, GAM Investment Management (Switzerland) AG Fund managed by: Jian Shi Cortesi Legal structure: PLC (IE) Domicile: Ireland Benchmark: MSCI AC Asia ex Japan in USD Net Total Return IA Sector: Asia Pacific Excluding Japan Inception date of the fund: 28.08.2006 Inception date of the class: 22.01.2020 Total fund assets: USD 16.04 m Base currency of the class: USD Currency hedging: not hedged against base currency Min investment of the class: USD 10,000 Dealing day: Daily Subscriptions (Cut off): Daily (Notice 1 BD 10:00 GMT) Redemptions (Cut off): Daily (Notice 1 BD 10:00 GMT) Investment manager and sponsor fees: 1 35% Please see the current fund prospectus for further details on fees and charges Ongoing charge: 1.88%, 31.12.2023 ISIN: IE00B1D7Z872 Bloomberg: GAMAOUI ID SEDOL: B1D7Z87 Valoren: 2659066 WKN: A0LBQW Data sources: RIMES, Bloomberg

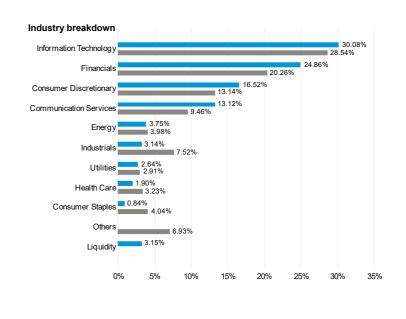
# **Contact details**

GAM Fund Management Limited Dockline, Mayor Street, IFSC, Dublin, Ireland Freephone: 0800 919 927 (UK only) Tel: +353 (0) 1 6093927 Fax: +353 (0) 1 6117941

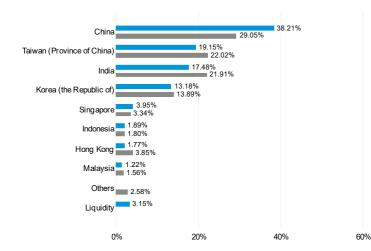
For updates on this fund see www.gam.com. Access may be subject to certain restrictions

# **Asset allocation**

Top 10 holdings			
Name	% of Fund		
Taiwan Semiconductor Manufacturing Co Ltd	9.64		
Tencent Holdings Ltd	5.79		
Samsung Electronics Co Ltd	4.50		
Reliance Industries Ltd	3.75		
Infosys Ltd (ADR)	3.48		
HDFC Bank Ltd (ADR)	3.08		
Wipro Ltd (ADR)	2.85		
ICICI Bank Ltd (ADR)	2.69		
Yuanta Financial Holding Co Ltd	2.65		
Trip.com Group Ltd	2.39		
Total	40.82		



## Geographic breakdown



# Key to charts and tables:

Fund: GAM Star Asian Equity Ordinary USD Inc Benchmark: MSCI AC Asia ex Japan in USD Net Total Return

Allocations and holdings are subject to change. Geographic breakdown is classified using country of risk. Past performance is not an indicator of future performance and current or future trends.

# Glossary

Ongoing charge: the ongoing charge is a measure of the annual expenses incurred by a fund and is expressed as a percentage. It allows an accurate comparison of the costs of funds from different companies to be made.

companies to be made. **Risk rating:** The summary risk indicator is a combination of a market risk measure and credit risk measure. The market risk measure is based on an annualized volatility measure, calculated over the last 5 years of history if available. Where 5 years' performance history is not available the data is supplemented by proxy fund, benchmark data or a simulated historical series as appropriate. This profile is determined using historical data, as such may not be a reliable indication for the future risk profile. The credit risk measure is assessing credit and concentration risk within the portfolio. The indicators are not guaranteed and may shift over time. The lowest category does not mean 'risk free'.

# Important legal information

Sources: GAM, unless otherwise stated, (Where applicable and, unless otherwise noted, performance is shown net of fees, on a NAV to NAV basis) GAM has not independently verified the information form other sources and GAM gives no assurance, expressed or implied, as to whether such information is accurate, true or complete. This document is not intended for distribution to or use by persons or entities with nationality of or with their residence, domile or registered office in a State or Country in which such distribution, publication, making available or use is contrary to laws or other regulations. The responsibility for the further use of fund descriptions contained in this document lies solely with the intermediary. Nothing contained herein constitutes investmet. Hegal, tax or other advice, nor is it to be solely relied on in making as well as up and the price will depend on fluctuations in financial markets outside GAM's control. As a result an investor may not get back the amount invested. Past performance is not indicative of future performance and reference to a security is not a recommendation to buy or sell that security. Allocations and holdings are subject to change. This document is a mere advertisement hand not an invisitant levest. He collective investment lagreement (contractual funds), the articles of association/investment regulations/company agreement (comported finance and tax specialis). The legal documents, as well as up elad documents, as well as up elad ocuments, as well as up elad ocuments, as well as up elad ocuments, as an ended for distributed in the United states or to SB persons unless an exemption from registration under the Securities Ad 1 and the fund "Securities Ad 1 and the fund" Securities Ad 1 and the fund "Securities Ad" and the fund" Securities Ad" and the fund "Securities Ad" and the fund" securities Ad 1 and the fund securities Ad 1 and the fund "Securities Ad" and the fund "Securities

# GAM Investments

and the Swedish version of the KID/KIID can be obtained free of charge from the Paying Agent MFEX Mutual Funds Exchange AB, Linnégatan 9-11, SE-114 47 Stockholm or on the internet at www.gam.com. UK: As far as UCITS domiciled in Ireland described herein are recognised schemes under section 264 of the Financial Services and Markets Act 2000: Copies of the legal documents can be obtained in English, free of charge, from the Facilities Agent GAM Sterling Management Limited, 8 Finsbury Circus, London EC2M 7GB (authorised and regulated by the FCA) or on the internet at www.gam.com. Investments in the funds are not protected by the Financial Services Compensation Scheme. ITALY: This document is destined exclusively for internal use by intermediaries appointed by GAM and/or institutional or qualified investors and shall not be passed on to third parties. Particularly, this document shall not be used as advertising material for public distribution or any other kind of public offering of the funds, their sub-funds or share categories. The Prospectus, the Key Information Document estriction. The English version of the prospectus and the talian version of the SID/KIID can be obtained, free of charge, on the internet at www.gam.com. ASIA PACIFIC: In other countries in Asia Pacific, this material should only be distributed in accordance with the applicable laws in the relevant jurisdiction. HONG KONG: In Hong Kong, this material is restricted to professional investors (as defined in the Securites and Futures Ordinance (Cap 571)) only. JAPAN: In Japan, the funds insterial is not entogenetical Instruments and Exchange Law (the FIEL). Therefore, none of the Shares of the funds mentioned herein may be solicited in Japan or to residents in Japan about the funds mentioned herein. SINGAPORE: In Singapore, this material is limited to the instructional investors (as defined in the Securites and Futures Ordinance (Cap 289)) ('SFA') only and does not constitute to an offer to subscribe for shares of the funds mentioned herein may be s