GAM Star Fund p.l.c. GAM Star Asian Equity Ordinary CHF Acc

Marketing Material - Data as of 28.02.2025

NAV per share CHF 13.4029

Fund description

Investment objective and overview

The investment objective of the Fund is to achieve long term capital appreciation. The Fund seeks to achieve this objective by investment in primarily in quoted securities which are issued by public companies with principal offices or significant business activities in the Asian region, excluding Japan (up to 40% of net assets may also be in frontier markets).

Opportunities

The Fund invests in a broadly diversified equity universe and seeks opportunities for returns wherever they exist.

The Fund gives investors easy access to the emerging markets. Many of these countries may offer attractive potential returns in various asset classes

The objective is to identify the potential investments that, in the Investment manager's opinion, are attractive and could generate positive opportunities for investors

A highly qualified and experienced management team actively manages the Fund on the basis of a fundamental valuation approach

Risk factors

Capital at Risk: All financial investments involve an element of risk. Therefore, the value of the investment and the income from it will vary and the

initial investment amount cannot be guaranteed.

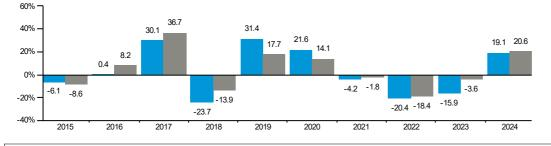
Currency Risk - Non Base Currency Share Class: Non-base currency share classes may or may not be hedged to the base currency of the Fund. Changes in exchange rates will have an impact on the value of shares in the Fund which are not denominated in the base currency. Where hedging strategies are employed, they may not be fully effective.

Equity: Investments in equities (directly or indirectly via derivatives) may be subject to significant fluctuations in value. Market Risk / Emerging Markets: Emerging markets will generally be subject to greater political, market, counterparty and operational risks. Special Country Risk / China: Changes in China's political, social or economic policies may significantly affect the value of the Fund's investments. China's tax law is also applied under policies that may change without notice and with retrospective effect.

List Not Exhaustive: This list of risk factors is not exhaustive. Please refer to the relevant Fund's prospectus

Fund perform	nance											
Performance in % Cumulative						Annualised						
	YTD	1M	3M	6M	1Y	2Y	3Y	5Y	Since launch	3Y	5Y	Since launch
Fund	3.23	2.72	6.14	14.18	17.24	4.83	-15.22	2.62	28.93	-5.35	0.52	1.38
Benchmark	1.34	0.93	4.40	8.46	16.95	15.30	0.83	16.07	124.47	0.28	3.02	4.46
Rolling perform	nance											
Feb - Feb (%)		2020 - 2021			2021 - 2022		2022 - 2023		2023 - 2024		2024 - 2025	
Fund			46	.88		-17.59	-19.13			-10.59		17.24
Benchmark			32	.76		-13.29		-12.55		-1.41		16.95
Performance - % Growth						Fund statistics*						
^{200%} ٦							Statistic				Fund	Benchmark
150% -					Annualised standard deviation (%)				18.15	16.01		
100% -			\sim	N	Beta				1.10	n.a.		
100% -			ſ	WWV	~ W	w	Correlati	on			0.97	n.a.
50% - 🥂		\sim	~~~		$/ \sim$		Sharpe r	atio**			-0.35	-0.03
m h man h m h						mm	Tracking error (%)				4.81	n.a.
0% Jahr with with the							* Computed over 3 years					
-50% Dec 07 Dec 10 Dec 13 Dec 16 Dec 19 Dec 22 Deposit Ra							ee rate is Av Rate	erage CHF	1 Month			

Calendar year performance in %



Key to charts and tables:

Fund: GAM Star Asian Equity Ordinary CHF Acc Benchmark: MSCI AC Asia ex Japan in CHF Net Total Return

Past performance is not an indicator of future performance and current or future trends. The performance values refer to the net asset value and are calculated without the commission and costs incurred on issue, redemption or swapping (e.g. transaction and custody costs of the investor). The fund does not include the security of capital which is characteristic of a deposit with a bank or building society. The indications are based on figures denominated in CHF. If this currency is different from the currency of the country in which the investor is resident, the return may increase or decrease as a result of currency fluctuations. Indices cannot be purchased directly

Before subscribing, please read the prospectus and the KID/KIID which are available at www.gam.com or from your distributor.

Benchmark: Until 01.01.2020 MSCI AC Far East ex Japan Index.

Investments

Risk profile



Fund facts

Fund management company: Bridge Fund Management Limited Investment management company: GAM Hong Kong Limited, GAM Investment Management (Switzerland) AG Fund managed by: Jian Shi Cortesi Legal structure: PLC (IE) Domicile: Ireland Benchmark: MSCI AC Asia ex Japan in CHF Net Total Return IA Sector: Asia Pacific Excluding Japan Inception date of the fund: 28.08.2006 Inception date of the class: 28.08.2006 Total fund assets: CHF 13.3 m Base currency of the class: CHF Currency hedging: not hedged against base currency Min investment of the class: CHF 13,000 Dealing day: Daily Subscriptions (Cut off): Daily (Notice 1 BD 10:00 GMT) Redemptions (Cut off): Daily (Notice 1 BD 10:00 GMT) Investment manager and sponsor fees: 1 35% Please see the current fund prospectus for further details on fees and charges Ongoing charge: 2.24%, 31.12.2024 ISIN: IE00B1D7Z765 Bloomberg: GAMAESF ID SEDOL: B1D7Z76 Valoren: 2659082 WKN: AOLAXM Data sources: RIMES, Bloomberg

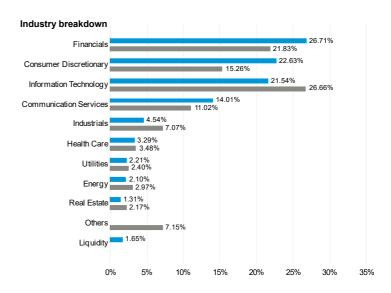
Contact details

Bridge Fund Management Limited Percy Exchange. 8/34 Percy Place, Dublin 4, D04 P5K3, Ireland Tel: +353 (0)1 6093927 Dealing +353 (0)1 6093974 Freephone: 0800 919 927 (UK only)

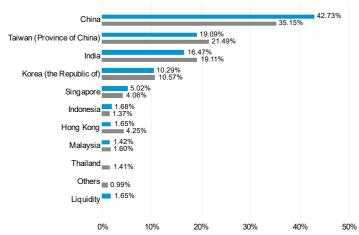
For updates on this fund see www.gam.com. Access may be subject to certain restrictions.

Asset allocation

Top 10 holdings				
Name	% of Fund			
Taiwan Semiconductor Manufacturing Co Ltd	8.79			
Tencent Holdings Ltd	8.74			
HDFC Bank Ltd (ADR)	3.75			
Alibaba Group Holding Ltd	3.15			
ICICI Bank Ltd (ADR)	2.83			
Samsung Electronics Co Ltd	2.73			
Infosys Ltd (ADR)	2.72			
Geely Automobile Holdings Ltd	2.29			
CSC Financial Co Ltd	2.21			
Wipro Ltd (ADR)	2.21			
Total	39.42			



Geographic breakdown



Key to charts and tables:

Fund: GAM Star Asian Equity Ordinary CHF Acc Benchmark: MSCI AC Asia ex Japan in CHF Net Total Return

Allocations and holdings are subject to change. Geographic breakdown is classified using country of risk. Past performance is not an indicator of future performance and current or future trends.

Glossary

Ongoing charge: the ongoing charge is a measure of the annual expenses incurred by a fund and is expressed as a percentage. It allows an accurate comparison of the costs of funds from different companies to be made.

companies to be made. **Risk rating:** The summary risk indicator is a combination of a market risk measure and credit risk measure. The market risk measure is based on an annualized volatility measure, calculated over the last 5 years of history if available. Where 5 years' performance history is not available the data is supplemented by proxy fund, benchmark data or a simulated historical series as appropriate. This profile is determined using historical data, as such may not be a reliable indication for the future risk profile. The credit risk measure is assessing credit and concentration risk within the portfolio. The indicators are not guaranteed and may shift over time. The lowest category does not mean 'risk free'.

Important legal information

Source: GAM, unless otherwise stated. (Where applicable and, unless otherwise noted, performance is about not or complete. This document is not intended for distribution to use by persons or entities with a nationality of with their response. Approximation is accurate, it we or complete. This document is not intended for distribution to use by persons or entities with a nationality of the description. This relates the international with the intermediary. Nating combined there is a late or other advice, normal to be asoly relied on in making as well as up and the price with a functional method. This is a set of the internet is a late or other advice, normal to be asoly relied on in making as well as up and the price with a functional marking as a set of thure performance is and reference to a security is not a recommendation to buy or sall that security. Moleculations and holdings are subject to change. This document is a meter advertisement and not an invitation of invest in any GAM product or strategy. Investment about on the advice, normal to be advice and a security is not a recommendation to buy or sall that security. Milocations and holdings are subject to change. This document is a meter advertisement and rot an invitation of house in any GAM product or strategy. Investment tagolation company agreement (contractual funds), the Key information Document/Key Investor information Document (KDIXML). Bit or similar) and the carrent and a service and tax specialism. The legal documents, and be calculated in the US security is not a recompany Act? A coordingy, such shares must be arried out of them. Subscriptions will only be received and starse or units stude on the basis of the current fund prospectus. Shares of the fund have and the price will be advice from the securities at of 1333, as anneed of the "Securities Act and the funds. The legal documents is a bead on the information set of the advice, and will be intermeted and well and segregated liability between the sub-funds, incorporated under the securities

GAM Investments

English version of the prospectus and the Swedish version of the KID/KIID can be obtained free of charge from the Paying Agent MFEX Mutual Funds Exchange AB, Linnégatan 9-11, SE-114 47 Stockholm or on the internet at www.gam.com. UK: As far as UCITS domiciled in Ireland described herein are recognised schemes under section 264 of the Financial Services and Markets Act 2000: Copies of the legal documents can be obtained in English, free of charge, from the Facilities Agent GAM Sterling Management Limited, 8 Finsbury Circus, London EC2M 7GB (authorised and regulated by the FCA) or on the internet at www.gam.com. Investments in the funds are not protected by the Financial Services Compensation Scheme. ITALY: This document is destined exclusively for internal use by intermediaries appointed by GAM and/or institutional or qualified investors and shall not be passed on to third parties. Particularly, this document shall not be used as advertising material for public distribution or any other kind of public offering of the funds, their sub-funds or share categories. The Prospectus, the Key Information Document/Key Investor Information Document - KID/KIID, the annual, the semi-annual reports as well as the subscription form and the Italian distribution partners'list of each subfund are not included in the above mentioned restriction. The English version of the prospectus and the Italian version of the KID/KIID can be obtained for public sale or private placement (except for some of the funds, if applicable) pursuant to the Exam of the applicable laws in the relevant jurisdiction. HONG KONG: In Hong Kong, this material is intended for circulation to professional, institutional and/or qualified investors only. Any person in receipt of this material is not allowed to distribute in accordance with the applicable laws in the relevant gursuant to the Financial Instruments and Exchange Law (the FIEL). Therefore, none of the Shares of the funds mentioned herein may be solicited in Japan nor communicate to residents in Japan. T