# GAM Star Global Equity Ordinary Hdg GBP Acc

Marketing Material - Data as of 28.02.2025 NAV per share GBP 10.6648

# **Fund description**

### Investment objective and overview

The investment objective of the Fund is to provide capital appreciation. The Fund seeks to achieve this objective primarily through investment in quoted equity securities (e.g. shares) worldwide with up to 40% of net assets invested in Emerging Markets.

The Fund invests in a broadly diversified equity universe and seeks opportunities for returns wherever they exist

The objective is to identify the potential investments that, in the Investment manager's opinion, are attractive and could generate positive

A highly qualified and experienced management team actively manages the Fund on the basis of a fundamental valuation approach.

#### Risk factors

Capital at Risk: All financial investments involve an element of risk. Therefore, the value of the investment and the income from it will vary and the initial investment amount cannot be guaranteed.

Currency Risk - Non Base Currency Share Class: Non-base currency share classes may or may not be hedged to the base currency of the Fund. Changes in exchange rates will have an impact on the value of shares in the Fund which are not denominated in the base currency. Where hedging strategies are employed, they may not be fully effective.

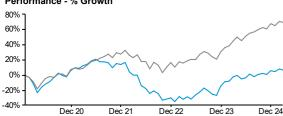
Equity: Investments in equities (directly or indirectly via derivatives) may be subject to significant fluctuations in value.

Special Country Risk / China: Changes in China's political, social or economic policies may significantly affect the value of the Fund's investments. China's tax law is also applied under policies that may change without notice and with retrospective effect.

List Not Exhaustive: This list of risk factors is not exhaustive. Please refer to the relevant Fund's prospectus

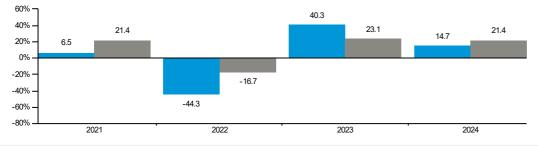
## **Fund performance**

Performance in %		Cumulative									Annualised		
	YTD	1M	3M	6M	1Y	2Y	3Y	5Y	Since launch	3Y	5Y	Since launch	
Fund	1.84	-1.28	0.74	5.56	9.06	56.36	6.60	19.37	6.65	2.15	3.60	1.27	
Benchmark	2.64	-0.71	1.05	6.02	16.90	46.41	37.97	85.35	69.79	11.32	13.12	10.92	
Rolling performance	e												
Feb - Feb (%)		2020 - 2021		2021 - 2022		2022 - 2023		2023 - 2024		2024 - 2025			
Fund			25.79		-10.98		-31.83		43.38		9.06		
Benchmark			18.	.75		13.13		-5.76		25.24		16.90	
Performance - % Growth						Fund s	tatistics*						
<sup>80%</sup> 7						_	Statistic				Fund I	Benchmark	





# Calendar year performance in %



# Risk profile



Investments

### **Fund facts**

Fund management company: Bridge Fund Management Limited Investment management company: GAM

International Management Limited
Fund managed by: Paul Markham Legal structure: PLC (IE)

Domicile: Ireland

Benchmark: MSCI AC World Hedged in GBP Net TR

IA Sector: Global Inception date of the fund: 03.05.1983 Inception date of the class: 22.01.2020 Total fund assets: GBP 41.12 m

Base currency of the class: GBP
Currency hedging: hedged against base currency Min investment of the class: GBP 6,000

Dealing day: Daily Subscriptions (Cut off): Daily (12:00 GMT)
Redemptions (Cut off): Daily (12:00 GMT)

Investment manager and sponsor fees: 1.35% Please see the current fund prospectus for further details on fees and charges Ongoing charge: 1.91%, 31.12.2024 ISIN: IE00BJQX3F14

Bloomberg: GAMWOGA ID SEDOL: BJQX3F1 Valoren: 51697918 WKN: A2PXKB

Data sources: RIMES, Bloomberg

# **Contact details**

Bridge Fund Management Limited Percy Exchange, 8/34 Percy Place, Dublin 4, D04 P5K3, Ireland Tel: +353 (0)1 6093927

Dealing +353 (0)1 6093974 Freephone: 0800 919 927 (UK only)

For updates on this fund see www.gam.com. Access may be subject to certain restrictions.

# Key to charts and tables:

Fund: GAM Star Global Equity Ordinary Hdg GBP Acc Benchmark: MSCI AC World Hedged in GBP Net TR

Past performance is not an indicator of future performance and current or future trends. The performance values refer to the net asset value and are calculated without the commission and costs incurred on issue, redemption or swapping (e.g. transaction and custody costs of the investor). The fund does not include the security of capital which is characteristic of a deposit with a bank or building society. The indications are based on figures denominated in GBP. If this currency is different from the currency of the country in which the investor is resident, the return may increase or decrease as a result of currency fluctuations. Indices cannot be purchased directly

Before subscribing, please read the prospectus and the KID/KIID which are available at www.gam.com or from your distributor.

With effect from 25.09.2024, the fund name changed from GAM Star Worldwide Equity to GAM Star Global Equity Benchmark: Until 25.09.2024 MSCI World Gross Total Return. The Fund inception date shown is that of GAM Worldwide

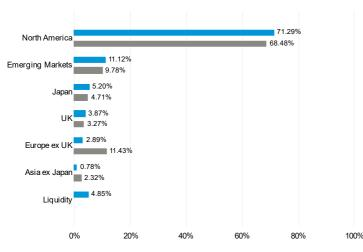


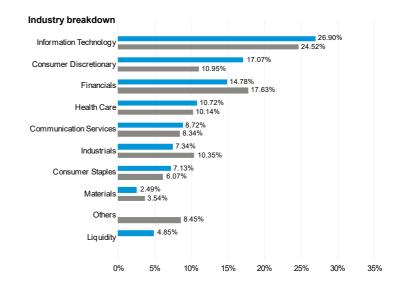
#### Asset allocation

#### Top 10 holdings

Name	% of Fund
Amazon.com Inc	6.11
Microsoft Corp	5.54
Apple Inc	4.67
Alphabet Inc	4.16
JPMorgan Chase & Co	3.98
SharkNinja Inc	3.55
Taiwan Semiconductor Manufacturing Co Ltd (ADR)	3.53
Visa Inc	3.43
Regions Financial Corp	3.24
Sony Group Corp	3.24
Total	41.45

# Geographic breakdown





Key to charts and tables:

Fund: GAM Star Global Equity Ordinary Hdg GBP Acc Benchmark: MSCI AC World Hedged in GBP Net TR

Allocations and holdings are subject to change. Geographic breakdown is classified using Global Equity Region. Past performance is not an indicator of future performance and current or future trends.

# Glossary

Ongoing charge: the ongoing charge is a measure of the annual expenses incurred by a fund and is expressed as a percentage. It allows an accurate comparison of the costs of funds from different companies to be made.

companies to be made.

Risk rating: The summary risk indicator is a combination of a market risk measure and credit risk measure. The market risk measure is based on an annualized volatility measure, calculated over the last 5 years of history if available. Where 5 years' performance history is not available the data is supplemented by proxy fund, benchmark data or a simulated historical series as appropriate. This profile is determined using historical data, as such may not be a reliable indication for the future risk profile. The credit risk measure is assessing credit and concentration risk within the portfolio. The indicators are not guaranteed and may shift over time. The lowest category does not mean 'risk free'.

# Important legal information

Source: GAM, unless otherwise stated. (Where applicable and, unless otherwise noted, performance is shown net of fees, on a NAV to NAV basis). GAM has not independently verified the information from other sources and GAM gives no assurance, expressed or implied, as to whether such information is accurate, true or competer. This document is not intended for distribution to or use by persons or entities with nationality of or with their residence, dornical or registered office in a State or Country in which such distribution, publication, making available or use is contrary to laws or other registrate of flow as or other registrate of flow as or other registrate. The possibility for the further use of fund descriptions contained in this document lies solely with the intermediary. Nothing contained herein constitutes investment, legal, tax or other advice, nor is it to be solely relied on in making an investment or other decision. This document qualifies as an asketing material. The views expressed herein an investment constitutes investment, legal, tax or other advice, nor is it to be solely relied on in making an investment or other decision. This document is an analysis of fundamental and the price of shares may go down as well as up and the price will depend on fluctuations in financial an arkets outside GAM's control. As a result an investor may not get back the amount invested. Past performance is not indicative of future performance and reference to a security is not a recommendation to buy or sell that security. Allocations and holdings are subject to change. This document is a mere advice of future performance and transplants of the subject of the security of the price of shares or units and as service in the subject of the security of the price of shares or units is sused on the back of the price of shares or units is sused on the back of the price of shares or units is sused on the back of the price of shares or units is sused on the basis of the current fund prospectus. Shares of the furth back of the



English version of the prospectus and the Swedish version of the KID/KIID can be obtained free of charge from the Paying Agent MFEX Mutual Funds Exchange AB, Linnégatan 9-11, SE-114 47 Stockholm or on the internet at www.gam.com. UK: As far as UCITS domiciled in Ireland described herein are recognised schemes under section 264 of the Financial Services and Markets Act 2000: Copies of the legal documents can be obtained in English, free of charge, from the Facilities Agent GAM Sterling Management Limited, 8 Finsbury Circus, London EC2M 7GB (authorised and regulated by the FCA) or on the internet at www.gam.com. Investments in the funds are not protected by the Financial Services Compensation Scheme. ITALY: This document is destined exclusively for internal use by intermediaries appointed by GAM and/or institutional or qualified investors and shall not be passed on to third parties. Particularly, this document shall not be used as advertising material for public distribution or any other kind of public offering of the funds, their sub-funds or share categories. The Prospectus, the Key Information Document/Key Investor Information Document - KID/KIID, the annual, the semi-annual reports as well as the subscription form and the Italian distribution partners'list of each subfund are not included in the above mentioned restriction. The English version of the prospectus and the Italian version of the KID/KIID can be obtained, free of charge, on the internet at www.gam.com. ASIA PACIFIC: In other countries in Asia Pacific, this material should only be distributed in accordance with the applicable laws in the relevant jurisdiction. HONG KONG: In Hong Kong, this material is restricted to professional investors (as defined in the Securities and Futures Ordinance (Cap 571)) only. JAPAN: In Japan, the funds mentioned herein are not registered for public sale or private placement (except for some of the funds, if applicable) pursuant to the Law on Investment Trusts and Investment Companies and shall not be disclosed publical