GAM Star Worldwide Equity Ordinary GBP Inc

Marketing Material - Data as of 31.08.2024 NAV per share GBP 2.1298

Fund description

Investment objective and overview

The investment objective of the Fund is to provide capital appreciation. The Fund seeks to achieve this objective primarily through investment in quoted equity securities (e.g. shares) worldwide with up to 20% of net assets invested in Emerging Markets.

The Fund invests in a broadly diversified equity universe and seeks opportunities for returns wherever they exist

The objective is to identify the potential investments that, in the Investment manager's opinion, are attractive and could generate positive

A highly qualified and experienced management team actively manages the Fund on the basis of a fundamental valuation approach.

Risk factors

Capital at Risk: All financial investments involve an element of risk. Therefore, the value of the investment and the income from it will vary and the initial investment amount cannot be guaranteed.

Currency Risk - Non Base Currency Share Class: Non-base currency share classes may or may not be hedged to the base currency of the Fund. Changes in exchange rates will have an impact on the value of shares in the Fund which are not denominated in the base currency. Where hedging strategies are employed, they may not be fully effective.

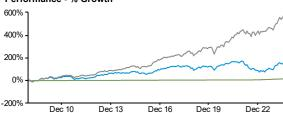
Equity: Investments in equities (directly or indirectly via derivatives) may be subject to significant fluctuations in value.

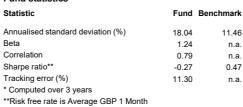
Special Country Risk / China: Changes in China's political, social or economic policies may significantly affect the value of the Fund's investments. China's tax law is also applied under policies that may change without notice and with retrospective effect.

List Not Exhaustive: This list of risk factors is not exhaustive. Please refer to the relevant Fund's prospectus

Fund performance

Performance in %					Cumulative					Annualised		
	YTD	1M	3M	6M	1Y	2Y	3Y	5Y	Since launch	3Y	5Y	Since launch
Fund	7.72	0.85	1.46	-0.27	24.05	21.70	-4.94	12.04	152.84	-1.67	2.30	6.07
Benchmark	13.57	0.35	3.34	6.77	20.52	28.61	29.80	75.76	579.86	9.08	11.93	12.95
Rolling performa	ance											
Aug - Aug (%)			2019 - 20	020	2020	- 2021	2	021 - 2022	20	22 - 2023	2	2023 - 2024
Fund			6	.07		11.12		-21.89		-1.90		24.05
Benchmark			6	.79		26.80		0.92		6.71		20.52
Performance - %	Growth						Fund s	tatistics*				
600%]						~	Statistic	:			Fund	Benchmark
400% -					~~~	~~	Annualis	ed standard	deviation (%	6)	18.04	11.46





Calendar year performance in %



Deposit Rate

Risk profile

Lower risk		Higher risk					
Typically lower rewards		Typically higher rewards					
1 2 3	4	5 6 7					

Fund facts

Fund management company: GAM Fund Management Limited

Investment management company: GAM International Management Limited
Fund managed by: Paul Markham Legal structure: PLC (IE)

Domicile: Ireland

Benchmark 2: Average GBP 1 Month Deposit Rate Return

IA Sector: Global Inception date of the fund: 03.05.1983 Inception date of the class: 08.12.2008 Total fund assets: GBP 12.71 m Base currency of the class: GBP Currency hedging: not hedged against base

currency
Min investment of the class: GBP 6,000

Dealing day: Daily Subscriptions (Cut off): Daily (12:00 GMT) Redemptions (Cut off): Daily (12:00 GMT) Investment manager and sponsor fees: 1.35% Please see the current fund prospectus for further details on fees and charges.

Ongoing charge: 1.95%, 31.12.2023 ISIN: IE00B0HF3G44 Bloomberg: GAMWGOI ID SEDOL: B0HF3G4

Valoren: 2462135 WKN: A0JJ2U

Data sources: RIMES, Bloomberg

Contact details

GAM Fund Management Limited Mayor Street.

IFSC, Dublin, Ireland Freephone: 0800 919 927 (UK only) Tel: +353 (0) 1 6093927 Fax: +353 (0) 1 6117941

For updates on this fund see www.gam.com. Access may be subject to certain restrictions.

Key to charts and tables:

Fund: GAM Star Worldwide Equity Ordinary GBP Inc Benchmark: Benchmark 2: Average GBP 1 Month Deposit Rate Return

Past performance is not an indicator of future performance and current or future trends. The performance values refer to the net asset value and are calculated without the commission and costs incurred on issue, redemption or swapping (e.g. transaction and custody costs of the investor). The fund does not include the security of capital which is characteristic of a deposit with a bank or building society. The indications are based on figures denominated in GBP. If this currency is different from the currency of the country in which the investor is resident, the return may increase or decrease as a result of currency fluctuations. Indices cannot be purchased directly

Before subscribing, please read the prospectus and the KID/KIID which are available at www.gam.com or from your distributor.


On the 04.04.2024 the fund manager changed from Kevin Kruczynski to Paul Markham. The Fund inception date shown is that of GAM Worldwide.

Investments

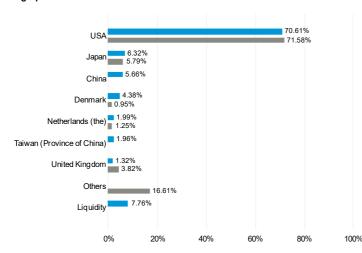


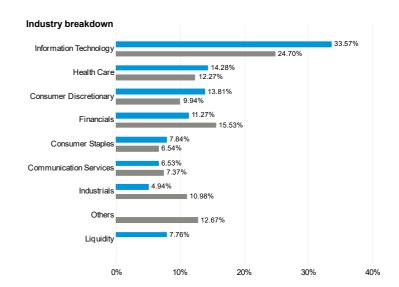
Asset allocation

Top 10 holdings



Geographic breakdown





Key to charts and tables:

Fund: GAM Star Worldwide Equity Ordinary GBP Inc Benchmark:

Allocations and holdings are subject to change. Geographic breakdown is classified using the MSCI country. Past performance is not an indicator of future performance and current or future trends

Glossary

Ongoing charge: the ongoing charge is a measure of the annual expenses incurred by a fund and is expressed as a percentage. It allows an accurate comparison of the costs of funds from different companies to be made.

companies to be made.

Risk rating: The summary risk indicator is a combination of a market risk measure and credit risk measure. The market risk measure is based on an annualized volatility measure, calculated over the last 5 years of history if available. Where 5 years' performance history is not available the data is supplemented by proxy fund, benchmark data or a simulated historical series as appropriate. This profile is determined using historical data, as such may not be a reliable indication for the future risk profile. The credit risk measure is assessing credit and concentration risk within the portfolio. The indicators are not guaranteed and may shift over time. The lowest category does not mean 'risk free'.

Important legal information

Sources CAM, unless otherwise stated, (Where applicable and, unless otherwise noted, performance is shown net of fees, on a NAV to NAV basis) CAM has not independently verified the information from other sources and GAM gives no assurance, expressed or implied, as to whether such information is accurate, true or complete. This document is not intended for distribution to or use by persons or entities with nationality of or with their residence, domicalle or registered office in a State of Country in which such distribution, publication, making available or use is contrary to laws or other regulations. The responsibility for the further use of four descriptions, contained in this document lies solely with its intermediary. Nothing contained herein contained in the contained in the solely with the intermediary. Nothing contained herein contained in the contained in the solely with the intermediary. Nothing contained herein contained in the contai



and the Swedish version of the KID/KIID can be obtained free of charge from the Paying Agent MFEX Mutual Funds Exchange AB, Linnégatan 9-11, SE-114 47 Stockholm or on the internet at www.gam.com. UK: As far as UCITS domiciled in Ireland described herein are recognised schemes under section 264 of the Financial Services and Markets Act 2000: Copies of the legal documents can be obtained in English, free of charge, from the Facilities Agent GAM Sterling Management Limited, 8 Finsbury Circus, London EC2M 7GB (authorised and regulated by the FCA) or on the internet at www.gam.com. Investments in the funds are not protected by the Financial Services Compensation Scheme. ITALY: This document is destined exclusively for internal use by intermediaries appointed by GAM and/or institutional or qualified investors and shall not be passed on to third parties. Particularly, this document shall not be used as advertising material for public distribution or any other kind of public offering of the funds, their sub-funds or share categories. The Prospectus, the Key Information Document/Key Investor Information Document - KID/KIID, the annual, the semi-annual reports as well as the subscription form and the Italian distribution partners' list of each subfund are not included in the above mentioned restriction. The English version of the prospectus and the Italian version of the KID/KIID can be obtained, free of charge, on the internet at www.gam.com. ASIA PACIFIC: In other countries in Asia Pacific, this material should only be distributed in accordance with the applicable laws in the relevant jurisdiction. HONG KONG: In Hong Kong, this material is restricted to professional investors (as defined in the Securities and Futures Ordinance (Cap 5711) only. JAPAN: In Japan, the funds mentioned herein are not registered for public sale or private placement (except for some of the funds, if applicable) pursuant to the Financial Instruments and Exchange Law (the FIEL). Therefore, none of the Shares of the funds mentioned herein may be