GAM Star Japan Leaders Ordinary USD Inc

Marketing Material - Data as of 31.08.2024

NAV per share USD 21.1548



Investment objective and overview

The investment objective of the Fund is to achieve capital appreciation. The Fund seeks to achieve this objective by investing primarily in quoted equity securities (e.g. shares) of companies which have principal offices in Japan.

Opportunities

The Fund invests in a broadly diversified equity universe and seeks opportunities for returns wherever they exist

The objective is to identify the potential investments that, in the Investment manager's opinion, are attractive and could generate positive opportunities for investors

The Fund gives access to an actively managed portfolio of Japanese equities

A highly qualified and experienced management team actively manages the Fund on the basis of a fundamental valuation approach.

Capital at Risk: All financial investments involve an element of risk. Therefore, the value of the investment and the income from it will vary and the initial investment amount cannot be guaranteed.

Concentration Risk: Concentration in a limited number of securities and industry sectors may result in more volatility than investing in broadly

Currency Risk - Non Base Currency Share Class: Non-base currency share classes may or may not be hedged to the base currency of the Fund. Changes in exchange rates will have an impact on the value of shares in the Fund which are not denominated in the base currency. Where hedging strategies are employed, they may not be fully effective.

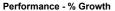
Equity: Investments in equities (directly or indirectly via derivatives) may be subject to significant fluctuations in value.

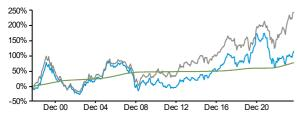
Single Country Risk: Investment in companies of a single country may be subject to greater political, social, economic and tax risks and may be volatile than investments in more broadly diversified funds. Local tax law may change retrospectively and without notice

List Not Exhaustive: This list of risk factors is not exhaustive. Please refer to the relevant Fund's prospectus

Fund performance

6				Cumula	itive				Aı	nnualised	
YTD	1M	3M	6M	1Y	2Y	3Y	5Y	Since launch	3Y	5Y	Since launch
7.59	3.50	8.57	6.55	13.46	16.52	-21.12	21.43	116.17	-7.60	3.96	3.00
12.34	0.34	5.75	5.43	18.97	38.26	12.36	47.52	244.44	3.96	8.08	4.85
nce											
		2019 - 20	20	2020	- 2021	2	021 - 2022	20	22 - 2023	20	23 - 2024
		28.	.26		20.03		-32.31		2.70		13.46
		9.	.88		19.49		-18.73		16.21		18.97
	7.59	YTD 1M 7.59 3.50 12.34 0.34	YTD 1M 3M 7.59 3.50 8.57 12.34 0.34 5.75 nce 2019 - 20 28	YTD 1M 3M 6M 7.59 3.50 8.57 6.55 12.34 0.34 5.75 5.43	YTD 1M 3M 6M 1Y 7.59 3.50 8.57 6.55 13.46 12.34 0.34 5.75 5.43 18.97 nce 2019 - 2020 2020 28.26	YTD 1M 3M 6M 1Y 2Y 7.59 3.50 8.57 6.55 13.46 16.52 12.34 0.34 5.75 5.43 18.97 38.26 nce 2019 - 2020 2020 - 2021 28.26 20.03	YTD 1M 3M 6M 1Y 2Y 3Y 7.59 3.50 8.57 6.55 13.46 16.52 -21.12 12.34 0.34 5.75 5.43 18.97 38.26 12.36 nce 2019 - 2020 2020 - 2021 2 28.26 20.03 2	YTD 1M 3M 6M 1Y 2Y 3Y 5Y 7.59 3.50 8.57 6.55 13.46 16.52 -21.12 21.43 12.34 0.34 5.75 5.43 18.97 38.26 12.36 47.52 nce 2019 - 2020 2020 - 2021 2021 - 2022 28.26 20.03 -32.31	YTD 1M 3M 6M 1Y 2Y 3Y 5Y Since launch 7.59 3.50 8.57 6.55 13.46 16.52 -21.12 21.43 116.17 12.34 0.34 5.75 5.43 18.97 38.26 12.36 47.52 244.44 nce 2019 - 2020 2020 - 2021 2021 - 2022 20 28.26 20.03 -32.31	YTD 1M 3M 6M 1Y 2Y 3Y 5Y Since launch 3Y 7.59 3.50 8.57 6.55 13.46 16.52 -21.12 21.43 116.17 -7.60 12.34 0.34 5.75 5.43 18.97 38.26 12.36 47.52 244.44 3.96 nce 2019 - 2020 2020 - 2021 2021 - 2022 2022 - 2023 28.26 20.03 -32.31 2.70	YTD 1M 3M 6M 1Y 2Y 3Y 5Y Since launch 3Y 5Y 7.59 3.50 8.57 6.55 13.46 16.52 -21.12 21.43 116.17 -7.60 3.96 12.34 0.34 5.75 5.43 18.97 38.26 12.36 47.52 244.44 3.96 8.08 nce 2019 - 2020 2020 - 2021 2021 - 2022 2022 - 2023 20 28.26 20.03 -32.31 2.70





Fund statistics

Statistic	Fund	Benchmark
Annualised standard deviation (%)	20.47	15.82
Beta	1.19	n.a.
Correlation	0.92	n.a.
Sharpe ratio**	-0.56	0.02
Tracking error (%)	8.46	n.a.
* Computed over 3 years		

**Risk free rate is Average USD 1 Month Deposit Rate

Calendar year performance in %



Risk profile



Investments

Fund facts

Fund management company: GAM Fund

Management Limited

Investment management company: GAM Investment Management (Switzerland) AG, GAM Japan Limited

Fund managed by: Ernst Glanzmann, Lukas

Knüppel

Legal structure: PLC (IE)
Domicile: Ireland

Benchmark: Tokyo Stock Exchange (TOPIX) 1st section in USD Gross Total Return

Benchmark 2: Average USD 1 Month Deposit Rate

IA Sector: Japan

Inception date of the fund: 04.03.1992 Inception date of the class: 03.08.1998 Total fund assets: USD 88.62 m Base currency of the class: USD Currency hedging: not hedged against base

currency Min investment of the class: USD 10,000

Dealing day: Daily Subscriptions (Cut off): Daily (Notice 1 BD 10:00 GMT)

Redemptions (Cut off): Daily (Notice 1 BD 10:00 Investment manager and sponsor fees: 1.35%

Please see the current fund prospectus for further details on fees and charges.

Ongoing charge: 1.66%, 31.12.2023 ISIN: IE0003006586 Bloomberg: GAMSTUI ID SEDOL: 0300658 Valoren: 924646 WKN: 988508

Data sources: RIMES, Bloomberg

Contact details

GAM Fund Management Limited Dockline, Mayor Street,

IFSC, Dublin, Ireland Freephone: 0800 919 927 (UK only) Tel: +353 (0) 1 6093927 Fax: +353 (0) 1 6117941

For updates on this fund see www.gam.com. Access may be subject to certain restrictions.

Key to charts and tables:

Fund: GAM Star Japan Leaders Ordinary USD Inc Benchmark: Tokyo Stock Exchange (TOPIX) 1st section in USD Gross Total Return Benchmark 2: Average USD 1 Month Deposit Rate Return

Past performance is not an indicator of future performance and current or future trends. The performance values refer to the net asset value and are calculated without the commission and costs incurred on issue, redemption or swapping (e.g. transaction and custody costs of the investor). The fund does not include the security of capital which is characteristic of a deposit with a bank or building society. The indications are based on figures denominated in USD. If this currency is different from the currency of the country in which the investor is resident, the return may increase or decrease as a result of currency fluctuations. Indices cannot be purchased directly

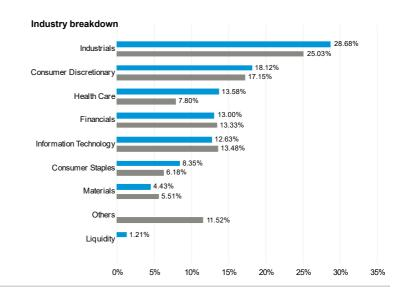
Before subscribing, please read the prospectus and the KID/KIID which are available at www.gam.com or from your distributor.



Asset allocation

Top 10 holdings

Name	% of Fund
Nitori Holdings Co Ltd	5.54
Obic Co Ltd	5.24
Asahi Intecc Co Ltd	5.05
Makita Corp	4.82
Shimano Inc	4.70
Sysmex Corp	4.69
Recruit Holdings Co Ltd	4.53
ORIX Corp	4.46
Shin-Etsu Chemical Co Ltd	4.43
GMO Payment Gateway Inc	4.30
Total	47.76



Key to charts and tables:

Fund: GAM Star Japan Leaders Ordinary USD Inc Benchmark: Tokyo Stock Exchange (TOPIX) 1st section in USD Gross Total Return

Allocations and holdings are subject to change. Past performance is not an indicator of future performance and current or future trends.

Glossary

Ongoing charge: the ongoing charge is a measure of the annual expenses incurred by a fund and is expressed as a percentage. It allows an accurate comparison of the costs of funds from different companies to be made.

Risk rating: The summary risk indicator is a combination of a market risk measure and credit risk measure. The market risk measure is based on an annualized volatility measure, calculated over the last 5 years of history if available. Where 5 years' performance history is not available the data is supplemented by proxy fund, benchmark data or a simulated historical series as appropriate. This profile is determined using historical data, as such may not be a reliable indication for the future risk profile. The credit risk measure is assessing credit and concentration risk within the portfolio. The indicators are not guaranteed and may shift over time. The lowest category does not mean 'risk free'.

Important legal information

Source: GAM, unless otherwise stated. (Where applicable and, unless otherwise noted, performance is shown net of fees, on a NAV to NAV basis). GAM has not independently verified the information from other sources and GAM gives no assurance, expressed or implied, as to whether such information is accurate, true or complete. This document is not intended for distribution to or use by persons or entities with nationality of or with their residence, domicile or registered office in a State or Country in which such distribution, publication, making available or use is contrary to laws or other regulations. The responsibility for the further use of fund descriptions contained in this document lies solely with the intermediary. Nothing contained herein constitutes investment, legal, tax or other advice, nor is it to be solely relied on in making an investment or other decision. This document qualifies as marketing material. The views expressed herein are those of the manager at the time and are subject to change. The price of shares may go down as well as up and the price will depend on fluctuations in financial markets outside GAM's control. As a result an investor may not get back the amount invested. Past performance is not Indicative of future performance and reference to a security is not a recommendation to buy or sell that security. Allocations and holdings are subject to change. This document is a mere advertisement and not an invitation to invest in any GAM product or strategy. Investments should only be made after a thorough reading of the current prospectus, the collective investment agreement advertisement and not an invitation to invest in any GAM product or strategy. Investments should only be made after a thorough reading of the current prospectus, the collective investment agreement (contractual funds), the articles of association/investment regulations/company agreement (corporate funds), the Key Information Document/Key Investor Information Document (KID/KIID, BIB or similar) and the current annual and semi-annual reports (the legal documents), as well as after consulting an independent finance and tax specialist. The legal documents can be obtained in hard copy and free of charge from the addresses indicated below. Some of the sub-funds may not be registered for sale in all jurisdictions. Therefore, no active marketing must be carried out for them. Subscriptions will only be received and shares or units issued on the basis of the current fund prospectus. Shares of the fund have not been registered under the US Securities Act of 1933, as amended (the "Securities Act") and the fund is not registered under the US Investment Company Act of 1940, as amended (the "Company Act"). Accordingly, such shares may not be offered, sold or distributed in the United States or to US persons unless an exemption from registration under the Securities Act and the Company Act is available. In addition, certain GAM products are closed to all US investors. This material/presentation mentions one or several sub-funds of GAM Star Fund p.l.c., registered office at Dockline, Mayor Street, IFSC, Dublin, Ireland, an umbrella investment company with variable capital and segregated liability between the sub-funds, in accordance with the large explanation of the sub-funds o incorporated under the laws of Ireland and authorised by the Central Bank of Ireland (CBI) as a UCITS Fund in accordance with the Directive 2009/65/EC. Management Company is GAM Fund Management Limited, Dockline, Mayor Street, IFSC, Dublin, Ireland. SWITZERLAND: The legal documents in German can be obtained free of charge, from the Swiss Representative: Carne Global Fund Managers (Schweiz) AG, Beethovenstrasse 48, CH-8002 Zurich or on the internet at www.gam.com. Paying Agent is State Street Bank International GmbH, Munich, Zurich Branch, Beethovenstrasse 19, CH-8027 Zurich.

GERMANY: The legal documents in English and the KID/KIID in German can be obtained free of charge, from the information agent GAM (Luxembourg) S.A. - Zweigniederlassung Deutschland, Bockenheimer Landstr. 51-53 60325 Frankfurt am Main or on the internet at www.funds.gam.com. Paying Agent is DekaBank Deutsche Girozentrale, Hahnstrasse 55, D-60528 Frankfurt am Main. AUSTRIA: The legal documents in English and the KID/KIID in German can be obtained free of charge, from the Paying Agent in Austria, Erste Bank der oesterreichischen Sparkassen AG, Graben 21, A-1010 Vienna or on the internet at www.gam.com. BULGARIA: The English version of the prospectus and the Bulgarian version of the KID/KIID can be obtained, free of charge, on the internet at www.gam.com. DENMARK: This document is destined exclusively for professional or institutional investors in Denmark and shall not be passed on to third parties. Particularly, this document shall not be used as advertising material for distribution to retail investors or any other kind of public offering of the funds, their sub-funds or share categories. The English version of the prospectus, the articles of association and the most recent published annual- and semi-annual report, as well as the Danish version of the KID/KIID, can be obtained free of charge on the internet at www.gam.com. FINLAND: The English version of the prospectus and the Finnish version of the KID/KIID can be obtained, free of charge, on the internet at www.gam.com. FRANCE: The prospectus, the annual report and the most recent half-yearly report in English and the KID/KIID in French can be obtained free of charge from the centralising agent in France, CACEIS Bank, 1-3, place Valhubert - 75013 Paris or on the internet at www.gam.com. IRELAND: The legal documents in English can be obtained free of charge from the Management Company GAM Fund Management Limited, Dockline, Mayor Street, IFSC, Dublin or on the internet at www.gam.com. LIECHTENSTEIN: The legal documents in English and the KID/KIID in German can be obtained free of charge, from the representative and paying agent Liechtenstein LGT Bank AG, Herrengasse 12, FL-9490 Vaduz or on the internet at www.gam.com. LUXEMBOURG: The legal documents in English can be obtained free of charge, from the Paying Agent in Luxembourg J.P. Morgan Bank Luxembourg S.A., 6, route de Trèves, L-2633, www.gam.com. LUXEMBOURG: The legal documents in English can be obtained free of charge, from the Paying Agent in Luxembourg J.P. Morgan Bank Luxembourg S.A. 6, route de Trèves, L-2633, Senningerberg or on the internet at www.gam.com. NETHERLANDS: The English version of the prospectus and the Dutch version of the KID/KIID can be obtained free of charge on the internet at www.gam.com. NORWAY: The English version of the prospectus and the Portuguese version of the KID/KIID can be obtained free of charge, on the internet at www.gam.com. SPAIN: The legal documents in English and the KID/KIID can be obtained free of charge from the representative in Spain, ATL 12 Capital Inversions A.V., S.A., Montalbán 9, 28014 Madrid or on the internet at www.gam.com. SWEDEN: The English version of the prospectus and the Swedish version of the KID/KIID can be obtained free of charge from the Paying Agent MFEX Mutual Funds Exchange AB, Linnégatan 9-11, SE-114 47 Stockholm or on the internet at www.gam.com. UK: As far as UCITS domiciled in Ireland described herein are recognised schemes under section 264 of the Financial Services and Markets Act 2000: Copies of the legal documents can be obtained free of charge, from the Facilities Agent GAM Sterling Management Limited, 8 Finsbury Circus, London EC2M 7GB (authorised and regulated by the FCA) or on the internet at www.gam.com. Investments in the funds are not protected by the Financial Services Compensation Scheme. ITALY: This document is destined exclusively for internal use by intermediaries appointed by GAM and/or institutional or qualified investors and shall not be passed on to third parties. Particularly, this document shall not be used as advertising material for public distribution or any other kind of public offering of the funds, their sub-funds or share categories. The Prospectus, the Key Information Document/Key Investor Information Document KID/KIID the annual, the semi-annual reports as well as the subscription form and the Italian distribution share categories. The Prospectus, the Key Information Document/Key Investor Information Document - KID/KIID, the annual, the semi-annual reports as well as the subscription form and the Italian distribution partners'list of each subfund are not included in the above mentioned restriction. The English version of the prospectus and the Italian version of the KID/KIID can be obtained, free of charge, on the internet at www.gam.com. ASIA PACIFIC: In other countries in Asia Pacific, this material should only be distributed in accordance with the applicable laws in the relevant jurisdiction. HONG KONG: In Hong Kong, this material is restricted to professional investors (as defined in the Securities and Futures Ordinance (Cap 571)) only. JAPAN: In Japan, the funds mentioned herein are not registered for public sale or private placement (except for some of the funds, if applicable) pursuant to the Law on Investment Trusts and Investment Companies and shall not be disclosed publicly pursuant to the Financial Instruments and Exchange Law (the FIEL). Therefore, none of the Shares of the funds mentioned herein may be solicited in Japan or to residents in Japan. This material is intended for circulation to professional, institutional and/or qualified investors only. Any person in receipt of this material is not allowed to distribute it to residents in Japan nor communicate to residents in Japan about the funds mentioned herein. SINGAPORE: In Singapore, this material is limited to institutional investors (as defined in the Securities and Futures Act (Cap.289)) ('SFA') only and does not constitute to an offer to subscribe for shares in any of the funds mentioned herein. OR for restricted recognized schemes: In Singapore, shares of the fund may only be offered to institutional and accredited investors (as defined in the Securities and Futures Act (Cap.289)) ('SFA') and this material is limited to the investors in those categories. Within the UK, this material has been issued and approved by GAM London Ltd, 8 Finsbury Circus, London EC2M 7GB, authorised and regulated by the Financial Conduct Authority. The Management Company may decide to terminate the marketing arrangements made for the fund(s) in accordance with Article 93a of Directive 2009/65/EC / Article 32a of Directive 2011/61/EU (as applicable). A summary of shareholder rights can be obtained, free of charge, on the internet: www.gam.com/en/policies-and-disclosures