# GAM Star European Equity Ordinary Hdg USD Inc

Marketing Material - Data as of 31.08.2024 NAV per share USD 16.3718

## **Fund description**

#### Investment objective and overview

The investment objective of the Fund is to achieve capital appreciation. The Fund seeks to achieve this objective by investing primarily in quoted equity securities (e.g. shares) issued by companies with principal offices in the EU, Iceland, Norway, Russia, Switzerland and Turkey

#### Opportunities

The Fund invests in a broadly diversified equity universe and seeks opportunities for returns wherever they exist

The objective is to identify the potential investments that, in the Investment manager's opinion, are attractive and could generate positive

A highly qualified and experienced management team actively manages the Fund on the basis of a fundamental valuation approach.

#### Risk factors

Capital at Risk: All financial investments involve an element of risk. Therefore, the value of the investment and the income from it will vary and the initial investment amount cannot be guaranteed.

Currency Risk - Non Base Currency Share Class: Non-base currency share classes may or may not be hedged to the base currency of the Fund. Changes in exchange rates will have an impact on the value of shares in the Fund which are not denominated in the base currency. Where hedging strategies are employed, they may not be fully effective

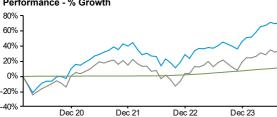
Cumulative

Equity: Investments in equities (directly or indirectly via derivatives) may be subject to significant fluctuations in value.

List Not Exhaustive: This list of risk factors is not exhaustive. Please refer to the relevant Fund's prospectus

#### **Fund performance** Performance in %

	YTD	1M	3M	6M	1Y	2Y	3Y	5Y	Since launch	3Y	5Y	Since launch
Fund	14.07	1.24	0.82	9.01	21.10	46.66	24.26	n.a.	72.92	7.51	n.a.	12.74
Benchmark	12.34	3.94	3.79	10.75	19.79	46.76	15.10	n.a.	40.20	4.80	n.a.	7.68
Rolling performance	e											
Aug - Aug (%)			2019 - 2020		2020 - 2021		2021 - 2022		2022 - 2023		2023 - 2024	
Fund		n.a.			39.70		-15.28	21.11			21.10	
Benchmark	n.a.		n.a.	29.18			-21.57		22.51	19.79		
Performance - % G	rowth						Fund st	atistics*				
80% <b>7</b>							Statistic				Fund E	Benchmark
60% -												

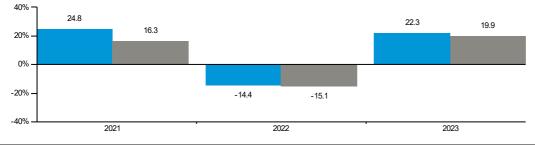




Annualised

\* Computed over 3 years \*\*Risk free rate is Average USD 1 Month Deposit Rate

## Calendar year performance in %



# Risk profile



#### **Fund facts**

Fund management company: GAM Fund Management Limited Investment management company: GAM International Management Limited

Fund managed by: Niall Gallagher, Christopher

Sellers, Chris Legg
Legal structure: PLC (IE)

Domicile: Ireland
Benchmark: MSCI Europe in USD Net Total Return Benchmark 2: Average USD 1 Month Deposit Rate Return

IA Sector: Europe Including UK Inception date of the fund: 01.02.1990 Inception date of the class: 06.02.2020 Total fund assets: USD 595.25 m

Base currency of the class: USD Currency hedging: hedged against base currency Min investment of the class: USD 10,000 Dealing day: Daily

Subscriptions (Cut off): Daily (12:00 GMT) Redemptions (Cut off): Daily (12:00 GMT) Investment manager and sponsor fees: 1.25%
Please see the current fund prospectus for further details on fees and charges. Ongoing charge: 1.48%, 31.12.2023 ISIN: IE00BKPHW218

Bloomberg: GSEOUHI ID SEDOL: BKPHW21 Valoren: 51640514 WKN: A2PY33

Data sources: RIMES, Bloomberg

#### **Contact details**

**GAM Fund Management Limited** 

Dockline. Mayor Street, IFSC, Dublin, Ireland

Freephone: 0800 919 927 (UK only) Tel: +353 (0) 1 6093927

Fax: +353 (0) 1 6117941

For updates on this fund see www.gam.com. Access may be subject to certain restrictions.

### Key to charts and tables:

Fund: GAM Star European Equity Ordinary Hdg USD Inc Benchmark: MSCI Europe in USD Net Total Return

Benchmark 2: Average USD 1 Month Deposit Rate Return

Past performance is not an indicator of future performance and current or future trends. The performance values refer to the net asset value and are calculated without the commission and costs incurred on issue, redemption or swapping (e.g. transaction and custody costs of the investor). The fund does not include the security of capital which is characteristic of a deposit with a bank or building society. The indications are based on figures denominated in USD. If this currency is different from the currency of the country in which the investor is resident, the return may increase or decrease as a result of currency fluctuations. Indices cannot be purchased directly

Before subscribing, please read the prospectus and the KID/KIID which are available at www.gam.com or from your distributor.



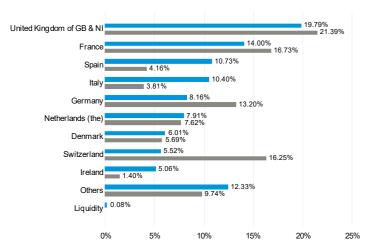


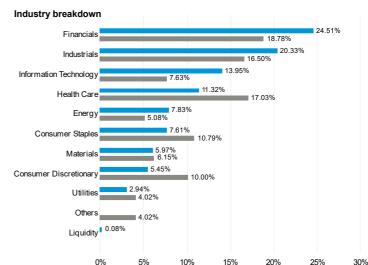
#### Asset allocation





#### Geographic breakdown





# Key to charts and tables:

Fund: GAM Star European Equity Ordinary Hdg USD Inc Benchmark: MSCI Europe in USD Net Total Return

Allocations and holdings are subject to change. Geographic breakdown is classified using country of domicile. Past performance is not an indicator of future performance and current or future trends.

## Glossary

Ongoing charge: the ongoing charge is a measure of the annual expenses incurred by a fund and is expressed as a percentage. It allows an accurate comparison of the costs of funds from different companies to be made.

companies to be made.

Risk rating: The summary risk indicator is a combination of a market risk measure and credit risk measure. The market risk measure is based on an annualized volatility measure, calculated over the last 5 years of history if available. Where 5 years' performance history is not available the data is supplemented by proxy fund, benchmark data or a simulated historical series as appropriate. This profile is determined using historical data, as such may not be a reliable indication for the future risk profile. The credit risk measure is assessing credit and concentration risk within the portfolio. The indicators are not guaranteed and may shift over time. The lowest category does not mean 'risk free'.

## Important legal information

Sources CAM, unless otherwise stated, (Where applicable and, unless otherwise noted, performance is shown net of fees, on a NAV to NAV basis) CAM has not independently verified the information from other sources and GAM gives no assurance, expressed or implied, as to whether such information is accurate, true or complete. This document is not intended for distribution to or use by persons or entities with nationality of or with their residence, domicalle or registered office in a State of Country in which such distribution, publication, making available or use is contrary to laws or other regulations. The responsibility for the further use of four descriptions, contained in this document lies solely with the intermediary. Nothing contained therein contained in the contained in the solely with the intermediary. Nothing contained herein contained in the contained in the solely with the intermediary. Nothing contained the residence of the contained in the containe



and the Swedish version of the KID/KIID can be obtained free of charge from the Paying Agent MFEX Mutual Funds Exchange AB, Linnégatan 9-11, SE-114 47 Stockholm or on the internet at www.gam.com. UK: As far as UCITS domiciled in Ireland described herein are recognised schemes under section 264 of the Financial Services and Markets Act 2000: Copies of the legal documents can be obtained in English, free of charge, from the Facilities Agent GAM Sterling Management Limited, 8 Finsbury Circus, London EC2M 7GB (authorised and regulated by the FCA) or on the internet at www.gam.com. Investments in the funds are not protected by the Financial Services Compensation Scheme. ITALY: This document is destined exclusively for internal use by intermediaries appointed by GAM and/or institutional or qualified investors and shall not be passed on to third parties. Particularly, this document shall not be used as advertising material for public distribution or any other kind of public offering of the funds, their sub-funds or share categories. The Prospectus, the Key Information Document/Key Investor Information Document - KID/KIID, the annual, the semi-annual reports as well as the subscription form and the Italian distribution partners' list of each subfund are not included in the above mentioned restriction. The English version of the prospectus and the Italian version of the KID/KIID can be obtained, free of charge, on the internet at www.gam.com. ASIA PACIFIC: In other countries in Asia Pacific, this material should only be distributed in accordance with the applicable laws in the relevant jurisdiction. HONG KONG: In Hong Kong, this material is restricted to professional investors (as defined in the Securities and Futures Ordinance (Cap 5711) only. JAPAN: In Japan, the funds mentioned herein are not registered for public sale or private placement (except for some of the funds, if applicable) pursuant to the Financial Instruments and Exchange Law (the FIEL). Therefore, none of the Shares of the funds mentioned herein may be