GAM Star Fund p.l.c. GAM Star European Equity Ordinary USD Acc

Marketing Material - Data as of 31.12.2024

NAV per share USD 41.2885

Fund description

Investment objective and overview

The investment objective of the Fund is to achieve capital appreciation. The Fund seeks to achieve this objective by investing primarily in quoted equity securities (e.g. shares) issued by companies with principal offices in the EU, Iceland, Norway, Russia, Switzerland and Turkey

Opportunities

The Fund invests in a broadly diversified equity universe and seeks opportunities for returns wherever they exist

The objective is to identify the potential investments that, in the Investment manager's opinion, are attractive and could generate positive opportunities for investors. A highly qualified and experienced management team actively manages the Fund on the basis of a fundamental valuation approach.

Risk factors

Capital at Risk: All financial investments involve an element of risk. Therefore, the value of the investment and the income from it will vary and the initial investment amount cannot be guaranteed.

Currency Risk - Non Base Currency Share Class: Non-base currency share classes may or may not be hedged to the base currency of the Fund. Changes in exchange rates will have an impact on the value of shares in the Fund which are not denominated in the base currency. Where hedging Equity: Investments in equities (directly or indirectly via derivatives) may be subject to significant fluctuations in value.

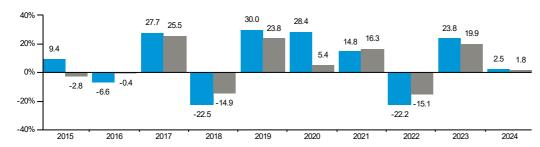
List Not Exhaustive: This list of risk factors is not exhaustive. Please refer to the relevant Fund's prospectus

Fund porfe

Fund perfor	mance											
Performance in % Cumulative								Annualised				
	YTD	1M	3M	6M	1Y	2Y	3Y	5Y	Since launch	3Y	5Y	Since launch
Fund	2.50	-3.12	-9.46	-4.98	2.50	26.88	-1.24	45.61	312.89	-0.42	7.80	6.97
Benchmark	1.79	-2.44	-9.74	-3.80	1.79	22.03	3.66	27.04	221.31	1.20	4.90	5.70
Rolling perfor	mance											
Dec - Dec (%)		2019 - 2020			2020 - 2021		2021 - 2022		2022 - 2023		2023 - 2024	
Fund			28	.43		14.81	-22.17			23.79		2.50
Benchmark			5	.38		16.30		-15.06		19.89		1.79
Performance - % Growth							Fund statistics*					
400% J							Statistic	:			Fund	Benchmark
300% -	m wh				M	Annualised standard deviation (%)				19.27	17.74	
200% -				a a manine			Beta			1.06	n.a.	
		~	mart	mart	/ W.		Correlati				0.98	n.a.
100% -	~~~~~~~~~~~~~~~~~~~~~~~~~~~~~~~~~~~~~~~	a low	~~~~	4. V.			Sharpe r				-0.23	-0.16
0%						Tracking error (%)			4.21	n.a.		
070	·						* Compu	ited over 3 y	ears			
-100% Dec 04	Dec 08	Dec 12	Dec 16	Dec	20	Dec 24	**Risk fre Deposit		erage USD ²	1 Month		

Dec 24 Deposit Rate

Calendar year performance in %



Key to charts and tables:

Fund: GAM Star European Equity Ordinary USD Acc Benchmark: MSCI Europe in USD Net Total Return Benchmark 2: Average USD 1 Month Deposit Rate Return

Past performance is not an indicator of future performance and current or future trends. The performance values refer to the net asset value and are calculated without the commission and costs incurred on issue, redemption or swapping (e.g. transaction and custody costs of the investor). The fund does not include the security of capital which is characteristic of a deposit with a bank or building society. The indications are based on figures denominated in USD. If this currency is different from the currency of the country in which the investor is resident, the return may increase or decrease as a result of currency fluctuations. Indices cannot be purchased directly

Before subscribing, please read the prospectus and the KID/KIID which are available at www.gam.com or from your distributor.

The Fund inception date shown is that of GAM (CH) Europe. Benchmark: Until 01.11.2016 MSCI Europe Index.

Investments

Risk profile Lower risk



Fund facts

Fund management company: Bridge Fund Management Limited Investment management company: GAM International Management Limited Fund managed by: Niall Gallagher, Christopher Sellers, Chris Legg Legal structure: PLC (IE) Domicile: Ireland Benchmark: MSCI Europe in USD Net Total Return Benchmark 2: Average USD 1 Month Deposit Rate Return IA Sector: Europe Including UK Inception date of the fund: 01.02.1990 Inception date of the class: 17.12.2003 Total fund assets: USD 422.39 m Base currency of the class: USD Currency hedging: not hedged against base currency Min investment of the class: USD 10,000 Dealing day: Daily Subscriptions (Cut off): Daily (12:00 GMT) Redemptions (Cut off): Daily (12:00 GMT) Investment manager and sponsor fees: 1.25% Please see the current fund prospectus for further details on fees and charges. Ongoing charge: 1.49%, 30.06.2024 ISIN: IE0005616481 Bloomberg: GAMSEAD ID SEDOL: B8L2SK6 Valoren: 995421 WKN: A0BLVC Data sources: RIMES, Bloomberg

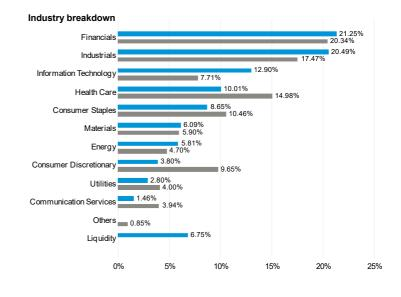
Contact details

Bridge Fund Management Limited Percy Exchange, 8/34 Percy Place Dublin 4, D04 P5K3, Ireland Tel: +353 (0)1 6093927 Dealing +353 (0)1 6093974 Freephone: 0800 919 927 (UK only)

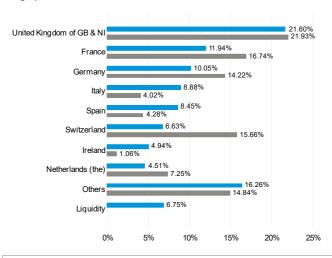
For updates on this fund see www.gam.com. Access may be subject to certain restrictions

Asset allocation

Top 10 holdings				
Name	% of Fund			
Novo Nordisk A/S	4.48			
SAP SE	3.98			
Haleon PLC	3.84			
Industria de Diseno Textil SA	3.80			
London Stock Exchange Group PLC	3.57			
Linde PLC	3.53			
Infineon Technologies AG	3.17			
Cie de Saint-Gobain SA	3.05			
Shell PLC	3.05			
AstraZeneca PLC	2.96			
Total	35.43			



Geographic breakdown



Key to charts and tables:

Fund: GAM Star European Equity Ordinary USD Acc Benchmark: MSCI Europe in USD Net Total Return

Allocations and holdings are subject to change. Geographic breakdown is classified using country of domicile. Past performance is not an indicator of future performance and current or future trends.

Glossary

Ongoing charge: the ongoing charge is a measure of the annual expenses incurred by a fund and is expressed as a percentage. It allows an accurate comparison of the costs of funds from different companies to be made.

30%

companies to be made. **Risk rating:** The summary risk indicator is a combination of a market risk measure and credit risk measure. The market risk measure is based on an annualized volatility measure, calculated over the last 5 years of history if available. Where 5 years' performance history is not available the data is supplemented by proxy fund, benchmark data or a simulated historical series as appropriate. This profile is determined using historical data, as such may not be a reliable indication for the future risk profile. The credit risk measure is assessing credit and concentration risk within the portfolio. The indicators are not guaranteed and may shift over time. The lowest category does not mean 'risk free'.

Important legal information

Source: GAM, unless otherwise stated. (Where applicable and, unless otherwise noted, performance is shown net of fees, on a NAV to NAV basis) GAM has not independently verified the information from other sources and GAM gives no assurance, expressed or implied, as to whither such information is accurate, true or complete. This document is not intended for distribution to use by persons or entities with in antionality of or other descriptions contained in this document lies solely with the intermediary. Nothing contained herein constitutes investment, legal, tax or other advice, nor is it to be solely relied on in making an investment or other descriptions contained in this document lies solely with due intermediary. Nothing contained herein constitutes investment, legal, tax or other advice, nor is it to be solely relied on in making an investment or other descriptions contained in this document lies solely with due intermediary. Sole and the superiod is the advice, nor is it to be solely relied on inmaking an investment or other descriptions contained. Past performance is not intervely into a superiod is a present distribution, public advice and the superiod is and holdings are subject to change. This document is a mere advice into the arrive of the arrive and a superiod is the advice performance is not intervely and the company tax of the advice. The advice and the superiod is the advice of association/investment regulations/company agreement (corporate lunds), the Key information Document (Key Information Document (Key Information Document (Key Information and the company Act of 1940), as amended (the "Securities Act of 1933), as amended (the "Securities Act of 1933), as amended (the "Securities Act of 1934), as amended

GAM Investments

English version of the prospectus and the Swedish version of the KID/KIID can be obtained free of charge from the Paying Agent MFEX Mutual Funds Exchange AB, Linnégatan 9-11, SE-114 47 Stockholm or on the internet at www.gam.com. UK: As far as UCITS domiciled in Ireland described herein are recognised schemes under section 264 of the Financial Services and Markets Act 2000: Copies of the legal documents can be obtained in English, free of charge, from the Facilities Agent GAM Sterling Management Limited, 8 Finsbury Circus, London EC2M 7GB (authorised and regulated by the FCA) or on the internet at www.gam.com. Investments in the funds are not protected by the Financial Services Compensation Scheme. ITALY: This document is destined exclusively for internal use by intermediaries appointed by GAM and/or institutional or qualified investors and shall not be passed on to third parties. Particularly, this document shall not be used as advertising material for public distribution or any other kind of public offering of the funds, their sub-funds or share categories. The Prospectus, the Key Information Document/Key Investor Information Document - KID/KIID, the annual, the semi-annual reports as well as the subscription form and the Italian distribution partners'list of each subfund are not included in the above mentioned restriction. The English version of the prospectus and the Italian version of the KID/KIID can be obtained for public sale or private placement (except for some of the funds, if applicable) pursuant to the Exam of the applicable laws in the relevant jurisdiction. HONG KONG: In Hong Kong, this material is intended for circulation to professional, institutional and/or qualified investors only. Any person in receipt of this material is not allowed to distribute in accordance with the applicable laws in the relevant gursuant to the Financial Instruments and Exchange Law (the FIEL). Therefore, none of the Shares of the funds mentioned herein may be solicited in Japan nor communicate to residents in Japan. T