GAM Star European Equity Ordinary EUR Inc

Marketing Material - Data as of 31.12.2024 NAV per share EUR 534.1697

Fund description

Investment objective and overview

The investment objective of the Fund is to achieve capital appreciation. The Fund seeks to achieve this objective by investing primarily in quoted equity securities (e.g. shares) issued by companies with principal offices in the EU, Iceland, Norway, Russia, Switzerland and Turkey

Opportunities

The Fund invests in a broadly diversified equity universe and seeks opportunities for returns wherever they exist

The objective is to identify the potential investments that, in the Investment manager's opinion, are attractive and could generate positive

A highly qualified and experienced management team actively manages the Fund on the basis of a fundamental valuation approach.

Risk factors

Capital at Risk: All financial investments involve an element of risk. Therefore, the value of the investment and the income from it will vary and the initial investment amount cannot be guaranteed.

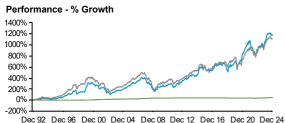
Currency Risk - Non Base Currency Share Class: Non-base currency share classes may or may not be hedged to the base currency of the Fund. Changes in exchange rates will have an impact on the value of shares in the Fund which are not denominated in the base currency. Where hedging strategies are employed, they may not be fully effective.

Equity: Investments in equities (directly or indirectly via derivatives) may be subject to significant fluctuations in value

List Not Exhaustive: This list of risk factors is not exhaustive. Please refer to the relevant Fund's prospectus

Fund performance

Performance in %		Cumulative							A	Annualised		
	YTD	1M	3M	6M	1Y	2Y	3Y	5Y	Since launch	3Y	5Y	Since launch
Fund	9.38	-1.17	-2.40	-1.63	9.38	30.82	8.48	57.89	1,180.26	2.75	9.55	8.23
Benchmark	8.59	-0.49	-2.72	-0.43	8.59	25.78	13.84	37.71	1,113.25	4.41	6.60	8.05
Rolling performan	nce											
Dec - Dec (%)		2019 - 2020		2020 - 2021		2021 - 2022		2	2022 - 2023		2023 - 2024	
Fund			17	.82		23.53		-17.08		19.60		9.38
Benchmark			-3	.32		25.13		-9.49	1	15.83		8.59
Fund			17	.82	2020	23.53	2	-17.08	_	19.60	20	9.38

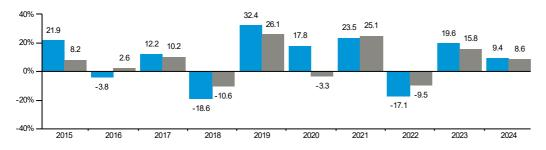


Fund statistics*

Statistic	Fund	Benchmark
Annualised standard deviation (%)	14.72	12.94
Beta	1.09	n.a.
Correlation	0.96	n.a.
Sharpe ratio**	0.02	0.15
Tracking error (%)	4.20	n.a.
* Computed over 3 years		

**Risk free rate is Average EUR 1 Month Deposit Rate

Calendar year performance in %



Risk profile

Lower risk		Higher risk				
Typically lower rewards		Typically higher rewards				
1 2 3	4	5	6	7		

Investments

Fund facts

Fund management company: Bridge Fund Management Limited

Investment management company: GAM International Management Limited

Fund managed by: Niall Gallagher, Christopher

Sellers, Chris Legg
Legal structure: PLC (IE)

Domicile: Ireland
Benchmark: MSCI Europe in EUR Net Total Return Benchmark 2: Average EUR 1 Month Deposit Rate Return

IA Sector: Europe Including UK Inception date of the fund: 01.02.1990 Inception date of the class: 12.10.1992 Total fund assets: EUR 407.91 m Base currency of the class: EUR Currency hedging: not hedged against base

currency
Min investment of the class: EUR 10,000

Dealing day: Daily Subscriptions (Cut off): Daily (12:00 GMT) Redemptions (Cut off): Daily (12:00 GMT) Investment manager and sponsor fees: 1.25% Please see the current fund prospectus for further details on fees and charges.

Ongoing charge: 1.49%, 30.06.2024 ISIN: IE0002987208 Bloomberg: GAMSEDI ID SEDOL: 0298720 Valoren: 924686 WKN: 988517

Data sources: RIMES, Bloomberg

Contact details

Bridge Fund Management Limited Percy Exchange, 8/34 Percy Place Dublin 4, D04 P5K3, Ireland Tel: +353 (0)1 6093927 Dealing +353 (0)1 6093974

Freephone: 0800 919 927 (UK only)

For updates on this fund see www.gam.com. Access may be subject to certain restrictions

Key to charts and tables:

Fund: GAM Star European Equity Ordinary EUR Inc Benchmark: MSCI Europe in EUR Net Total Return

Benchmark 2: Average EUR 1 Month Deposit Rate Return

Past performance is not an indicator of future performance and current or future trends. The performance values refer to the net asset value and are calculated without the commission and costs incurred on issue, redemption or swapping (e.g. transaction and custody costs of the investor). The fund does not include the security of capital which is characteristic of a deposit with a bank or building society. The indications are based on figures denominated in EUR. If this currency is different from the currency of the country in which the investor is resident, the return may increase or decrease as a result of currency fluctuations. Indices cannot be purchased directly

Before subscribing, please read the prospectus and the KID/KIID which are available at www.gam.com or from your distributor.

The Fund inception date shown is that of GAM (CH) Europe.
GAM Star European Equity Ordinary EUR Inc has inherited the performance and price history of GAM Europa Fonds. All references to price and performance for periods prior to 07.07.1998 refer to the performance of GAM Europa Fonds.
Benchmark: Until 01.11.2016 MSCI Europe Index.

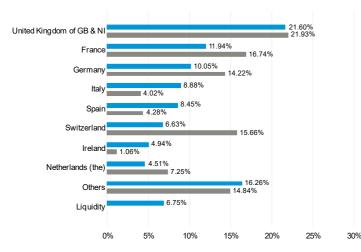


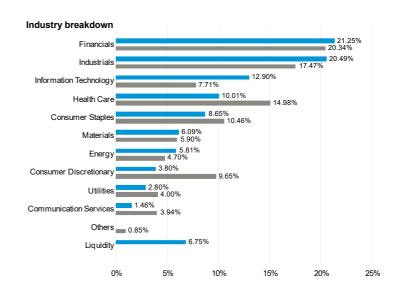
Asset allocation

Top 10 holdings

Name	% of Fund
Novo Nordisk A/S	4.48
SAP SE	3.98
Haleon PLC	3.84
Industria de Diseno Textil SA	3.80
London Stock Exchange Group PLC	3.57
Linde PLC	3.53
Infineon Technologies AG	3.17
Cie de Saint-Gobain SA	3.05
Shell PLC	3.05
AstraZeneca PLC	2.96
Total	35.43

Geographic breakdown





Key to charts and tables:

Fund: GAM Star European Equity Ordinary EUR Inc Benchmark: MSCI Europe in EUR Net Total Return

Allocations and holdings are subject to change. Geographic breakdown is classified using country of domicile. Past performance is not an indicator of future performance and current or future frends.

Glossary

Ongoing charge: the ongoing charge is a measure of the annual expenses incurred by a fund and is expressed as a percentage. It allows an accurate comparison of the costs of funds from different

companies to be made.

Risk rating: The summary risk indicator is a combination of a market risk measure and credit risk measure. The market risk measure is based on an annualized volatility measure, calculated over the last 5 years of history if available. Where 5 years' performance history is not available the data is supplemented by proxy fund, benchmark data or a simulated historical series as appropriate. This profile is determined using historical data, as such may not be a reliable indication for the future risk profile. The credit risk measure is assessing credit and concentration risk within the portfolio. The indicators are not guaranteed and may shift over time. The lowest category does not mean 'risk free'.

Important legal information

Source: GAM, unless otherwise stated. (Where applicable and, unless otherwise noted, performance is shown net of fees, on a NAV to NAV basis). GAM has not independently verified the information from other sources and GAM gives no assurance, expressed or implied, as to whether such information is accurate, true or complete. This document is not intended for distribution to or use by persons or entities with nationality of or with their residence, domicial or registered office in a State or Country in which such distribution, publication, publication, and is a construction of the further use of fund descriptions contained in this document lies solely with the intermediary. Nothing contained herein constitutes investment, legal, tax or other advice, nor is it to be solely relied on in making an investment or other decision. This document qualifies as marketing material. The views expressed herein are those of the manager at the time and are subject to change. The price of shares may go down as well as up and the price will depend on fluctuations in financial markets outside GAM's control. As a result an investor may not get back the amount invested. Past performance is not indicative of future performance and reference to a security is not a recommendation to buy or sell that security. Allocations and holdings are subject to change. This document is a mere advertisement and not an invitation to invest in any GAM product or strategy. Investments should only be made after a thorough reading of the current prospectus, the collective investment agreement (contractual funds), the articles of association/investment regulations/company agreement (contractual funds), the articles of association/investment regulations/company agreement (contractual funds), the key information Document (KDIMID). Bill of strategy is a strategy in the current fund prospective gives an expectation of the current funds of the current fund prospective gives an expectation of the current funds of the current fund prospective gives an expectation



English version of the prospectus and the Swedish version of the KID/KIID can be obtained free of charge from the Paying Agent MFEX Mutual Funds Exchange AB, Linnégatan 9-11, SE-114 47 Stockholm or on the internet at www.gam.com. UK: As far as UCITS domiciled in Ireland described herein are recognised schemes under section 264 of the Financial Services and Markets Act 2000: Copies of the legal documents can be obtained in English, free of charge, from the Facilities Agent GAM Sterling Management Limited, 8 Finsbury Circus, London EC2M 7GB (authorised and regulated by the FCA) or on the internet at www.gam.com. Investments in the funds are not protected by the Financial Services Compensation Scheme. ITALY: This document is destined exclusively for internal use by intermediaries appointed by GAM and/or institutional or qualified investors and shall not be passed on to third parties. Particularly, this document shall not be used as advertising material for public distribution or any other kind of public offering of the funds, their sub-funds or share categories. The Prospectus, the Key Information Document/Key Investor Information Document - KID/KIID, the annual, the semi-annual reports as well as the subscription form and the Italian distribution partners'list of each subfund are not included in the above mentioned restriction. The English version of the prospectus and the Italian version of the KID/KIID can be obtained, free of charge, on the internet at www.gam.com. ASIA PACIFIC: In other countries in Asia Pacific, this material should only be distributed in accordance with the applicable laws in the relevant jurisdiction. HONG KONG: In Hong Kong, this material is restricted to professional investors (as defined in the Securities and Futures Ordinance (Cap 571)) only. JAPAN: In Japan, the funds mentioned herein are not registered for public sale or private placement (except for some of the funds, if applicable) pursuant to the Law on Investment Trusts and Investment Companies and shall not be disclosed publical