# GAM Star Fund p.l.c. GAM Star Continental European Equity Ordinary GBP Acc

Marketing Material - Data as of 30.09.2024

# NAV per share GBP 7.7469

**Fund description** 

# Investment objective and overview

The investment objective of the Fund is to achieve capital appreciation. The Fund seeks to achieve this objective by investing primarily in equity (e.g. shares) and equity related securities (e.g. warrants) listed on Recognised Markets within the EU and issued by companies with principal offices Europe other than the United Kingdom. The Fund may invest up to 33% of net assets in other assets as set out in the investment policy and in assets listed on or dealt in other Recognised Markets.

# Opportunities

The Fund invests in a broadly diversified equity universe and seeks opportunities for returns wherever they exist

The objective is to identify the potential investments that, in the Investment manager's opinion, are attractive and could generate positive opportunities for investors. A highly qualified and experienced management team actively manages the Fund on the basis of a fundamental valuation approach

### Risk factors

Capital at Risk: All financial investments involve an element of risk. Therefore, the value of the investment and the income from it will vary and the initial investment amount cannot be guaranteed.

Currency Risk - Non Base Currency Share Class: Non-base currency share classes may or may not be hedged to the base currency of the Fund. Changes in exchange rates will have an impact on the value of shares in the Fund which are not denominated in the base currency. Where hedging

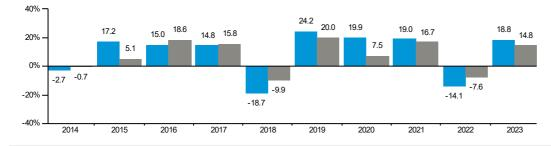
strategies are employed, they may not be fully effective. Equity: Investments in equities (directly or indirectly via derivatives) may be subject to significant fluctuations in value

List Not Exhaustive: This list of risk factors is not exhaustive. Please refer to the relevant Fund's prospectus

# **Fund performance**

Performance in %		Cumulative								Annualised			
	YTD	1M	3М	6M	1Y	2Y	3Y	5Y	Since launch	3Y	5Y	Since launch	
Fund	7.37	-2.31	-2.01	-0.60	16.85	42.28	15.62	61.42	609.69	4.95	10.04	7.78	
Benchmark	6.45	-1.61	0.07	-0.35	14.49	36.24	18.78	42.93	313.12	5.90	7.40	5.57	
Rolling performance	ce												
Sep - Sep (%)	2019 - 2020		2020 - 2021		2	021 - 2022	2022 - 2023		2023 - 2024				
Fund			11.44		25.29			-18.74 2'		21.77		16.85	
Benchmark			-0	.51		20.94		-12.81		18.99		14.49	
Performance - % G	rowth						Fund s	tatistics*					
ר <sup>800%</sup>							Statistic				Fund	Benchmark	
600% -						$\bigwedge$	Annualis	ed standard	I deviation (%	)	13.78	12.38	
					$\mathcal{A}$	r l	Beta				1.06	n.a.	
00% -		m	Correlation					0.95	n.a.				
			- ANN		V My	V	Sharpe r	atio**			0.10	0.19	
200% -				~~~~	- V~4		Tracking	error (%)			4.21	n.a.	
and and		The way way to be a feat of the second secon	~~~~~				* Compu	ted over 3 y	ears				
0%					- ·				verage GBP 1	Month			
Dec 04 De	c 08	Dec 12	Dec	16	Dec 20		Deposit I	Rate					

# Calendar year performance in %



# Key to charts and tables:

Fund: GAM Star Continental European Equity Ordinary GBP Acc Benchmark: MSCI Europe ex UK in GBP Net Total Return Benchmark 2: Average GBP 1 Month Deposit Rate Return

Past performance is not an indicator of future performance and current or future trends. The performance values refer to the net asset value and are calculated without the commission and costs incurred on issue, redemption or swapping (e.g. transaction and custody costs of the investor). The fund does not include the security of capital which is characteristic of a deposit with a bank or building society. The indications are based on figures denominated in GBP. If this currency is different from the currency of the country in which the investor is resident, the return may increase or decrease as a result of currency fluctuations. Indices cannot be purchased directly

# Before subscribing, please read the prospectus and the KID/KIID which are available at www.gam.com or from your distributor.

Benchmark: Until 01 11 2016 MSCI Europe ex UK Index

The Fund inception date shown is that of GAM Exempt Trust - Mainland Europe.

GAM Star Continental European Equity was seeded by the transfer of the holdings of GAM Exempt Trust - Mainland Europe on 24.10.2003. GAM Star Continental European Equity Ord GBP Acc has inherited the performance and price history of GAM Exempt Trust - Mainland Europe. All references to price and performance for periods prior to 24.10.2003 refer to the performance of GAM Exempt Trust - Mainland Europe. Europe

# Investments

# **Risk profile**



# **Fund facts**

Fund management company: GAM Fund Management Limited Investment management company: GAM International Management Limited Fund managed by: Niall Gallagher, Christopher Sellers, Chris Legg Legal structure: PLC (IE) Domicile: Ireland Benchmark: MSCI Europe ex UK in GBP Net Total Return Benchmark 2: Average GBP 1 Month Deposit Rate Return IA Sector: Europe Excluding UK Inception date of the fund: 13.08.1998 Inception date of the class: 24.10.2003 Total fund assets: GBP 846.38 m Base currency of the class: GBP Currency hedging: not hedged against base currency Min investment of the class: GBP 6,000 Dealing day: Daily Subscriptions (Cut off): Daily (12:00 GMT) Redemptions (Cut off): Daily (12:00 GMT) Investment manager and sponsor fees: 1.25% Please see the current fund prospectus for further details on fees and charges Ongoing charge: 1.48%, 31.12.2023 ISIN: IE0033640933 Bloomberg: GAMCONT ID SEDOL: 3364093 Valoren: 1705619 WKN: 593169 Data sources: RIMES, Bloomberg

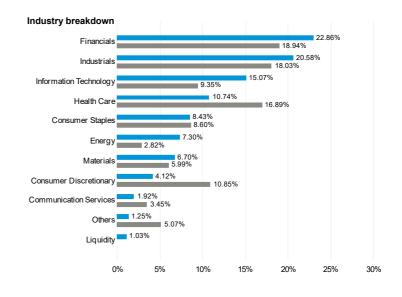
### Contact details

GAM Fund Management Limited Dockline. Mayor Street, IFSC, Dublin, Ireland Freephone: 0800 919 927 (UK only) Tel: +353 (0) 1 6093927 Fax: +353 (0) 1 6117941

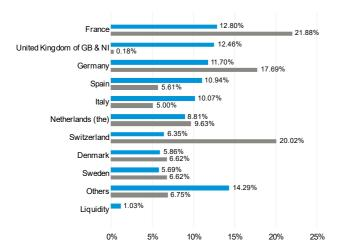
For updates on this fund see www.gam.com. Access may be subject to certain restrictions.

# Asset allocation

Top 10 holdings					
Name	% of Fund				
Novo Nordisk A/S	5.86				
Industria de Diseno Textil SA	4.12				
SAP SE	3.98				
Linde PLC	3.91				
CaixaBank SA	3.79				
Haleon PLC	3.30				
TotalEnergies SE	3.24				
Shell PLC	3.15				
Prysmian SpA	3.12				
Schneider Electric SE	3.10				
Total	37.57				



# Geographic breakdown



# Key to charts and tables:

Fund: GAM Star Continental European Equity Ordinary GBP Acc Benchmark: MSCI Europe ex UK in GBP Net Total Return

Allocations and holdings are subject to change. Geographic breakdown is classified using country of domicile. Past performance is not an indicator of future performance and current or future trends.

# Glossary

Ongoing charge: the ongoing charge is a measure of the annual expenses incurred by a fund and is expressed as a percentage. It allows an accurate comparison of the costs of funds from different companies to be made.

30%

companies to be indue. **Risk rating:** The summary risk indicator is a combination of a market risk measure and credit risk measure. The market risk measure is based on an annualized volatility measure , calculated over the last 5 years of history if available. Where 5 years' performance history is not available the data is supplemented by proxy fund, benchmark data or a simulated historical series as appropriate. This profile is determined using historical data, as such may not be a reliable indication for the future risk profile. The credit risk measure is assessing credit and concentration risk within the portfolio. The indicators are not guaranteed and may shift over time. The lowest category does not mean 'risk free'.

# Important legal information

Sources (CAM, unless otherwise stated, (Where applicable and, unless otherwise noted, performance is shown net of fees, on a NAV to NAV basis) GAM has not independently verified the information for other sources and GAM gives no assurance, expressed or implied, as to whether such information is accurate, true or complete. This document is not intended for distribution to or use by persons or entiellies with nationality of or with their residence, domicile or registered office in a State or Country in which such distribution, publication, making available or use is contrary to laws or other regulations. The responsibility for the further uses of fund descriptions contained in this document lies solely with the intermediary. Nothing contained herein constitutes investment, legal, tax or other advice, nor is it to be solely relied on in making as well as up and the price will depend on fundicable studied on the Marking and the suffice will depend on fundicable studied on the Marking well as up and the price will depend on the marking studies and not an invisitation to invest in any GAM product or strategy. Investment should only be made after a thorough reading of the current prospectus, the collective investment is a mere advertisement and not an invitation to invest in any GAM product or strategy. Investment should only be made after a thorough reading of the current prospectus, the collective investment lager descriptions, as well as a previsited. The legal documents, as well as up earlies and marketing must be carried out for them. Subscriptions will only be received and shares or units issued on the basis of the current fund prospectus. Shares of the fund have not prevised and the specialized and the "Securities Act 1 and the fund is not registrated under the Securities Act 1 and the fund is not incorporate funds). First and a varied state or current state and specialized state or to state and the specialized state or or several sub-funds, succes and assoperations and the securities Act 1 and the current fund

# GAM Investments

and the Swedish version of the KID/KIID can be obtained free of charge from the Paying Agent MFEX Mutual Funds Exchange AB, Linnégatan 9-11, SE-114 47 Stockholm or on the internet at www.gam.com. UK: As far as UCITS domiciled in Ireland described herein are recognised schemes under section 264 of the Financial Services and Markets Act 2000: Copies of the legal documents can be obtained in English, free of charge, from the Facilities Agent GAM Sterling Management Limited, 8 Finsbury Circus, London EC2M 7GB (authorised and regulated by the FCA) or on the internet at www.gam.com. Investments in the funds are not protected by the Financial Services Compensation Scheme. ITALY: This document is destined exclusively for internal use by intermediaries appointed by GAM and/or institutional or qualified investors and shall not be passed on to third parties. Particularly, this document shall not be used as advertising material for public distribution or any other kind of public offering of the funds, their sub-funds or share categories. The Prospectus, the Key Information Document restriction. The English version of the prospectus and the talian version of the KID/KIID can be obtained, free of charge, on the internet at www.gam.com. ASIA PACIFIC: In other countries in Asia Pacific, this material should only be distributed in accordance with the applicable laws in the relevant jurisdiction. HONG KONG: In Hong Kong, this material is restricted to professional investors (as defined in the Securities and Futures Ordinance (Cap 571)) only. JAPAN: In Japan, the funds insterial is intended for circulation to professional, institutional and/or qualified investors only. Any person in receipt of this material is not allowed to distribute it to residents in Japan or communicate to residents in Japan about the funds mentioned herein. SINGAPORE: In Singapore, this material is limited to the investors (as defined in the Securities and Futures Ordinance (Cap 289)) ('SFA') only and does not constitute to an offert o subscribe for shares