

MARKETING MATERIAL

UBAM - BELL US EQUITY

Class IC USD (capitalisation share)

Factsheet | September 2024 For qualified investors only

FUND CHARACTERISTICS

Legal form	UBAM is a Luxembourg SICAV (UCITS, Part I of the Luxembourg law of 17/12/2010)
Fund domicile	LUXEMBOURG
SFDR Classification	Art. 8
Currency	USD
NAV	201.07
Fund's AUM	USD 70.36 mio
Track record since	19 December 2017
Minimum investment	-
Subscription	Daily
Redemption	Daily
Price publication	www.ubp.com
Management fee	1.00 %
Number of holdings	65
ISIN	LU1704635793
Telekurs	38551898
Bloomberg ticker	UBUEIUC LX
Index	S&P 500 COMPOSITE - NR - USD - Composite

The benchmark is for information purposes only. The investment objective does not aim at replicating the benchmark.

SPECIFIC RISKS

Counterparty risk, liquidity risk

Further information on the fund's potential risks can be found in the prospectus or in the Key Investor Information Documents or Key Information Documents available on www.ubp.com. Any capital invested may be at risk and investors may not get back some or all of their original capital.

	Fund	Index
ESG Quality Score	7.33	6.67
Environmental	6.55	6.16
Social	5.42	5.02
Governance	5.77	5.45
Weighted Average Carbon Intensity*	14.32	102.67
Source: @2024 MSCI ESG Research LLC permission. *(tons C02e/\$M Sales)	- Reprod	duced by

ABOUT THE FUND

The Fund seeks to grow capital and generate income primarily by investing in growth-oriented US equities.

The Fund is actively managed and concentrated, investing mainly in securities denominated in US Dollars.

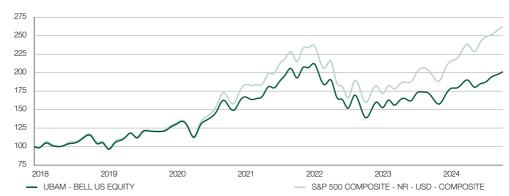
The Fund invests at least 80% of its net assets in US companies with market capitalization greater than USD 1 billion.

The Fund may invest up to 20% of its net assets in non-US companies carrying a major part of their commercial activity in the United States, with a minimum market capitalization of USD 5 billions.

A performance fee in reference to the MSCI USA Growth Index is applied to some share classes (the "Benchmark"). The Benchmark is not

representative of the Fund's risk profile and the portfolio's investments will deviate materially from the Benchmark

PERFORMANCE EVOLUTION USD (NET OF FEES)



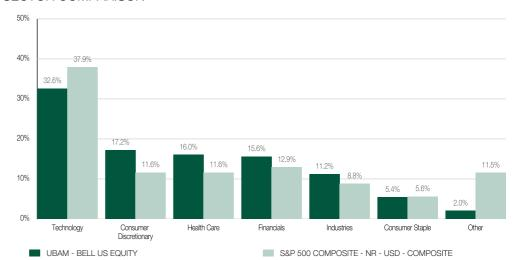
Performance over 10 years or since inception. Source of data: UBP. Exchange rate fluctuations can have a positive or a negative impact on performance. Past performance is not a reliable indicator of future results. The value of investments can fall as well as rise.

PERFORMANCE HISTORY USD (NET OF FEES)

	2024	YTD	2023	2022	2021	2020	2019
UBAM - BELL US EQUITY	1.91 %	12.46 %	17.11 %	-28.01 %	26.96 %	27.75 %	35.70 %
S&P 500 COMPOSITE - NR - USD - COMPOSITE	2.10 %	21.70 %	25.67 %	-27.44 %	19.14 %	38.82 %	35.88 %
	3 months	6 months	1 year	3 years	5 years	10 Years	Since inception
UBAM - BELL US EQUITY	7.46 %	6.04 %	23.22 %	4.24 %	67.03 %		101.07 %
S&P 500 COMPOSITE - NR - USD - COMPOSITE	5.78 %	10.20 %	35.76 %	22.06 %	114.66 %		157.32 %

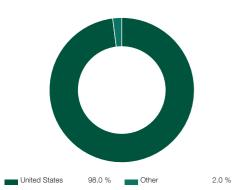
Since launch. Source of data: UBP. Exchange rate fluctuations can have a positive or a negative impact on performance. Past performance is not a reliable indicator of future results. The value of investments can fall as well as rise. Past performance figures are stated in the currency of the share class and calculated with dividends reinvested; they are free of ongoing charges. The calculation does not take into account sales commissions and other fees, taxes and applicable costs to be paid by the investor. For example, with an investment of EUR 100, the actual investment would amount to EUR 99 in the case of an entrance fee of 1%. At investor level, additional costs may also be incurred (e. g. front-end load or custody fee charged by the intermedian).

SECTOR COMPARISON



Source of data: UBF

COUNTRY BREAKDOWN



MAIN HOLDINGS			
Asset	Sector	Fund weight	Index weight
MICROSOFT CORP	Information Technology	7.7%	6.6%
ALPHABET INC CLASS A	Information Technology	5.3%	2.0%
AMAZON COM INC	Consumer Discretionary	3.7%	3.6%
APPLE INC	Information Technology	3.1%	7.3%
UNITEDHEALTH GROUP INC	Health Care	2.9%	1.1%
NVIDIA CORP	Information Technology	2.7%	6.1%
ACCENTURE PLC CLASS A	Information Technology	2.2%	0.5%
VISA INC CLASS A	Financials	2.1%	0.9%
NIKE INC CLASS B	Consumer Discretionary	1.8%	0.2%
MASTERCARD INC CLASS A	Financials	1.8%	0.8%
			Source of data: UBP

PORTFOLIO COMPOSITION - MONTHLY EVOLUTION

Source of data: LIBE

	September	August	July	June	May
Weight of the top ten holdings	33.23 %	34.51 %	34.44 %	36.35 %	34.90 %
Number of holdings	65	64	63	64	60
Large caps (> USD 10 billion)	93.17 %	91.44 %	92.58 %	92.35 %	94.30 %
Mid caps (USD 2-10 billion)	6.83 %	8.56 %	7.42 %	7.65 %	5.70 %
Small caps (< USD 2 billion)	0.00 %	0.00 %	0.00 %	0.00 %	0.00 %
				So	urce of data: LIBI

ADMINISTRATION

Management Company

UBP Asset Management (Europe) S.A., 287-289, route d'Arlon, L-1150 Luxembourg

General distributor, Swiss representative and Swiss paying agent

Union Bancaire Privée, UBP SA, 96-98 rue du Rhône, CH-1211 Geneva 1

Administrative agent, registrar and transfer agent

CACEIS Bank Luxembourg Branch, 5, allée Scheffer L-2520 Luxembourg

Custodian bank

BNP Paribas S.A. Luxembourg Branch 60 avenue J.F. Kennedv. L-1855 Luxembourg

Deloitte Audit S.à.r.I, 20 Boulevard de Kockelscheuer, L-1821 Luxemboura

Legal form

UBAM is a Luxembourg SICAV (UCITS, Part I of the Luxembourg law of 17/12/2010)

REGISTRATION AND DOCUMENTATION

Countries where Distribution is Authorised

Depending on the country, certain share classes may or may not be registered for public distribution. The registered share classes are recorded in a Key Investor Information Document (KIID). Investors are invited to inform themselves about the registered share classes or to request copies of the relevant KIIDs from the fund's headquarters, the general distributor (Union Bancaire Privée, UBP SA, Geneva), or from the local representative for their country.

Registered Office	UBP Asset Management (Europe) S.A., 287-289, route d'Arlon, L-1150 Luxembourg
Representatives	
Austria	Erste Bank der Österreichischen Sparkassen AG, 21 Graben, A-1010 Wien
Belgium	Caceis Belgium Fund Administration Service & Technology Network Belgium, Avenue du Port 86 C, b320, B-1000 Bruxelles
Italy	State Street Bank S.p.A., con sede legale in Via Ferrante Aporti, 10, 20125 Milano Allfunds Bank S.A., via Santa Margherita 7, I-20121 Milano BNP Paribas Securities Services, Succursale di Milano, con sede in Milano, Piazza Lina Bo Bardi, 3
Singapore	Union Bancaire Privee, UBP SA, Singapore Branch, Level 38, One Raffles Quay, North Tower, Singapore 048583
Spain	Allfunds Banks S.a., 57 Nuria, E-28034 Madrid UBP Gestion Institutional S.A., Avenida Diagonal 520 2°, 2a-B, E-08006 Barcelona
Switzerland	Union Bancaire Privée, UBP SA, 96-98 rue du Rhône, CH-1211 Genève 1
OTHER COUNTRIES	Countries where distribution is authorised: Netherlands

GLOSSARY

Benchmark

Index used as basis for measuring the performance of an investment fund. Also called

reference index or comparison index.

THIS IS A MARKETING DOCUMENT. It reflects the opinion of Union Bancaire Privée, UBP SA or any entity of the UBP Group (hereinafter "UBP") as of the date of issue. It is not intended for distribution, publication, or use in any jurisdiction where such distribution, publication, or use would be unlawful, nor is it directed at any person or entity at which it would be unlawful to direct such a document. This document has been made on a best-effort basis, is furnished for information purposes only and does not constitute an offer or a recommendation to purchase or sell any security, unless otherwise provided for in the present disclaimer. The opinions herein do not take into account individual investors' circumstances, objectives, or needs. Each investor must make his own independent decisions regarding any securities or financial instruments mentioned herein. Before entering into any transaction, each investor is urged to consider the suitability of the transaction in relation to his particular circumstances and to independently review, with professional advisors as necessary, the specific risks incurred, in particular at financial, regulatory and

The information and analysis contained herein has been based on sources believed to be reliable. However, UBP does not guarantee its timeliness

tax levels.
The information and analysis contained herein has been based on sources believed to be reliable. However, UBP does not guarantee its timeliness, accuracy, or completeness, nor does it accept any liability for any loss or damage resulting from its use. All information and opinions are subject to change without notice. PAST PERFORMANCE IS NO GUARANTEE OF CURRENT OR FUTURE RETURNS. This document has not been produced by UBP's financial analysts and is not to be considered as financial research. The investments mentioned herein may be subject to risks that are difficult to quantify and to integrate into the valuation of investments. The present document constitutes neither an offer nor a solicitation. It does not replace the prospectus or any other such an offer or solicitation would not be authorised, or to any person to whom it would be unlawful to make such an offer or solicitation. It does not replace the prospectus or any other legal documents that can be obtained free of charge from the registered office of the funds.

Any subscriptions not based on the funds' latest prospectuses, KIDs or KIIDs (as appropriate), annual or semi-annual reports or other relevant legal documents (the "Funds' Legal Documents") shall not be acceptable. The KID is also available in the local language of each country where the share class is registered and available on UBP Website: https://www.ubp.com/en/funds.html.

The Funds' Legal Documents may be obtained free of charge from Union Bancaire Privée, UBP SA, 96-98 rue du Rhône, P.O. Box 1320, 1211 Geneva 1, Switzerland (UBP), from UBP Asset Management (Europe) S.A., 287–289 route d'Arlon, 1150 Luxembourg, Grand Duchy of Luxembourg. English version of the prospectus of the Fund as swell as a summary of investor rights associated with an investment in the Fund are available on www.ubp.com. The fund's management company may decide to terminate to recursive terminate the arrangements made for the marketing of its collective investment undertakings in accordance with Article

Hong Kong: UBP Asset Management Asia Limited ("UBP AM Asia") is licensed with the Securities and Futures Commission (CE No.: AOB278) to carry out Type 1 - Dealing in Securities, Type

UBAM - BELL US EQUITY

4 – Advising on Securities and Type 9 – Asset Management regulated activities. The document is intended only for Institutional, Corporate or Individual Professional Investors and not for public distribution. The contents of this document have not been reviewed by the Securities and Futures Commission ("SFC") in Hong Kong. This product is not authorized by the SFC. The contents of this document and any attachments/links contained in it are for general information only and are not advice. The information does not take into account your specific investment objectives, financial situation and investment needs and is not designed as a substitute for professional advice. You should seek independent professional advice regarding the suitability of an investment product, taking into account your specific investment objectives, financial situation and investment needs before making an investment. The contents of this document and any

introducts, taking into account your specific investment objectives, financial situation and investment needs before making an investment. The contents of this document and any attachments/links contained in it have been obtained from sources believed to be reliable, but not guaranteed.

Singapore: This document is intended only for (a) accredited investors as defined under section 4A(1)(a) of the Securities and Futures Act 2001 of Singapore ("SFA") read with regulation 2 of the Securities and Futures (Classes of Investors) Regulations 2018, and (b) institutional investors as defined under section 4A(1)(c) of the SFA read with regulation 3 of the Securities and Futures (Classes of Investors) Regulations 2018 and the Securities and Futures (Classes of Investors) Regulations 2018 and the Securities and Futures (Classes of Investors) Regulations 2018 may be satisfied, only persons who have expressly consented (or are deemed to have consented) to being treated as accredited investors can be considered to be accredited investors. Persons other than accredited investors or institutional investors under the SFA must not act upon or rely upon any of the information in this document. This document has not been registered as an information memorandum with, nor reviewed by, the Monetary Authority of Singapore ("MAS"). Accordingly, this document and any other document or material in connection with the offer or sale, or invitation for subscription or purchase, of this product may not be circulated or distributed, nor may the product be offered or sold, or be made the subject of an invitation for subscription or purchase, whether directly or indirectly, to persons in Singapore other than (i) to institutional investors and institutional investors in Singapore shall be exclusively conducted by an entity duly licensed and offer regulated in Singapore shall be exclusively conducted by an entity duly licensed and offer regulated in Singapore by MAS.

By accepting this document and any other material in relation to this product,