



# UBAM - EM RESPONSIBLE INCOME OPPORTUNITIES

Class AC USD (capitalisation share)

# Factsheet | October 2024

FUND CHARACTERISTICS  Legal form  UBAM is a Luxembourg SICAV (UCITS, Part I of the Luxembourg law of 17/12/2010)  Fund domicile  LUXEMBOURG  SFDR Classification  Art. 8  Currency  USD  NAV  119.12  Duration  4.96  YTW *  5.81 %  Fund's AUM  USD 77.62 mio  Track record since  30 January 2013  Minimum investment  -  Subscription  Daily  Redemption  Daily  Price publication  Www.ubp.com  Management fee  1.00 %  Number of holdings  79  ISIN  LU0862302675  Telekurs  20120864  Bloomberg ticker  UBEMACU LX  Index **  50% ESG EMBI Gibl Div IG 50% ESG CEMBI Broad Div		
SICAV (UCITS, Part I of the Luxembourg law of 17/12/2010)  Fund domicile LUXEMBOURG  SFDR Classification Art. 8  Currency USD  NAV 119.12  Duration 4.96  YTW * 5.81 %  Fund's AUM USD 77.62 mio  Track record since 30 January 2013  Minimum investment -  Subscription Daily  Redemption Daily  Price publication www.ubp.com  Management fee 1.00 %  Number of holdings 79  ISIN LU0862302675  Telekurs 20120864  Bloomberg ticker UBEMACU LX Index ** 50% ESG EMBI Gbl Div IG	FUND CHARACTER	ISTICS
SFDR Classification         Art. 8           Currency         USD           NAV         119.12           Duration         4.96           YTW *         5.81 %           Fund's AUM         USD 77.62 mio           Track record since         30 January 2013           Minimum investment         -           Subscription         Daily           Redemption         Daily           Price publication         www.ubp.com           Management fee         1.00 %           Number of holdings         79           ISIN         LU0862302675           Telekurs         20120864           Bloomberg ticker         UBEMACU LX           Index **         50% ESG EMBI Gbl Div IG	Legal form	SICAV (UCITS, Part I of the Luxembourg law of
Currency         USD           NAV         119.12           Duration         4.96           YTW *         5.81 %           Fund's AUM         USD 77.62 mio           Track record since         30 January 2013           Minimum investment         -           Subscription         Daily           Redemption         Daily           Price publication         www.ubp.com           Management fee         1.00 %           Number of holdings         79           ISIN         LU0862302675           Telekurs         20120864           Bloomberg ticker         UBEMACU LX           Index **         50% ESG EMBI Gbl Div IG	Fund domicile	LUXEMBOURG
NAV         119.12           Duration         4.96           YTW *         5.81 %           Fund's AUM         USD 77.62 mio           Track record since         30 January 2013           Minimum investment         -           Subscription         Daily           Redemption         Daily           Price publication         www.ubp.com           Management fee         1.00 %           Number of holdings         79           ISIN         LU0862302675           Telekurs         20120864           Bloomberg ticker         UBEMACU LX           Index **         50% ESG EMBI Gbl Div IG	SFDR Classification	Art. 8
Duration 4.96 YTW * 5.81 % Fund's AUM USD 77.62 mio Track record since 30 January 2013 Minimum investment - Subscription Daily Redemption Daily Price publication www.ubp.com Management fee 1.00 % Number of holdings 79 ISIN LU0862302675 Telekurs 20120864 Bloomberg ticker UBEMACU LX Index ** 50% ESG EMBI Gbl Div IG	Currency	USD
YTW * 5.81 % Fund's AUM USD 77.62 mio Track record since 30 January 2013 Minimum investment - Subscription Daily Redemption Daily Price publication www.ubp.com Management fee 1.00 % Number of holdings 79 ISIN LU0862302675 Telekurs 20120864 Bloomberg ticker UBEMACU LX Index ** 50% ESG EMBI Gbl Div IG	NAV	119.12
Fund's AUM USD 77.62 mio  Track record since 30 January 2013  Minimum investment - Subscription Daily  Redemption Daily  Price publication www.ubp.com  Management fee 1.00 %  Number of holdings 79  ISIN LU0862302675  Telekurs 20120864  Bloomberg ticker UBEMACU LX Index ** 50% ESG EMBI Gbl Div IG	Duration	4.96
Track record since 30 January 2013  Minimum investment - Subscription Daily  Redemption Daily  Price publication www.ubp.com  Management fee 1.00 %  Number of holdings 79  ISIN LU0862302675  Telekurs 20120864  Bloomberg ticker UBEMACU LX Index ** 50% ESG EMBI Gbl Div IG	YTW *	5.81 %
Minimum investment         -           Subscription         Daily           Redemption         Daily           Price publication         www.ubp.com           Management fee         1.00 %           Number of holdings         79           ISIN         LU0862302675           Telekurs         20120864           Bloomberg ticker         UBEMACU LX           Index **         50% ESG EMBI Gbl Div IG	Fund's AUM	USD 77.62 mio
Subscription Daily Redemption Daily Price publication www.ubp.com Management fee 1.00 % Number of holdings 79 ISIN LU0862302675 Telekurs 20120864 Bloomberg ticker UBEMACU LX Index ** 50% ESG EMBI GbI Div IG	Track record since	30 January 2013
Redemption         Daily           Price publication         www.ubp.com           Management fee         1.00 %           Number of holdings         79           ISIN         LU0862302675           Telekurs         20120864           Bloomberg ticker         UBEMACU LX           Index **         50% ESG EMBI Gbl Div IG	Minimum investment	-
Price publication www.ubp.com  Management fee 1.00 %  Number of holdings 79  ISIN LU0862302675  Telekurs 20120864  Bloomberg ticker UBEMACU LX Index ** 50% ESG EMBI Gbl Div IG	Subscription	Daily
Management fee         1.00 %           Number of holdings         79           ISIN         LU0862302675           Telekurs         20120864           Bloomberg ticker         UBEMACU LX           Index **         50% ESG EMBI Gbl Div IG	Redemption	Daily
Number of holdings         79           ISIN         LU0862302675           Telekurs         20120864           Bloomberg ticker         UBEMACU LX           Index **         50% ESG EMBI Gbl Div IG	Price publication	www.ubp.com
ISIN	Management fee	1.00 %
Telekurs         20120864           Bloomberg ticker         UBEMACU LX           Index **         50% ESG EMBI GbI Div IG	Number of holdings	79
Bloomberg ticker UBEMACU LX Index ** 50% ESG EMBI GbI Div IG	ISIN	LU0862302675
Index ** 50% ESG EMBI Gbl Div IG	Telekurs	20120864
	Bloomberg ticker	UBEMACU LX
IG - RI - USD - Composite	Index **	50% ESG CEMBI Broad Div

The benchmark is for information purposes only. The investment objective does not aim at replicating the benchmark.

(\*)Yield-to-worst in the base currency. Weighted average methodology (\*\*) Index used until February 29, 2024: JPM CEMBI Diversified IG - RI - USD

# SPECIFIC RISKS

Counterparty risk, credit risk, currency risk, Emerging countries risk, liquidity risk

Further information on the fund's potential risks can be found in the prospectus or in the Key Investor Information Documents or Key Information Documents available on www.ubp.com. Any capital invested may be at risk and investors may not get back some or all of their original capital

	Fund	Index
ESG Quality Score	5.72	5.01
Environmental	5.19	5.25
Social	5.41	5.52
Governance	5.70	5.11
Weighted Average Carbon Intensity*	231.24	471.29
Source: @2024 MSCI ESG Research LLC	- Reprod	uced by

permission.

\*(tons CO2e/\$M Sales) - corporate issuers

\*\*(tons CO2e/\$M GDP Nominal) - sovereign issuers. The index used
is 50% J.P. Morgan EMBI Global Diversified IG Index 50% J.P.

Morgan CEMBI Broad Diversified High Grade Index

PORTFOLIO INVESTED IN USD-DENOMINATED, INVESTMENT GRADE BONDS ISSUED BY COMPANIES FROM **EMERGING COUNTRIES** 

# ABOUT THE FUND

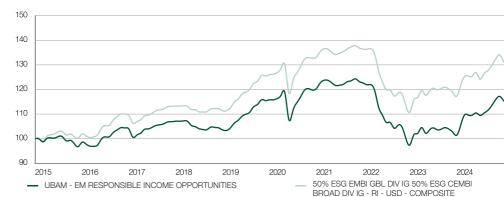
The Fund seeks to grow your capital and generate income primarily by investing in emerging markets corporate bonds.

It is an actively managed, well diversified porfolio made up of relatively high-quality bonds with a minimum credit rating of BBB-(Fitch, Standard & Poor's) or Baa3 (Moody's).

The Fund will invest at least 80% in the currencies of OECD countries. The foreign exchange risk against US Dollars will be largely hedged.

The Fund may invest up to 100% of its net assets in Emerging markets and 20% of its net assets in Contingent Convertible capital bonds (CoCos).

## PERFORMANCE EVOLUTION USD (NET OF FEES)



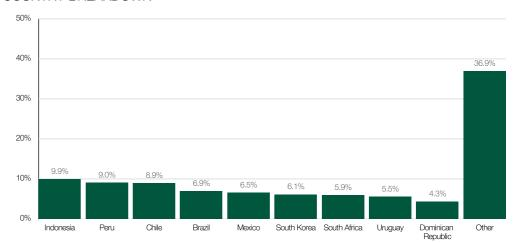
Performance over 10 years or since inception. Source of data: UBP. Exchange rate fluctuations can have a positive or a negative impact on performance. Past performance is not a reliable indicator of future results. The value of investments can fall as well as rise.

# PERFORMANCE HISTORY USD (NET OF FEES)

	October 2024	YTD	2023	2022	2021	2020	2019
UBAM - EM RESPONSIBLE INCOME	-1.58 %	5.21 %	7.32 %	-16.23 %	-1.46 %	6.39 %	11.45 %
50% ESG EMBI GBL DIV IG 50% ES	G CEMBI -2.21 %	5.07 %	7.24 %	-14.48 %	0.03 %	7.61 %	12.69 %
	3 months	6 months	1 year	3 years	5 years	10 Years	Since inception
UBAM - EM RESPONSIBLE INCOME	1.58 %	5.36 %	13.72 %	-5.95 %	-0.39 %	15.45 %	19.12 %
50% ESG EMBI GBI DIV IG 50% ES	3 CEMBI 1 03 %	5 58 %	11.88 %	-3.87 %	4 07 %	31 41 %	39 98 %

Since launch. Source of data: UBP. Exchange rate fluctuations can have a positive or a negative impact on performance. Past performance is not a reliable indicator of future results. The value of investments can fall as well as rise. Past performance figures are stated in the currency of the share class and calculated with dividends reinvested; they are free of ongoing charges. The calculation does not take into account sales commissions and other fees, taxes and applicable costs to be paid by the investor. For example, with an investment of EUR 100, the actual investment would amount to EUR 99 in the case of an entrance fee of 1%. At investor level, additional costs may also be incurred (e. g. front-end load or custody fee charged by the financial intermediary)

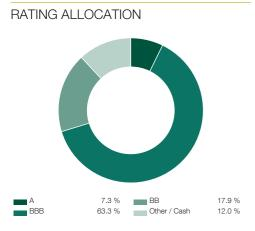
### COUNTRY BREAKDOWN



■ UBAM - EM RESPONSIBLE INCOME OPPORTUNITIES

Source of data: UBF

### **UBAM - EM RESPONSIBLE INCOME OPPORTUNITIES**



Asset	Coupon	Maturity	Fund weight	
TREASURY BILL		23.01.2025	6.4%	
INDONESIA (REPUBLIC OF)	4.7%	10.02.2034	4.5%	
DOMINICAN REPUBLIC (GOVERNMENT)	6.6%	01.06.2036	3.4%	
URUGUAY (ORIENTAL REPUBLIC OF)	5.8%	28.10.2034	2.7%	
PERU (REPUBLIC OF)	2.8%	23.01.2031	2.3%	
STAR ENERGY GEOTHERMAL DARAJAT II	4.9%	14.10.2038	2.2%	
SK HYNIX INC	5.5%	16.01.2029	2.2%	
PARAGUAY REPUBLIC OF (GOVERNMENT)	4.7%	27.03.2027	2.1%	
STANDARD CHARTERED PLC	6.3%	06.07.2034	2.0%	
BANCO DE CREDITO DEL PERU	5.9%	11.01.2029	2.0%	

Source of data: UBF

# PORTFOLIO COMPOSITION MONTHLY EVOLUTION

	October	September	August	July	June
Weight of the top ten holdings	29.60 %	26.68 %	28.33 %	28.17 %	28.01 %
Number of holdings	79	82	82	85	86

#### Source of data: UBF

### **ADMINISTRATION**

### **Management Company**

UBP Asset Management (Europe) S.A., 287-289, route d'Arlon, L-1150 Luxembourg

#### General distributor, Swiss representative and Swiss paying agent

Union Bancaire Privée, UBP SA, 96-98 rue du Rhône, CH-1211 Geneva 1

#### Administrative agent, registrar and transfer agent

CACEIS Bank Luxembourg Branch, 5, allée Scheffer, L-2520 Luxembourg

### Custodian bank

BNP Paribas S.A.Luxembourg Branch 60 avenue J.F. Kennedy, L-1855 Luxembourg

Deloitte Audit S.à.r.I, 20 Boulevard de Kockelscheuer, L-1821 Luxembourg

# Legal form

UBAM is a Luxembourg SICAV (UCITS, Part I of the Luxembourg law of 17/12/2010)

### REGISTRATION AND DOCUMENTATION

#### Countries where Distribution is Authorised

Depending on the country, certain share classes may or may not be registered for public distribution. The registered share classes are recorded in a Key Investor Information Document (KIID). Investors are invited to inform themselves about the registered share classes or to request copies of the relevant KIIDs from the fund's headquarters, the general distributor (Union Bancaire Privée, UBP SA, Geneva), or from the local representative for their country.

Registered Office UBP Asset Management (Europe) S.A., 287-289, route d'Arlon, L-1150 Luxembourg

Representatives

Austria Erste Bank der Österreichischen Sparkassen AG, 21 Graben, A-1010 Wien

Caceis Belgium Fund Administration Service & Technology Network Belgium, Avenue du Port Belgium

86 C, b320, B-1000 Bruxelles

France Caceis Bank, 1-3, Place Valhubert, F-75206 Paris Cedex 13

Italy

State Street Bank S.p.A., con sede legale in Via Ferrante Aporti, 10, 20125 Milano Allfunds Bank S.A., via Santa Margherita 7, 20121 Milano BNP Paribas Securities Services, Succursale di Milano, con sede in Milano, Piazza Lina Bo

Bardi 3, 20124 Milano

Portugal BEST - Banco Electronico de Serviço Total S.A., Praça Marquês de Pompal, no. 3 - 3° 1250

Union Bancaire Privee, UBP SA, Singapore Branch, Level 38, One Raffles Quay, North Singapore

Tower, Singapore 048583

Spain

Allfunds Banks S.a., 57 Nuria, E-28034 Madrid UBP Gestion Institutional S.A., Avenida Diagonal 520 2°, 2a-B, E-08006 Barcelona

Sweden Skandinaviska Enskilda Banken AB (PUBL) ("SEB"), 106 40 Stockholm Union Bancaire Privée, UBP SA, 96-98 rue du Rhône, CH-1211 Genève 1 Switzerland United Kingdom Union Bancaire Privée, 26-37 Seymour Mews, London, W1H 6BN

OTHER COUNTRIES Countries where distribution is authorised: Chile, Finland, Netherlands

# **GLOSSARY**

### Benchmark

Index used as basis for measuring the performance of an investment fund. Also called reference index or comparison index.

### **Derivatives**

Derivatives are financial instruments whose prices depend on the price movements in a Lerivatives are financial instruments whose prices depend on the price movements in a reference variable, known as the underlying. Underlying assets may be shares, equity indices, government bonds, currencies, interest rates, commodities like wheat and gold, or also swaps. Derivative financial instruments may be unconditional forward transactions or they may be options. They are traded either on futures and options exchanges on standardised terms, or over-the-counter (OTC) on freely negotiated terms. Changes in the price of the underlying lead in certain situations to considerably higher price fluctuations in the derivative. Derivatives can be used to hedge against financial risks, to speculate on price changes (trading) or to take advantage of price differences between markets (arbitrage). markets (arbitrage).

Duration is the average time to payout. This key figure is used to measure the influence of interest rate movements on the price of a bond or bond fund. Duration is defined in years (e. g. 3-year duration means that the value of a bond would increase by 3% if interest rates fall by 1% and vice versa).

### High-vield bond

Bonds with high interest rates and high risk exposure. The issuers of such securities are often companies with a low credit rating.

**High-yield fund**A fund for high-yield bonds (i.e. bonds with low credit ratings).

A rating provides information about the creditworthiness of a debtor. The higher the rating, the less likely the debtor is to default. A distinction is made between high-quality (investment grade) and speculative bonds (high-yield or junk bonds). For investment-grade bonds, Standard & Poor's issues ratings from AAA to BBB, while Moody's ratings range from Aaa to Baa.

Credit default swap (CDS)
A credit default swap (CDS) is a kind of insurance against the risk of credit default.
Upon conclusion of a credit default swap agreement, the protection seller pledges himself to pay compensation to the protection buyer if a specified credit event occurs (eg default or late payment). In return, the protection seller receives a premium. The amount of the CDS premium depends primarily on the creditworthiness of the reference debtor, the definition of the credit event and the maturity of the contract.

This is a marketing document and is intended for informational and/or marketing purposes only. It is intended to be used only by the person(s) to whom it was delivered. Inis is a marketing document and is intended for informational and/or marketing purposes only. It is intended to be used only by the person(s) to whom it was delivered. It may not be reproduced (in whole or in part) or delivered, given, sent, or in any other way made accessible, to any other person without the prior written approval of Union Bancaire Privée, UBP SA or any entity of the UBP Group (UBP). In particular, this document does not constitute an offer or solicitation to any person in Jersey. This document reflects the opinion of UBP as of the date of issue. This document is for distribution only to persons who are Professional Clients in Switzerland or Professional Clients or an equivalent category of investor in any other jurisdiction as defined by the relevant laws (all such persons together being referred to as "Relevant Persons").

This document is directed only at Relevant Persons and must not be acted on or relied on by persons who are not Relevant Persons. It is not intended for distribution, publication, or use, in whole or in part, in any jurisdiction where such distribution, publication, or use would be unlawful, nor is it directed at any person or entity at which it would be unlawful to direct such a document. In particular, this document may not be distributed in the United States of America and/or to US persons (including US citizens residing outside the United States of America). This document has not been produced by UBP's financial analysts and is not to be considered financial research. It is not subject to any guidelines on financial research and independence of financial analysis. Reasonable efforts have been made to ensure that the content of this document is based on information and data obtained from reliable sources. However, UBP has not

### **UBAM - EM RESPONSIBLE INCOME OPPORTUNITIES**

verified the information from third sources in this document and does not guarantee its accuracy or completeness. UBP makes no representations, provides no warranty and gives no undertaking, express or implied, regarding any of the information, projections or opinions contained herein, nor does it accept any liability whatsoever for any errors, omissions or misstatements. The information contained herein is subject to change without prior notice. UBP gives no undertaking to update this document or to correct any inaccuracies in it which may become apparent. This document may refer to the past performance of investment interests. **Past performance is not a guide to current or future results.** The value of investment interests can fall as well as rise. Any capital invested may be at risk and investors may not get back some or all of their original capital. Any performance data included in this document does not take into account fees, commissions, and expenses charged on issuance and redemption of securities, nor any taxes that may be levied. Changes in exchange rates may cause increases or decreases or investors' returns. All statements other than statements of historical fact in this document are "forward-looking statements". Forward-looking statements do not guarantee future performances. The financial projections included in this document do not constitute forecasts or budgets; they are purely illustrative examples based on a series of current expectations and assumptions which may not eventuate. The actual performance, results, financial conditions and prospects of an investment interest may differ materially from those expressed or implied by the forward-looking statements in this document as the projected or targeted returns are inherently subject to significant economic, market and other uncertainties that may adversely affect performance. UBP also disclaims any obligation to update forward-looking statements, as a result of new information, future events or otherwise. The contents of this document should addition, the tax treatment of any investment in the fund(s) mentioned herein dependent on each individual investor's circumstances.

addition, the tax treatment of any investment in the fund(s) mentioned herein depends on each individual investor's individual circumstances.

The tax treatment of any investment in a fund depends on the investor's individual circumstances and may be subject to change in the future. This document should not be deemed an offer or a solicitation to buy, subscribe to, or sell any currency, funds, products, or financial instruments, to make any investment, or to participate in any particular trading strategy in any jurisdiction where such an offer or solicitation would not be authorised, or to any person to whom it would be unlawful to make such an offer or solicitation. Telephone calls to the telephone number stated in this document may be recorded. UBP will assume that callers to this number consent to this recording.

Pursuant to Regulation (EU) 2019/2088 of the European Parliament and of the Council of 27 November 2019 on sustainabilityrelated disclosures in the financial services sector (the "Disclosures Regulation" or "SFDR"), funds are required to make certain disclosures. Funds falling under the scope of Article 6 of the SFDR are those which have been deemed not to pursue an investment approach that explicitly promotes environmental or social characteristics or aims at sustainable investment. The investments underlying such financial products do not take into account the EU or environmentally sustainable economic activities. Notwithstanding this classification, the Investment Managers may take account of certain sustainability risks and principal Adverse Impacts (PAIs) as stipulated in the SFDR are described in the fund's prospectus. Funds falling under the scope of Articles 8 or 9 of the SFDR are those subject to sustainability risks within the meaning of the SFDR. The sustainability risks and Principal Adverse Impacts (PAIs) as stipulated in the SFDR are described in the prospectus. In addition, unless otherwise specified, all funds apply the UBP Responsible Investment policy, which is available on https:

possibility of such damages.

Any subscriptions to funds not based on the funds' latest prospectuses. Pre-Contractual Template (PCT) (when applicable), KIDs or KIIDs (as appropriate), annual or semi-annual reports or

Any subscriptions to funds not based on the funds' latest prospectuses, Pre-Contractual Template (PCT) (when applicable), KIDs or KIIDs (as appropriate), annual or semi-annual reports or other relevant legal documents (the "Funds' Legal Documents") shall not be acceptable. The KIDs are also available on UBP's website, https://www.ubp.com/en/funds.html in the local language of each country where the share class is registered. The Funds' Legal Documents may be obtained free of charge from Union Bancaire Priváe, UBP SA, 96-98 rue du Rhône, P.O. Box 1320, 1211 Geneva 1, Switzerland, from UBP Asset Management (Europe) S.A., 287–289 route d'Arlon, 1150 Luxembourg, Grand Duchy of Luxembourg, and from Union Bancaire Gestion Institutionnelle (France) SAS, 116 avenue des Champs-Elysées, 75008 Paris, France. The English version of fund prospectuses as well as a summary of investor rights associated with an investment in a fund are available on www.ubp.com. The fund's management company may decide to terminate or cause to terminate the arrangements made for the marketing of its collective investment undertakings in accordance with Article 93a of Directive 2009/65/EC. The Swiss representative and paying agent of the foreign funds mentioned herein is UBP. The Funds' Legal Documents may be obtained free of charge from UBP, as indicated above.

This content is being made available in the following countries:

This content is being made available in the following countries:

Switzerland: UBP is authorised and regulated in Switzerland by the Swiss Financial Market Supervisory Authority (FINMA). The head office is Union Bancaire Privée, UBP SA, 96-98 rue du Rhône, P.O. Box 1320, 1211 Geneva 1, Switzerland.ubp@ubp.com | www.ubp.com

United Kingdom: UBP is authorised in the United Kingdom by the Prudential Regulation Authority (PRA) and is subject to regulation by the Financial Conduct Authority (FCA) and limited regulation by the PRA.

France: Sales and distribution are carried out by Union Bancaire Gestion Institutionnelle (France) SAS, a management company licensed by the French Autorité des Marchés Financiers, licence n° AMF GP98041; 116, av. des Champs Elysées I 75008 Paris, France T +33 1 75 77 80 80 Fax +33 1 44 50 16 19 www.ubpamfrance.com

Luxembourg: through UBP Asset Management (Europe) S.A., a Management Company authorised under Chapter 15 of the Law of 17 December 2010 relating to undertakings for collective investment (the "2010 Law") and an Alternative Investment Fund Manager authorised under the Law of 12 July 2013 (the "AIFM Law"), which manages undertakings for collective investment subject to Part I of the 2010 law and other types of funds which qualify as alternative investment funds. 287-289, route d'Arlon P.O. Box 79 1150 Luxembourg T +352 228 007-1 F +352 228 007-21.

subject to Part I of the 2010 law and other types of funds which qualify as alternative investment funds. 287-289, route d'Arlon P.O. Box 79 1150 Luxembourg T +352 228 007-1 F +352 228 Hong Kong: UBP Asset Management Asia Limited ("UBP AM Asia") is licensed with the Securities and Futures Commission (CE No.: AOB278) to carry out Type 1 – Dealing in Securities, Type 4 – Advising on Securities and Type 9 – Asset Management regulated activities. The document is intended only for Institutional. Corporate or Individual Professional and and the Analysis on the Analysis of this document have not been reviewed by the Securities and Futures Commission ("SFC") in Hong Kong. This product is not authorized by the SFC. The contents of this document have not been reviewed by the Securities and Futures Commission ("SFC") in Hong Kong. This product is not authorized by the SFC. The contents of this document and any attachments/links contained in it have been obtained from sources believed to be reliable, but not guaranteed.

Singapore: This document is intended only for (a) accredited investors as defined under section 4A(1)(a) of the Securities and Futures Act 2001 of Singapore ("SFA") read with regulation 2 of the Securities and Futures (Classes of Investors) Regulations 2018, and (b) institutional investors as defined under section 4A(1)(a) of the SFA read with regulation 3 of the Securities and Futures (Classes of Investors) Regulations 2018 and the Securities and Futures (Prescribed Specific Classes of Investors) Regulations 2018 and the Securities and Futures (Classes of Investors) Regulations 2018 and the Securities and Futures (Classes of Investors) Regulations 2018 and the Securities and Futures (Classes of Investors) Regulations 2018 and the Securities and Futures (Classes of Investors) Regulations 2018 and the Securities and Futures (Classes of Investors) Regulations 2018 may be astisfied, only persons who have expressly consented (or are deemed to have consented) to being treated as accredited investors and Futures