

MARKETING MATERIAL

UBAM - DYNAMIC EURO BOND

Class I+HD GBP (distribution share)

Factsheet | September 2024 For qualified investors only

FUND CHARACTERISTICS

| Legal form | UBAM is a Luxembourg SICAV (UCITS, Part I of the Luxembourg law of 17/12/2010) |
|---------------------|---|
| Fund domicile | LUXEMBOURG |
| SFDR Classification | Art. 8 |
| Currency | GBP |
| NAV | 102.86 |
| Modified Duration | 0.13 |
| Yield to maturity | 3.78 % |
| Fund's AUM | EUR 301.25 mio |
| Track record since | 01 April 2022 |
| Minimum investment | Within the sub-fund: 10'000'000 EUR or eq |
| Subscription | Daily |
| Redemption | Daily |
| Price publication | www.ubp.com |
| Management fee | 0.10 % |
| Number of holdings | 112 |
| Last dividend/Date | 02.05.2024 |
| ISIN | LU2258285043 |
| Telekurs | 58664707 |
| Bloomberg ticker | UBDEBIG LX |
| Index | ESTR CAP (ex EONIA CAP 7D) - RI - H - GBP |

The index is for information purposes only. The investment objective does not aim at replicating the benchmark.

SPECIFIC RISKS

Counterparty risk, credit risk, ESG and Sustainability risk, liquidity risk

Further information on the fund's potential risks can be found in the prospectus or in the Key Investor Information Documents or Key Information Documents available on www.ubp.com. Any capital invested may be at risk and investors may not get back some or all of their original capital

| | Fund | Index |
|------------------------------------|-------|-------|
| ESG Quality Score | 7.41 | |
| Environmental | 7.50 | |
| Social | 4.69 | |
| Governance | 5.96 | |
| Weighted Average Carbon Intensity* | 53.73 | |

Source: @2024 MSCI ESG Research LLC - Reproduced by *(tons C02e/\$M Sales) - corporate issuers *(tons C02e/\$M GDP Nominal) - sovereign issuers

Portfolio invested in short-term euro-denominated bonds

ABOUT THE FUND

The Fund seeks to grow your capital and generate income primarily by investing in bonds.

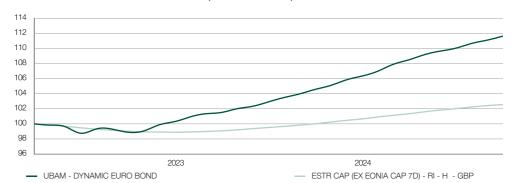
It is an actively managed, well diversified portfolio mainly made up of securities denominated in Euros

The Fund may invest up to 20% of its net assets in High yield and 10% of its net assets in Emerging markets.

High yield bonds are issued by companies whose business is more sensitive to the economic cycle and pay higher interest. The return on such securities, in the same way as their level of risk, is therefore higher than traditional bond products.

To achieve its aims the Fund invests in a variety of bonds issued by worldwide companies. The portfolio aims for an economic profile similar to that of a floating-rate note (FRN). FRN are bonds with variable interest rates and their prices are mostly not affected by variations due to change in market interest rates. The portfolio's average maturity will not exceed three years.

PERFORMANCE EVOLUTION GBP (NET OF FEES)



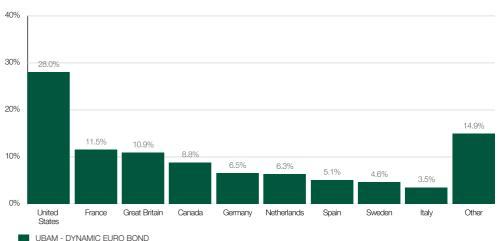
Performance over 10 years or since inception. Source of data: UBP. Exchange rate fluctuations can have a positive or a negative impact on performance. Past performance is not a reliable indicator of future results. The value of investments can fall as well as rise.

PERFORMANCE HISTORY GBP (NET OF FEES)

| September 2024 YTD 2023 2022 UBAM - DYNAMIC EURO BOND 0.47 % 4.96 % 6.01 % 0.31 % ESTR CAP (EX EONIA CAP 7D) - RI - H - GBP 0.13 % 1.88 % 1.78 % -1.11 % UBAM - DYNAMIC EURO BOND 1.45 % 2.89 % 6.75 % 10 Years Since inception UBAM - DYNAMIC EURO BOND 1.45 % 2.89 % 6.75 % 11.62 % ESTR CAP (EX EONIA CAP 7D) - RI - H - GBP 0.53 % 1.20 % 2.55 % 2.55 % | | (|) | | | | | |
|---|---|----------|----------|--------|---------|---------|----------|--------------------|
| ESTR CAP (EX EONIA CAP 7D) - RI - H - GBP 0.13 % 1.88 % 1.78 % -1.11 % 3 months 6 months 1 year 3 years 5 years 10 Years Since inception UBAM - DYNAMIC EURO BOND 1.45 % 2.89 % 6.75 % 11.62 % | | | YTD | 2023 | 2022 | | | |
| Bar of the second se | UBAM - DYNAMIC EURO BOND | 0.47 % | 4.96 % | 6.01 % | 0.31 % | | | |
| UBAM - DYNAMIC EURO BOND 1.45 % 2.89 % 6.75 % 11.62 % | ESTR CAP (EX EONIA CAP 7D) - RI - H - GBP | 0.13 % | 1.88 % | 1.78 % | -1.11 % | | | |
| | | 3 months | 6 months | 1 year | 3 years | 5 years | 10 Years | Since inception |
| ESTR CAP (EX EONIA CAP 7D) - RI - H - GBP 0.53 % 1.20 % 2.55 % 2.55 % | UBAM - DYNAMIC EURO BOND | 1.45 % | 2.89 % | 6.75 % | | | | 11.62 % |
| | ESTR CAP (EX EONIA CAP 7D) - RI - H - GBP | 0.53 % | 1.20 % | 2.55 % | | | | 2.55 % |

Since launch. Source of data: UBP. Exchange rate fluctuations can have a positive or a negative impact on performance. Past performance is not a reliable indicator of future results. The value of investments can fall as well as rise. Past performance figures are stated in the currency of the share class and calculated with dividends reinvested; they are free of ongoing charges. The calculation does not take into account sales commissions and other fees, taxes and applicable costs to be paid by the investor. For example, with an investment to EUR 109, the actual investment would amount to EUR 99 in the case of an entrance fee of 1%. At investor level, additional costs may also be incurred (e. g. front-end load or custody fee charged by the investment would amount to EUR 109. by the financial intermedia

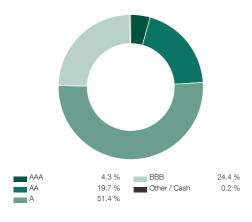
COUNTRY BREAKDOWN



Please see important information at the end of this document. / Source of the data: UBP UBP PRODUCT INFORMATION | UBPFUNDS@UBP.CH | 96-98 RUE DU RHÔNE | CH-1211 GENEVA 1 | WWW.UBP.COM

UBAM - DYNAMIC EURO BOND

RATING ALLOCATION



Source of data: UBE

ADMINISTRATION

Management Company

UBP Asset Management (Europe) S.A., 287-289, route d'Arlon, L-1150 Luxembourg

General distributor, Swiss representative and Swiss

paying agent Union Bancaire Privée, UBP SA, 96-98 rue du Rhône, CH-1211 Geneva 1

Administrative agent, registrar and transfer agent CACEIS Bank Luxembourg Branch, 5, allée Scheffer

L-2520 Luxembourg

Custodian bank

BNP Paribas S.A. Luxembourg Branch 60 avenue J.F. Kennedy, L-1855 Luxembourg

Deloitte Audit S.à.r.l, 20 Boulevard de Kockelscheuer, L-1821 Luxembourg

Legal form

UBAM is a Luxembourg SICAV (UCITS, Part I of the Luxembourg law of 17/12/2010)

TOP TEN BOND HOLDINGS

| Asset | Coupon | Maturity | Fund weight |
|-----------------------------|--------|------------|---------------------|
| DANSKE BANK A/S | 4.3% | 10.04.2027 | 2.3% |
| BANCO SANTANDER SA | 4.4% | 29.01.2026 | 2.2% |
| HSBC HOLDINGS PLC | 4.4% | 24.09.2026 | 2.2% |
| BANK OF AMERICA CORP | 4.5% | 22.09.2026 | 2.0% |
| GOLDMAN SACHS GROUP INC/THE | 4.5% | 23.09.2027 | 1.9% |
| BANK OF NOVA SCOTIA | 4.0% | 10.06.2027 | 1.8% |
| WELLS FARGO & COMPANY | 4.4% | 22.07.2028 | 1.8% |
| COOPERATIEVE RABOBANK UA | 4.2% | 16.07.2028 | 1.8% |
| INTESA SANPAOLO SPA | 4.3% | 16.11.2025 | 1.7% |
| BANK OF MONTREAL | 4.2% | 12.04.2027 | 1.7% |
| | | | Source of data: UBP |

PORTFOLIO COMPOSITION MONTHLY EVOLUTION

| | September | August | July | June | Мау |
|--------------------------------|-----------|---------|---------|---------|-------------------|
| Weight of the top ten holdings | 19.19 % | 19.69 % | 19.34 % | 19.96 % | 20.71 % |
| Number of holdings | 112 | 109 | 110 | 107 | 104 |
| | | | | So | urce of data: UBP |

REGISTRATION AND DOCUMENTATION

Countries where Distribution is Authorised

Depending on the country, certain share classes may or may not be registered for public distribution. The registered share classes are recorded in a Key Investor Information Document (KIID). Investors are invited to inform themselves about the registered share classes or to request copies of the relevant KIIDs from the fund's headquarters, the general distributor (Union Bancaire Privée, UBP SA, Geneva), or from the local representative for their country.

| Registered Office | UBP Asset Management (Europe) S.A., 287-289, route d'Arlon, L-1150 Luxembourg |
|-------------------|--|
| Representatives | |
| Austria | Erste Bank der Österreichischen Sparkassen AG, 21 Graben, A-1010 Wien |
| Belgium | Caceis Belgium Fund Administration Service & Technology Network Belgium, Avenue du Port 86 C, b320, B-1000 Bruxelles |
| France | Caceis Bank, 1-3, Place Valhubert, F-75206 Paris Cedex 13 |
| Italy | State Street Bank S.p.A., con sede legale in Via Ferrante Aporti, 10, 20125 Milano Allfunds Bank S.A., via Santa Margherita 7, 20121 Milano BNP Paribas Securities Services, Succursale di Milano, con sede in Milano, Piazza Lina Bo Bardi 3, 20124 Milano |
| Portugal | BEST - Banco Electronico de Serviço Total S.A., Praça Marquês de Pompal, no. 3 - 3° 1250 - 161 Lisboa |
| Singapore | Union Bancaire Privee, UBP SA, Singapore Branch, Level 38, One Raffles Quay, North Tower, Singapore 048583 |
| Spain | Allfunds Banks S.a., 57 Nuria, E-28034 Madrid UBP Gestion Institutional S.A., Avenida Diagonal 520 2°, 2a-B, E-08006 Barcelona |
| Sweden | Skandinaviska Enskilda Banken AB (PUBL) ("SEB"), 106 40 Stockholm |
| Switzerland | Union Bancaire Privée, UBP SA, 96-98 rue du Rhône, CH-1211 Genève 1 |
| United Kingdom | Union Bancaire Privée, 26-37 Seymour Mews, London, W1H 6BN |
| OTHER COUNTRIES | Countries where distribution is authorised : Finland, Netherlands |

GLOSSARY

Benchmark

Index used as basis for measuring the performance of an investment fund. Also called reference index or comparison index.

Derivatives

Derivatives are financial instruments whose prices depend on the price movements in a reference variable, known as the underlying. Underlying assets may be shares, equity indices, government bonds, currencies, interest rates, commodities like wheat and gold, or also swaps. Derivative financial instruments may be unconditional forward transactions or they may be options. They are traded either on futures and options exchanges on standardised terms, or over-the-counter (OTC) on freely negotiated terms. Changes in the price of the underlying lead in certain situations to considerably higher price fluctuations in the derivative. Derivatives can be used to hedge against financial risks, to speculate on price changes (trading) or to take advantage of price differences between markets (arbitrage).

Duration

Duration is the average time to payout. This key figure is used to measure the influence of interest rate movements on the price of a bond or bond fund. Duration is defined in years (e. g. 3-year duration means that the value of a bond would increase by 3% if interest rates fall by 1% and vice versa).

High-yield bond

Bonds with high interest rates and high risk exposure. The issuers of such securities are often companies with a low credit rating.

High-yield fund

A fund for high-yield bonds (i.e. bonds with low credit ratings).

Investment grade A rating provides information about the creditworthiness of a debtor. The higher the high-quality (investment grade) and speculative bonds (high-yield or junk bonds). For investment-grade bonds, Standard & Poor's issues ratings from AAA to BBB, while Moody's ratings range from Aaa to Baa.

Credit default swap (CDS)

A credit default swap (CDS) is a kind of insurance against the risk of credit default. Upon conclusion of a credit default swap agreement, the protection seller pledges himself to pay compensation to the protection buyer if a specified credit event occurs (eg default or late payment). In return, the protection seller receives a premium. The amount of the CDS premium depends primarily on the creditworthiness of the reference debtor, the definition of the credit event and the maturity of the contract.

THIS IS A MARKETING DOCUMENT. It reflects the opinion of Union Bancaire Privée, UBP SA or any entity of the UBP Group (hereinafter "UBP") as of the date of issue. It is not intended for distribution, publication, or use in any jurisdiction where such distribution, publication, or use would be unlawful, nor is it directed at any person or entity at which it would be unlawful to direct such a document. This document has been made on a best-effort basis, is furnished for information purposes only and does not constitute an offer or a recommendation to purchase or sell any security, unless otherwise provided for in the present disclaimer. The opinions herein do not take into account individual investors' circumstances, objectives, or needs. Each investor must make his own independent decisions regarding any securities or financial instruments mentioned herein. Before entering into any transaction, each investor is urged to consider the suitability of the transaction in relation to his particular circumstances and to independently review, with professional advisors as necessary, the specific risks incurred, in particular at financial, regulatory and take herein.

tax levels. The information and analysis contained herein has been based on sources believed to be reliable. However, UBP does not guarantee its timeliness, accuracy, or completeness, nor does it accept any liability for any loss or damage resulting from its use. All information and opinions are subject to change without notice. **PAST PERFORMANCE IS NO GUARANTEE OF**

Please see important information at the end of this document. / Source of the data: UBF

UBP PRODUCT INFORMATION | UBPFUNDS@UBP.CH | 96-98 RUE DU RHÔNE | CH-1211 GENEVA 1 | WWW.UBP.COM

UBAM - DYNAMIC EURO BOND

CURRENT OR FUTURE RETURNS. This document has not been produced by UBP's financial analysts and is not to be considered as financial research. The investments mentioned herein

CURRENT OR FUTURE RETURNS. This document has not been produced by UBP's financial analysts and is not to be considered as financial research. The investments mentioned herein may be subject to risks that are difficult to quantify and to integrate into the valuation of investments. The present document constitutes neither an offer nor a solicitation to subscribe for shares in the fund(s) or sub-fund(s) mentioned, in any jurisdiction where such an offer or solicitation would not be authorised, or to any person to whom it would be unlawful to make such an offer or solicitation. It does not replace the prospectus or any other legal documents that can be obtained free of charge from the registered office of the funds. Any subscriptions not based on the funds' latest prospectuses, KIDs or KIIDs (as appropriate), annual or semi-annual reports or other relevant legal documents (the "Funds' Legal Documents") shall not be acceptable. The KID is also available in the local language of each country where the share class is registered and available on UBP Website: https://www.ubp.com/en/funds.html. The Funds' Legal Documents may be obtained free of charge from Union Bancaire Privée, UBP SA, 96-98 rue du Rhône, P.O. Box 1320, 1211 Geneva 1, Switzerland (UBP), from UBP Asset Management (Europe) S.A., 287–289 route of Arlon, 1150 Luxembourg, Grand Duchy of Luxembourg. English version of the prospectus of the Fund as a summary of investor rights associated with an investment in the Fund are available on www.ubp.com. The fund's management company may decide to terminate or cause to terminate the arrangements may be obtained free of charge from UBP. Asset Management (Europe) S.A., 287–289 route of Arlon, 1150 Luxembourg, Grand Duchy of Luxembourg. English version of the prospectus of the foreign funds mentioned herein is UBP. The Funds' Legal Documents may be obtained free of charge from UBP, as indicated above. The fund's management company may decide to terminate the arrangements made for the marketing of its collective investm

This content is being made available in the following countries: Switzerland: UBP is authorised and regulated in Switzerland by the Swiss Financial Market Supervisory Authority (FINMA). The head office is Union Bancaire Privée, UBP SA, 96-98 rue du Rhône, P.O. Box 1320, 1211 Geneva 1, Switzerland.ubp@ubp.com | www.ubp.com United Kingdom: UBP is authorised in the United Kingdom by the Prudential Regulation Authority (PRA) and is subject to regulation by the Financial Conduct Authority (FCA) and limited

Rhône, P.O. Box 1320, 1211 Geneva 1, Switzerland.ubp@ubp.com **United Kingdom:** UBP is authorised in the United Kingdom by the Prudential Regulation Authority (PRA) and is subject to regulation by the Financial Conduct Authority (FCA) and limited regulation by the PRA. **France:** Sales and distribution are carried out by Union Bancaire Gestion Institutionnelle (France) SAS, a management company licensed by the French Autorité des Marchés Financiers, -licence n° AMF GP98041; 116, av. des Champs Elysées I 75008 Paris, France T +33 1 75 77 80 80 Fax +33 1 44 50 16 19 www.ubpamfrance.com **Luxembourg:** through UBP Asset Management (Europe) S.A., a Management Company authorised under Chapter 15 of the Law of 17 December 2010 relating to undertakings for collective investment (the "2010 Law") and an Alternative Investment Fund Manager authorised under the Law of 12 July 2013 (the "AIFM Law"), which manages undertakings for collective investment subject to Part I of the 2010 law and other types of funds which qualify as alternative investment funds. 287-289, route d'Arlon P.O. Box 79 1150 Luxembourg T +352 228 007-1 F +352 228 007 221

subject to Part I of the 2010 law and other types of funds which qualify as alternative investment funds. 287-289, route d'Arlon P.O. Box 79 1150 Luxembourg T +352 228 007-1 F +352 007 007 F