

Pictet CH - Sovereign Short-Term Money Market USD - J dy

Investment Process

To actively manage the fund, the

investment manager uses market,

interest rate and credit risk analysis to

select securities that it believes offer the

best risk-adjusted returns. The manager

constructs its portfolio in accordance with Pictet Asset Management's

responsible investment principles. It

ESG profile. The fund's investment

European Union's regulations on

sustainable investment information.

mainly selects investments with a high

policy is similar to that of an "Article 8" financial product according to the

INVESTMENT OVERVIEW

Objective

Generate a stable return and preserve the value of your investment, while taking into account environmental, social and governance (ESG) criteria. **Reference Index**

The fund is managed without reference to an index.

Portfolio Assets

The fund invests primarily in government instruments and highly rated short maturity government bonds. These investments are denominated or hedged in US dollars so that the exchange rate risk is non-existent or limited.

Past 12-month performance (Net of fees*)

0.50 106.00 0.48 105 00 0.46 104.00 Monthly 0.44 mulat 103 00 0.42 102.00 0.40 101.00 0.38 0.36 100.00 01.2024 02.2024 03.2024 04.2024 05.2024 06.2024 07.2024 08.2024 09.2024 10.2024 11.2024 12.2024 01.2025 Pictet CH - Sovereign Short-Term Money Market USD - J dy (Monthly) Pictet CH - Sovereign Short-Term Money Market USD - J dy (Cumulative)

PERFORMANCE DISCLOSURES

The published performance represents past data. Past performance may not be a reliable guide to future performance. There is no guarantee that the same yields will be obtained in the future. The value and income of any of your investments may fluctuate with market conditions and may lose some or all its value. The fund may be affected by changes in currency exchange rates, which can have an adverse effect on the value or income of the fund. Monthly factsheet Marketing material Data as at 31.01.2025

At a glance

NAV/share	USD 1 066.58
Fund size (mio)	USD 1 639
Positions	76
Weighted average life (WAL)	52
Weighted average maturity (WAM)	52

SFDR Classification¹

	Article		Article		Artic			
	6		8		()		
Risk	category	y SRI2						
1	2	3	4	5	6	7		

/	>
	/
Lower risk	Higher risk

General information

FundNAV TypeVNAVFund RatingMoody's-Aaa-mfDomicileSwitzerlandInception date26.03.2008Share class currencyUSDCompartment currencyUSDDividendDistributedDividend frequencyYearlyISINCH0038911514BloombergPICSVUJ SWOrder deadlineT CET 11:00Settlement dateT(subscription)T	Open to Retail Investors	Yes
investments Money Market Category Short-Term Money Market Fund NAV Type VNAV Fund Rating Moody's-Aaa-mf Domicile Switzerland Inception date 26.03.2008 Share class currency USD Compartment currency USD Dividend Distributed Dividend frequency Yearly ISIN CH0038911514 Bloomberg PICSVUJ SW Order deadline T CET 11:00 Settlement date T (subscription) NAV calculation Daily Min. investment horizon 1	Legal form	
Fund NAV Type VNAV Fund Rating Moody's-Aaa-mf Domicile Switzerland Inception date 26.03.2008 Share class currency USD Compartment currency Dividend Dividend frequency Yearly ISIN CH0038911514 Bloomberg PICSVUJ SW Order deadline T CET 11:00 Settlement date (subscription) NAV calculation Daily Min. investment horizon	Regulatory status	
Fund RatingMoody's-Aaa-mfDomicileSwitzerlandInception date26.03.2008Share class currencyUSDCompartment currencyUSDDividendDistributedDividend frequencyYearlyISINCH0038911514BloombergPICSVUJ SWOrder deadlineT CET 11:00Settlement dateT(subscription)NAV calculationMin. investment horizon1	Money Market Category	Short-Term Money Market Fund
DomicileSwitzerlandInception date26.03.2008Share class currencyUSDCompartment currencyUSDDividendDistributedDividend frequencyYearlyISINCH0038911514BloombergPICSVUJ SWOrder deadlineT CET 11:00Settlement dateT(subscription)DailyMAV calculationDaily	NAV Type	VNAV
Inception date 26.03.2008 Share class currency USD Compartment currency USD Dividend Method Distributed Dividend frequency Yearly ISIN CH0038911514 Bloomberg PICSVUJ SW Order deadline T CET 11:00 Settlement date T (subscription) NAV calculation Daily Min. investment horizon 1	Fund Rating	Moody's-Aaa-mf
Share class currency USD Compartment currency USD Dividend Distributed Dividend frequency Yearly ISIN CH0038911514 Bloomberg PICSVUJ SW Order deadline T CET 11:00 Settlement date T (subscription) NAV calculation Daily Min. investment horizon 1	Domicile	Switzerland
Compartment currencyUSDDividendDistributedDividend frequencyYearlyISINCH0038911514BloombergPICSVUJ SWOrder deadlineT CET 11:00Settlement dateT(subscription)NAV calculationMAV calculationDailyMin. investment horizon1	Inception date	26.03.2008
Dividend Distributed Dividend frequency Yearly ISIN CH0038911514 Bloomberg PICSVUJ SW Order deadline T CET 11:00 Settlement date T (subscription) NAV calculation Daily Min. investment horizon 1	Share class currency	USD
Dividend frequency Yearly ISIN CH0038911514 Bloomberg PICSVUJ SW Order deadline T CET 11:00 Settlement date T (subscription) NAV calculation Daily Min. investment horizon 1	Compartment currency	USD
ISIN CH0038911514 Bloomberg PICSVUJ SW Order deadline T CET 11:00 Settlement date T (subscription) NAV calculation Daily Min. investment horizon 1	Dividend	Distributed
Bloomberg PICSVUJ SW Order deadline T CET 11:00 Settlement date T (subscription) NAV calculation Daily Min. investment horizon 1	Dividend frequency	Yearly
Order deadline T CET 11:00 Settlement date T (subscription) NAV calculation Daily Min. investment horizon 1	ISIN	CH0038911514
Settlement date T (subscription) NAV calculation Daily Min. investment horizon 1	Bloomberg	PICSVUJ SW
(subscription) NAV calculation Daily Min. investment horizon 1	Order deadline	T CET 11:00
Min. investment horizon 1		T
	NAV calculation	Daily
		1

Management team

David Gorgone, Sylvian Mauron

 Equivalence determined based on the investment policy. Refer to the Glossary.
The source of the SRI is the latest published KID of the share class. Please refer to the Risk Considerations for more information.

1 | Pictet CH Sovereign Short Term Money Market USD J dy



Effective Fees (%)

Ongoing Costs (OCR)	0.14
Performance Fee	-
Max. entry fee ¹	5.00
Max. exit fee ¹	1.00
Max. conversion fee ¹	-

Source: Pictet Asset Management

Please refer to the glossary for definition and to the Performance Fees Calculation Method, if any.

¹Charged by the distributor.

PERFORMANCE

Annualised (%)

Portfolio characteristi

Annualised volatility (over 3 years) %	0.52
Current yield (net of fees)%	4.28
Last dividend	45.55
Dividend date	25.11.2024

Source: Pictet Asset Management 31.01.2025

	1 YEAR	3 YEARS	5 YEARS	SINCE INC.
Fund	5.27	4.17	2.62	1.37
Reference index	-	-	-	-

Cumulative (%)

	YTD	1 MONTH	3 MONTHS	6 MONTHS	1 YEAR	2 YEARS	3 YEARS	5 YEARS	SINCE INC.
Fund	0.36	0.36	1.19	2.51	5.27	10.79	13.02	13.81	25.69
Reference index	-	-	-	-	-	-	-	-	-

Calendar Year (%)

	2024	2023	2022	2021	2020	2019	2018	2017	2016	2015
Fund	5.36	5.13	1.66	0.08	0.76	2.32	2.03	1.23	0.66	0.23
Reference index	-	-	-	-	-	-	-	-	-	-

Source: Pictet Asset Management 31.01.2025

Past performance may not be a reliable guide to future performance. All forms of investment involve risk. The value of investments and the income derived from them is not guaranteed and it can fall as well as rise and you may not get back the original amount invested. Please refer to the Risk Considerations and to the prospectus for more information.

RISK CONSIDERATIONS

The summary risk indicator is a guide to the level of risk of this product compared to other products. It shows how likely it is that the product will lose money because of movements in the markets or because we are not able to pay you. The risk indicator assumes you keep the product for 1 month(s). The actual risk can vary significantly if you cash in at an early stage and you may get back less. This product may be exposed to further risks that are not included in the Summary Risk Indicator, for example:

- Currency risk: where your reference currency differs from the currency of the share class, you will receive payments in a different currency, so the final return you will get depends on the exchange rate between the reference currency and your local currency.
- Financial derivatives risk: the leverage resulting from derivatives

amplifies losses in certain market conditions.

 Sustainability risk: the risk arising from any environmental, social or governance events or conditions that, were they to occur, could cause a material negative impact on the value of the investment.

Further information can be found in the prospectus. This product does not include any protection from future market performance so you could lose some or all of your investment.

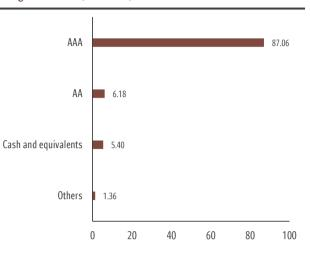
2

PORTFOLIO BREAKDOWN

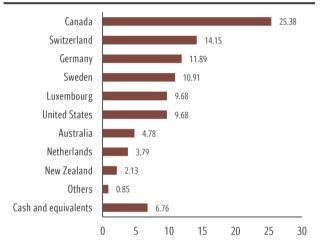
Top 10 Holdings (% of asset)

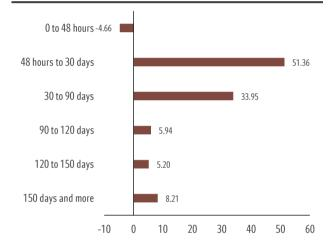
Cp Sweden Kingdm Of Zero % 11.02.2025	2.75
Cp Sweden Kingdm Of Zero % 11.03.2025	2.70
Canada T-Bill Zero% 27.02.2025 Uns	2.59
Snb Bill Zero% 24.02.2025 Uns	2.55
Canada T-Bill Zero% 12.03.2025 Uns	2.39
Cp Sweden Kingdm Of Zero % 12.02.2025	2.05
Canada T-Bill Zero% 12.02.2025 Uns	2.00
Canada T-Bill Zero% 09.04.2025 Uns	1.99
Canada T-Bill Zero% 07.05.2025 Uns	1.79
Canada T-Bill Zero% 04.06.2025 Uns	1.78

Ratings breakdown (% of asset)



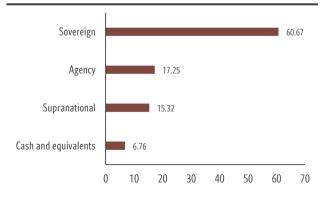
Risk Country (% of asset)





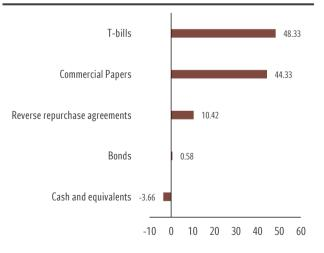
Source: Pictet Asset Management 31.01.2025

Economic sector (% of asset)



Asset allocation (% of asset)

Maturity profile (% of asset)



3 Pictet CH Sovereign Short Term Money Market USD J dy

FINANCIAL GLOSSARY

Conversion fee

Fee paid for the transfer of shares of one unit/share class to another unit/share class.

Inception date

The inception date is the date taken into account for the start of performance calculation. It corresponds to the launch date.

NAV

An acronym of net asset value. Ongoing Costs

The ongoing costs figure is based on expenses for the last 12 months. This figure may vary from year to year. It includes the management fees and other administrative or operating costs. It excludes performance fees and portfolio transaction costs, except in the case of an entry/exit charge paid by the Compartment when buying or selling units/shares in another collective investment undertaking. For funds created less than 12 months ago, future costs are estimated.

Order deadline

Deadline for remittance of orders to the transfer agent in Luxembourg as set out in the relevant annexes to the prospectus. You may be required to submit your orders to your financial advisor or fund distributor by an earlier cut-off time. Rating

The rating is a score awarded by rating agencies reflecting their opinion on the creditworthiness of an issuer.

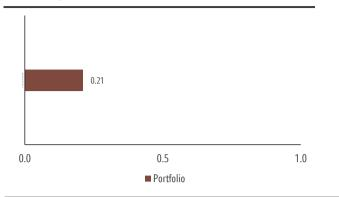
SRI

The Summary Risk Indicator (SRI) is defined by the PRIIPs regulation and is designed to show the relative risk of a product, using a combination of market and credit risk measures. Standard deviation and annualised volatility

Annualised volatility is a risk indicator showing the extent of the price fluctuations of a security or fund unit compared to its average price over a given period. The higher the volatility, the greater the fluctuations. Variable Net Asset Value (VNAV) Variable Net Asset Value or VNAV, refers to funds which use mark-tomarket and mark to model accounting models to value their assets. Weighted average life (WAL) WAL stands for 'Weighted Average Life'. It is used as an indication of credit risk. Weighted average maturity (WAM) WAM stands for 'Weighted Average Maturity'. It is used as an indication of interest rate risk.

ENVIRONMENTAL, SOCIAL AND GOVERNANCE (ESG) METRICS

GHG Intensity of investee countries (KtC02e/GDPm)



Eligible: portfolio 61% Covered : portfolio 61%

Eligible corresponds to all instruments excluding cash, sovereign and quasi sovereign bond issuers. Portfolio and index weights are rebased on the eligible part. A minimum coverage of 50% is required to compute ESG indicators. Covered corresponds to securities or single line derivatives for which data is available. Calculations exclude short positions. Source: Pictet Asset Management, Maplecroft, as of 31.01.2025

Investee countries subject to social violations (number)

PORTFOLIO	REFERENCE INDEX
0	
Eligible: portfolio 61%	
Covered: Portfolio 61%	

Portfolio exposure: 0%

Number of investee countries subject to social violations as referred to in international treaties and conventions, United Nations principles and, where applicable, national law. Information is based on by third-party data and may not reflect our internal view.

Part of this publication may contain proprietary information from third-party data providers (Sustainalytics, ISS) that may not be reproduced, used, disseminated, modified nor published in any manner without their written consent. Nothing contained in this publication shall be construed as to make a representation or warranty, express or implied, regarding the advisability to invest in or include companies in investable universes and/or portfolios. The information is provided as is and, therefore Sustainalytics assumes no responsibility for errors or omissions. Sustainalytics cannot be held liable for damage arising from the use of this publication or information contained herein in any manner whatsoever. Please, refer to the additional information in the ESG Glossary.

This Compartment

Is equivalent to Article 8 of SFDR 1

Takes into account sustainability risks (2)

Promotes environmental or social characteristics and seeks to mitigate "Principal Adverse Impacts"

Applies exclusion criteria related to weapons, fossil fuels, addictive products and companies in breach of international norms (3)

Upholds good corporate governance practices

Conducts engagement and, where relevant, exercises voting rights

(1) Equivalence determined based exclusively on the investment policy.

(2) Sustainability risks include climate transition, physical and other environmental risks, social risks and governance risks. For more information on ESG classification, sustainability risks and exclusions, please refer to Pictet Alternative Advisors ESG Policy. Issuers with high sustainability risks and/or adverse impacts on society and the environment may be purchased and retained in the portfolio.

(3) Pictet Asset Management retains full discretion over the implementation of exclusion criteria and reserves the right to deviate from third-party information on a case by case basis. For passive strategies, exclusions are implemented on a best effort basis, and for those following an ESG index, exclusions are defined by the index provider.

The decision to invest in the promoted fund should take into account all the characteristics or objectives of the promoted fund as described in its prospectus. For more information on ESG classification, sustainability risks and exclusions, please refer to Pictet Asset Management Responsible Investment Policy.

ESG GLOSSARY

GHG Intensity of investee countries (KtCO2e/GDP mln)

This indicator measures the amount of carbon produced per unit of Gross Domestic Product (GDP), measured in Kton per m of gross domestic product (GDP). GHG emissions include both territorial and traded emissions from energy use, land use, land use changes and forestry.

Investee countries subject to social violations (number)

Number of investee countries subject to social violations as referred to in international treaties and conventions, United Nations principles and, where applicable, national law. Information is based on by third-party data and may not reflect our internal view.

SFDR Classification

Article 9: Investments that target economic activities that are environmentally and/or socially sustainable, provided that the companies in which the investments are made follow good governance practices. Article 8: Investments that promote environmental and/or social characteristics and may partly target sustainable investments, provided that the companies in which the investments are made follow good governance practices. Article 6: Investments that integrate ESG factors in their decision process in order to enhance their riskreturn profile. Portfolios may invest in securities with high sustainability risks.

Management Company

Pictet Asset Management S.A. route des Acacias 60, CH-1211 Geneva 73

pictet.com/assetmanagement

The management company is regulated by the Swiss Financial Market Supervisory Authority FINMA.

Important information

For the purposes of this marketing material, the Fund means the sub-fund of the fund referred to at the top of page 1 and the share designates either the unit or the share, depending on the legal form of the fund. The promoted fund concerns the acquisition of units or shares in a fund, and not in a given underlying asset such as building or shares of a company, as these are only the underlying assets owned by the fund. This marketing material is issued by the Fund Management Company. It is neither directed to, nor intended for distribution or use by, any person or entity who is a citizen or resident of or located in any locality, state, country or jurisdiction where such distribution, publication, availability or use would be contrary to law or regulation. The information and data presented in this document are not to be considered as an offer or solicitation to buy, sell or subscribe to any securities or financial instruments or services. It cannot be used as a basis for subscription and does not form part of a contract. The latest version of the fund's prospectus, Pre-Contractual Disclosures (PCD) when applicable, Key Information Document (KID), annual and semi- annual reports must be read before investing. They are available free of charge in English on www.assetmanagement.pictet or in paper copy at the management company address, or at the office of the Fund local agent, distributor or centralizing agent if any. The KID is also available in the local language of each country where the compartment is registered. The prospectus, the PCT. and the annual and semi-annual reports may also be available in other languages, please refer to the website for other available languages. Only the latest version of these documents may be relied upon as the basis for investment decisions. The summary of investors rights (in English and in the different languages of our website) is available here (https://am.pictet.com/ch/en/legal-documents-andnotes/summary-of-investor-rights) and at www.assetmanagement.pictet under the heading Resources, at the bottom of the page. The list of countries where the Fund is registered can be obtained at all times from the management company, which may decide to terminate the arrangements made for the marketing of the Fund or compartments of the Fund in any given country. In Switzerland, the representative agent is Pictet Asset Management S.A. and the paying agent is Banque Pictet & Cie S.A. The management company has not taken any steps to ensure that the securities referred to in this document are suitable for any particular investor and this document is not to be relied upon in substitution for the exercise of independent judgment. Tax treatment depends on the individual circumstances of each investor and may be subject to change in the future. Before making any investment decision, investors are recommended to ascertain if this investment is



suitable for them in light of their financial knowledge and experience, investment goals and financial situation, or to obtain specific advice from an industry professional. Top 10 holdings do not represent the full portfolio. There is no guarantee that these securities will be held in the future and you should not assume that investment in the securities listed was, or will be profitable. Any reference to a ranking, a rating or an award provides no guarantee for future performance results and is not constant over time. For hedged share classes, only the compartment's consolidation currency is hedged into the share class currency. Foreign exchange exposure, resulting from assets in the portfolio which are not denominated in the consolidation currency, can remain. NAVs relating to dates on which shares are not issued or redeemed (non-trading NAVs) in your country may be published here. They can only be used for statistical performance measurements and calculations or commission calculations and cannot under any circumstances be used as a basis for subscription or redemption orders. Performance is shown based on the share class NAV per share (in the share class currency) with dividends reinvested (for distributing share classes), including actual ongoing charges, and excluding subscription/redemption fees and taxes borne by the investor. Inflation was not taken into account. As a subscription fee calculation example, if an investor invests EUR 1000 in a fund with a subscription fee of 5%, he will pay to his financial intermediary EUR 47.62 on his investment amount, resulting with a subscribed amount of EUR 952.38 in fund shares. In addition, potential account keeping costs (by your custodian) may reduce the performance. Indices do not include fees or operating expenses and you cannot invest in them. The decision to invest in the promoted fund should take into account all the characteristics or objectives of the promoted fund as described in its prospectus, or in the information which is to be disclosed to investors. Pictet Asset Management retains full discretion over the implementation of exclusion criteria and reserves the right to deviate from third-party information on a case-by-case basis. For more information, please refer to the Pictet Asset Management Responsible Investment Policy. For passive strategies exclusions are implemented to the extent portfolio structure, weight deviations, volatility and performance are not materially affected.

The Fund is not a guaranteed investment vehicle. An investment in a money market fund is different from an investment in deposits, there is in particular a risk that the principal invested in a money market fund is capable of fluctuation. The Fund does not rely on external support for guaranteeing the liquidity of the money market fund or stabilising the NAV per unit or share and the risk of loss of the principal is to be borne by the investor. Money Market fund yields provide an estimated yield based on the previous day's underlying valuations and cannot guarantee future performance. Money Market funds yields are annualized based on a 365 day year (compared to some money market securities that use a 360 day convention.

For Singapore: the investment which is the subject of this material is not authorised or recognised by the Monetary Authority of Singapore and is not allowed to be offered to the retail public. This material is not a prospectus as defined in the Securities and Futures Act. Accordingly statutory liability under that Act in relation to the content of prospectuses would not apply. You should consider carefully whether the investment is suitable for you. The sale of shares of the Fund may be restricted in certain jurisdictions. In particular shares may not be offered or sold, directly or indirectly in the United States or to U.S. Persons, as is more fully described in the Fund's Prospectus. Further details may be obtained from the Fund's distributor. No part of this material may be copied or redistributed without Pictet Asset Management prior written consent.

Copyright 2025 Pictet

