

J. Safra Sarasin



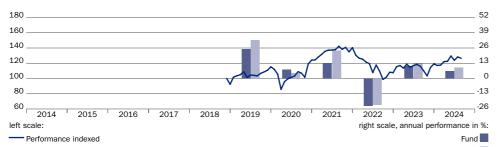
JSS Sust. Equity - European Smaller Companies P EUR acc

Data as of 31 August 2024 | Source: JSS Investmentfonds Ltd | Page 1 of 2

Fund Portrait

The JSS Sustainable Equity - European Smaller Companies aims to deliver asset growth. To achieve this, the sub-fund invests primarily in the equity of smaller companies connected to Europe and that contribute to a sustainable economy. It will also systematically integrate financially-material ESG aspects throughout the entire investment process, in order to avoid controversial exposures, mitigate ESG risks and harness opportunities, while aiming to achieve an above-average ESG profile. "Smaller companies" are defined as all the companies which are in the bottom 35% of the equity universe in terms of market capitalization at the time of the investment. A small part of the sub-fund can be invested in companies with a very small market capitalisation (micro caps). "Micro caps" are defined as companies with a market capitalisation of less than EUR 300 million at the time of the investment. The Sub-Fund is actively managed without replicating any benchmark. However, the Sub-Fund is managed with reference to MSCI Europe Small Caps NR Index (the "Benchmark").

Net Performance (in EUR) as of 31.08.2024



Benchmark (BM): MSCI Europe Small Caps Net Total Return in EUR

	1 Month	3 Months	YTD	1 year	3 years p.a.	5 years p.a. 10	years p.a.
Fund	-1.35%	-2.30%	6.27%	9.05%	-3.82%	4.10%	n.a.
BM	-0.32%	0.45%	9.12%	16.00%	-1.59%	7.39%	n.a.

	2023	2022	2021	2020	2019	Since Inception
Fund	10.64%	-23.38%	13.15%	7.67%	24.78%	21.70%
BM	12.74%	-22.50%	23.82%	4.58%	32.59%	46.69%

Past performance does not guarantee future returns. The performance shown does not take account of any commissions and costs charged when subscribing and redeeming units.

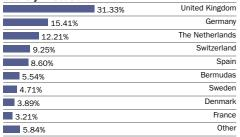
Top Ten Holdings

Diploma PLC	6.61%
Conduit Hld LTD	5.55%
ASR Nederland NV	4.60%
Berkeley Group Hld	4.18%
Flatexdegiro AG	4.07%

Stroeer Akt	3.94%
Royal Unibrew A/S	3.90%
Aalberts Industries	3.88%
Halma	3.86%
Basic Fit N.V.	3.75%

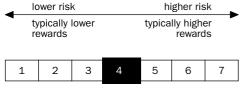
Top 10 positions: 44.34%

Country Allocation



Sector Allocation Financials 22.62% Industrials 18.97% Consumer Discretionary 13.44% Health Care 9.05% Inform.Technology 8.76% Communication Services 7.35% Consumer Staples 6.91% 6.85% Real Estate Energy 1.92% Other 4.11%

Risk and reward profile



The risk and reward category shown is based on historical data and can not be used as a reliable indicator of the future risk profile of the fund. The classification of the fund may change over time and is not a guarantee.

Fund Overview

121.70
24.07
J. Safra Sarasin Fund
nagement (Luxembourg) S.A.
CACEIS Investor Service
Bank S.A., Luxembourg
AM Equities,
Bank J. Safra Sarasin Ltd
Marcel Voogd, Patrick
Widme
Luxembourg
LU1859216464
42 877 308
JSESPEA LX
13 November 2018
13 November 2018
Apri
2.03%
1.60%
EUR
none (reinvesting)
max. 3.00%
0.0%
SICAV
Europe Small Caps Net Total
Return in EUR

*The costs of managing the sub-fund are calculated quarterly in arrears and may vary. Detailed information on these costs and any additional costs can be found in the Sales Prospectus / KID.

Article 8

Settlement Details

SFDR classification

Subscriptions/Redemptions	daily
Notice Period subs/reds	n.a.
Settlement subs / reds	T+2 / T+2
Order cut-off (CET)	12:00
Swing Pricing	yes
Min. Initial Investment	n.a.

Statistical Ratios	Fund	Benchmark	
Volatility	17.34%	18.48%	
Beta	0.90	n.a.	
Sharpe Ratio	-0.32	-0.18	
Information Ratio	-0.44	n.a.	
Tracking Error	5.05%	n.a.	

The statistical ratios are calculated on the basis of the previous months (36 months, basis EUR). Risk-free interest rate: 1.79%



J. Safra Sarasin

JSS Sust. Equity - European Smaller Companies P EUR acc

Data as of 31 August 2024 | Source: JSS Investmentfonds Ltd | Page 2 of 2

Review

In August, markets experienced a roller-coaster ride. Early on, a combination of data and events unfolded an almost perfect storm of disappointing job market data and weaker than expected activity indicators. Combined with sudden unwinding of the yen-carry trade, risk assets plunged. However, markets were quick to recover as fears receded in the following days, and the month ended higher than it began for most markets. In August, the JSS Sustainable Equity -European Smaller Companies fund underperformed its reference index, largely due to negative stock selection. Best contributors in August were Patrizia, Lifco and Conduit, while OSB, Watkin Jones and Stroeer contributed negatively. Patrizia reported half year numbers that were in line with estimates, but announced new targets for asset gathering and a clear path to get there, which was welcomed by investors. Meanwhile, OSB reported lower- than-expected profits as it sees unattractive volumes in the buy-to-let loan market. While we welcome the prudence, the market punished the shares for lower growth.

Outlook

Macro data has been more reassuring after the recession scares of the first week of August. In addition, central bank leaders have spoken with confidence on the economic resilience while we get back towards lower inflation rates. Indeed, historical evidence suggests that employment should hold up as long as companies keep reporting solid profit margins. We steadily continue our search for companies that generate a high return on capital employed, with a reasonable path for growth and management teams that understand capital allocation. We try to obtain these stakes at prices that reflect upside to our assessment of long-term intrinsic value. We aim to be long-term owners of the businesses we buy, so they can compound their earnings and thereby contribute to our returns. There were no outright purchases or sales in August. We continue to dive deeper in to the fundamentals of our holdings, getting to know them better and better. We also look out for opportunities.

Benchmark Disclaimer

Companies Inc. ("S&P") and is licensed for use by {Licensee}. Neither MSCI, S&P nor any other party involved in making or compiling the GICS or any GICS classifications makes any express or implied warranties or representations with respect to such standard or classification (or the results to be obtained by the use thereof), and all such parties hereby expressly disclaim all warranties of originality, accuracy, completeness, merchantability or fitness for particular purpose with respect to any of such standard or classification. Without limiting any of the foregoing, in no event shall MSCI, S&P, any of their affiliates or any third party involved in making or compiling the GICS or any GICS classifications have any liability for any direct, indirect, special, punitive, consequential or any other damages (including lost profits) even if notified of the possibility of such damages. particular purpose with respect to any of such standard or classification. Without limiting any of the foregoing, in no event shall MSCI, S&P, any of their affiliates or any third party involved in making or compiling the GICSor any GICS classifications have any liability for any direct, indirect, special, punitive, consequential or any other damages (including lost profits) even if notified of the posibility of such damages.

Legal notices - Edition Switzerland:

Information for investors in Switzerland: This publication is marketing material for an investment, which has been prepared solely for the information and exclusive use of the recipient in Switzerland. The articles of incorporation as well as the annual and semi-annual reports, prospectus (all in German or English) and/or key information document (KID) are generally (in German, French, Italian and English) available free of charge from J. Safra Sarasin Investmentfonds Ltd. or at https://jsafrasarasin.com/content/jsafrasarasin/language-masters/de/products/funds-list.html

The statements in this document neither can be interpreted as investment, tax or other advice nor do they constitute an offer nor an invitation to buy shares of the Sub-Fund, and do not replace individual advice and risk disclosure by a qualified financial, legal and/or tax advisor.

JSS Investmentfonds II SICAV is a UCITS organised as an open-ended investment company (société d'investissement à capital variable – "SICAV") under the law of Luxembourg (the "Fund"), and is regulated by the Commission de Surveillance du Secteur Financier ("CSSF"). The investment described in this document is a sub-fund of JSS Investmentfonds II SICAV (the "Sub-Fund"). Potential investors should consult the key information document (KID), the prospectus and all legally relevant local offering documents before making any investment and, in particular, inform themselves comprehensively about the risks associated with the Sub-Fund. Detailed information about risks and rewards is available in the prospectus or KID of the share classes of the Sub-Fund. Past performance is not indicative of current or future performance.

Performance was calculated on the basis of the net asset value and, if applicable, the reinvested gross dividend. When calculating the performance, all costs charged to the Fund and Sub-Fund were taken into account in order to obtain a net performance. The performance shown does not include (if and where applicable) any commissions and costs incurred at investor level on subscription and redemption of shares. Additional commissions, costs and taxes incurred at investor level have a negative impact on performance. Investments in foreign currencies involve a currency risk, as the return in the investor's currency may be higher or lower due to exchange rate fluctuations. The value of the investor's investment may therefore, as well as for other reasons, increase or decrease. Therefore, there is no guarantee that investors will receive back the full amount of their invested capital upon redemption.

The issuer of this factsheet is not in a position to provide details of any one-off or recurring commissions paid to the bank / by the bank and / or to the fund broker / by the fund broker in connection with this Sub-Fund. Source of performance data: J. Safra Sarasin Investmentfonds AG, Datastream & SIX. All views and forecasts are based on the best of the issuer's knowledge and belief at the time of publication and are subject to change without notice. As some of the information in this publication has been obtained from third parties, the accuracy, completeness and correctness of the information contained in this publication cannot be guaranteed. The list of countries where the Sub-Fund is registered can be obtained from J. Safra Sarasin Investmentfonds Ltd., which may decide to terminate the arrangements made for the marketing of the Fund or Sub-Fund in any given country. Persons domiciled, resident or located in the U.S. or having U.S. citizenship are not permitted to hold shares of the Sub-Fund and it is prohibited to publicly offer, issue or sell these shares to persons domiciled, resident or located in the U.S. or having U.S. citizenship. © J. Safra Sarasin