

J. Safra Sarasin



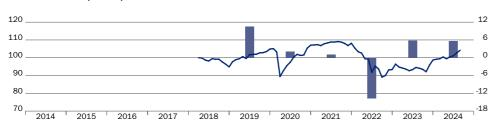
JSS Sust. Bond - Global High Yield P EUR acc hedged

Data as of 31 August 2024 | Source: JSS Investmentfonds Ltd | Page 1 of 2

Fund Portrait

The JSS Sustainable Bond - Global High Yield has the objective of delivering attractive risk-adjusted returns with relatively low volatility by investing primarily in bonds issued by corporations rated below investment grade. The sub-fund follows an active management approach and invests in the global high yield market, including Emerging Markets. The sub-fund uses a bottom-up research driven framework, and we integrate our ESG investing approach throughout the investment process. The Sub-Fund is actively managed without replicating any benchmark. However, the Sub-Fund is managed with reference to ICE BofA Global High Yield Index USD hedged (the "Benchmark").

Net Performance (in EUR) as of 31.08.2024



left scale:

— Performance indexed

right scale, annual performance in %:

Fund

	1 Month	3 Months	YTD	1 year	3 years p.a.	5 years p.a. 10	years p.a.
Fund	1.49%	3.71%	5.57%	10.77%	-1.52%	0.44%	n.a.
BM	n.a.	n.a.	n.a.	n.a.	n.a.	n.a.	n.a.

	2023	2022	2021	2020	2019	Since Inception
Fund	5.75%	-13.67%	1.01%	2.07%	10.59%	3.90%
BM	n.a.	n.a.	n.a.	n.a.	n.a.	n.a.

Past performance does not guarantee future returns. The performance shown does not take account of any commissions and costs charged when subscribing and redeeming units.

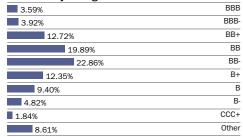
Top Ten Holdings

6.875% Precision Drilling 15.01.29	1.62%
9.875% Ambipar Lux 06.02.31	1.60%
5.125% Organon Fin 30.04.31	1.51%
8.250% NIBC Bank NV	1.49%
9.000% Kier Group 15.02.29	1.48%

7.250% QNB Finansbank 21.05.29	1.39%
6.625% Kinetik Hold. 15.12.28	1.24%
4.500% Renew Wind 14.07.28	1.23%
5.750% Grenke Finance 06.07.29	1.22%
5.625% VMED 02 UK 15.04.32	1.20%

Top 10 positions: 13.98%

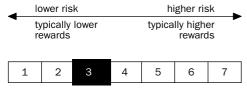
Allocation by Rating



Country Allocation

	32.49%	USA
9.24%		United Kingdom
6.76%		Brazil
4.66%		Canada
3.94%		France
3.49%		India
2.90%		Finland
2.75%		Turkey
2.71%		The Netherlands
	31.06%	Other

Risk and reward profile



The risk and reward category shown is based on historical data and can not be used as a reliable indicator of the future risk profile of the fund. The classification of the fund may change over time and is not a guarantee.

Fund Overview

Net asset value per s	hare 103.90
Fund size in millions	171.00
Investment company	J. Safra Sarasin Fund
	Management (Luxembourg) S.A.
Depositary	CACEIS Investor Service
	Bank S.A., Luxembourg
Portfolio managemen	t AM Bond,
	Bank J. Safra Sarasin Ltd, Basel
Portfolio manager	G. von Stockum, J. Mishra
	K. Baker, B. Robaux
Domicile of fund	Luxembourg
ISIN code	LU1711705597
Swiss SecNo.	38 962 274
Bloomberg	JSHPEAH LX
Launch date Share cla	ass 27 March 2018
Launch date Sub-Fund	d 27 March 2018
End of fiscal year	April
Ongoing charges*	1.62%
Management fee	1.25%
Reference currency	EUR
Dividend payment	none (reinvesting)
Sales fee	max. 3.00%
Exit charge	0.0%
Legal structure	SICAV
Benchmark (BM)	No representative benchmark
6	available for this fund share class
SFDR classification	Article 8

*The costs of managing the sub-fund are calculated quarterly in arrears and may vary. Detailed information on these costs and any additional costs can be found in the Sales Prospectus / KID.

Settlement Details

Subscriptions/Redemptions	daily
Notice Period subs/reds	n.a.
Settlement subs / reds	T+2 / T+2
Order cut-off (CET)	12:00
Swing Pricing	yes
Min. Initial Investment	n.a.

Statistical Ratios	Fund
Volatility	8.03%
Beta	n.a.
Sharpe Ratio	-0.41
Information Ratio	n.a.
Tracking Error	n.a.

The statistical ratios are calculated on the basis of the previous months (36 months, basis EUR). Riskfree interest rate: 1.79%

Bonds Portfolio Ratios

Average Rating		BB-
Modified Duration		3.47
Yield to Worst ⁽¹⁾		7.13%

(1)Yield in the base currency of the funds



J. Safra Sarasin

JSS Sust. Bond - Global High Yield P EUR acc hedged

Data as of 31 August 2024 | Source: JSS Investmentfonds Ltd | Page 2 of 2

Review

August was another strong month for global high yield credit. The back-up in spreads in the beginning of August was quickly reversed and spreads ended August just a tad above the year-to-date lows again while all-in yields have significantly fallen below 7.5% for the first time in 2.5 years. The fund was slightly ahead of the benchmark on strong credit selection in spite of underweighting the weakest credit qualities, which rallied. Performance was supported by a strong rally across multiple issuers including Embarq, Kier and ONB.

Outlook

After a steep hiking cycle we will see the first cut in September. While the slowdown in the US labour market needs to be acknowledged, our base case is that it will remain in balance and accordingly moderate easing would have a rather supportive effect on risky assets. While valuations in high yield credit are clearly not cheap, we nevertheless think it is relatively attractive, given that maturity walls have been largely addressed, flows remain supportive and issuance activity for the remainder of the year will stay limited against a backdrop of overall still relatively juicy carry. Given better quality adjusted hedged returns, we maintain our overweight in Europe. Within the sectors, we maintain our underweight in communications given ongoing restructuring/discussions in many of the most significant players.

Legal notices - Edition Switzerland:

Information for investors in Switzerland: This publication is marketing material for an investment, which has been prepared solely for the information and exclusive use of the recipient in Switzerland. The articles of incorporation as well as the annual and semi-annual reports, prospectus (all in German or English) and/or key information document (KID) are generally (in German, French, Italian and English) available free of charge from J. Safra Sarasin Investmentfonds Ltd. or at https://jsafrasarasin.com/content/jsafrasarasin/language-masters/de/products/funds-list.html

The statements in this document neither can be interpreted as investment, tax or other advice nor do they constitute an offer nor an invitation to buy shares of the Sub-Fund, and do not replace individual advice and risk disclosure by a qualified financial, legal and/or tax advisor.

JSS Investmentfonds II SICAV is a UCITS organised as an open-ended investment company (société d'investissement à capital variable – "SICAV") under the law of Luxembourg (the "Fund"), and is regulated by the Commission de Surveillance du Secteur Financier ("CSSF"). The investment described in this document is a sub-fund of JSS Investmentfonds II SICAV (the "Sub-Fund"). Potential investors should consult the key information document (KID), the prospectus and all legally relevant local offering documents before making any investment and, in particular, inform themselves comprehensively about the risks associated with the Sub-Fund. Detailed information about risks and rewards is available in the prospectus or KID of the share classes of the Sub-Fund. Past performance is not indicative of current or future performance.

Performance was calculated on the basis of the net asset value and, if applicable, the reinvested gross dividend. When calculating the performance, all costs charged to the Fund and Sub-Fund were taken into account in order to obtain a net performance. The performance shown does not include (if and where applicable) any commissions and costs incurred at investor level on subscription and redemption of shares. Additional commissions, costs and taxes incurred at investor level have a negative impact on performance. Investments in foreign currencies involve a currency risk, as the return in the investor's currency may be higher or lower due to exchange rate fluctuations. The value of the investor's investment may therefore, as well as for other reasons, increase or decrease. Therefore, there is no guarantee that investors will receive back the full amount of their invested capital upon redemption.

The issuer of this factsheet is not in a position to provide details of any one-off or recurring commissions paid to the bank / by the bank and / or to the fund broker / by the fund broker in connection with this Sub-Fund. Source of performance data: J. Safra Sarasin Investmentfonds AG, Datastream & SIX. All views and forecasts are based on the best of the issuer's knowledge and belief at the time of publication and are subject to change without notice. As some of the information in this publication has been obtained from third parties, the accuracy, completeness and correctness of the information contained in this publication cannot be guaranteed. The list of countries where the Sub-Fund is registered can be obtained from J. Safra Sarasin Investmentfonds Ltd., which may decide to terminate the arrangements made for the marketing of the Fund or Sub-Fund in any given country. Persons domiciled, resident or located in the U.S. or having U.S. citizenship are not permitted to hold shares of the Sub-Fund and it is prohibited to publicly offer, issue or sell these shares to persons domiciled, resident or located in the U.S. or having U.S. citizenship. © J. Safra Sarasin