

J. Safra Sarasin



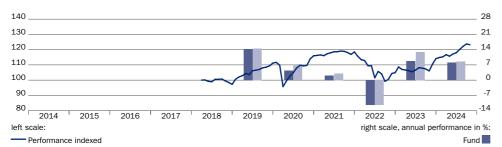
JSS Sust. Bond - Global High Yield C USD dist

Data as of 31 October 2024 | Source: JSS Investmentfonds Ltd | Page 1 of 2

Fund Portrait

The JSS Sustainable Bond - Global High Yield has the objective of delivering attractive risk-adjusted returns with relatively low volatility by investing primarily in bonds issued by corporations rated below investment grade. The sub-fund follows an active management approach and invests in the global high yield market, including Emerging Markets. The sub-fund uses a bottom-up research driven framework, and we integrate our ESG investing approach throughout the investment process. The Sub-Fund is actively managed without replicating any benchmark. However, the Sub-Fund is managed with reference to ICE BofA Global High Yield Index USD hedged (the "Benchmark").

Net Performance (in USD) as of 31.10.2024



Benchmark (BM): ICE Bank of America Merrill Lynch Global High Yield Index hedged USD

	1 Month	3 Months	YTD	1 year	3 years p.a.	5 years p.a. 10	years p.a.
Fund	-0.42%	2.56%	7.96%	16.19%	1.42%	2.57%	n.a.
BM	-0.23%	2.90%	8.43%	16.84%	2.90%	4.06%	n.a.

	2023	2022	2021	2020	2019	Since Inception
Fund	8.78%	-11.45%	2.17%	4.29%	14.36%	22.88%
BM	12.97%	-11.39%	3.04%	6.62%	14.52%	34.78%

Past performance does not guarantee future returns. The performance shown does not take account of any commissions and costs charged when subscribing and redeeming units.

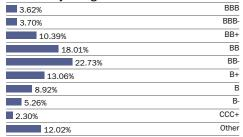
Top Ten Holdings

1.250% KFW 31.01.25	2.07%
9.875% Ambipar Lux 06.02.31	1.64%
6.875% Precision Drilling 15.01.29	1.59%
8.250% NIBC Bank NV	1.50%
9.000% Kier Group 15.02.29	1.45%

5.125% Organon Fin 30.04.31	1.43%
7.250% QNB Finansbank 21.05.29	1.40%
8.481% Reno De Medici 15.04.29	1.31%
4.500% Renew Wind 14.07.28	1.23%
6.625% Kinetik Hold. 15.12.28	1.23%

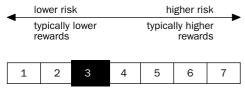
Top 10 positions: 14.85%

Allocation by Rating



Country Allocation USA 29.86% United Kingdom 9.81% Brazil 6.17% Germany 4.53% Canada 4.33% India 3.63% France 3.19% The Netherlands 2.90% Finland Other 32.74%

Risk and reward profile



The risk and reward category shown is based on historical data and can not be used as a reliable indicator of the future risk profile of the fund. The classification of the fund may change over time and is not a guarantee.

Fund Overview

I dila Otol flott		
Net asset value per share	e 96.93	
Fund size in millions	191.77	
Investment company	J. Safra Sarasin Fund	
Ma	anagement (Luxembourg) S.A.	
Depositary	CACEIS Investor Service	
	Bank S.A., Luxembourg	
Portfolio management	AM Bond,	
Ba	nk J. Safra Sarasin Ltd, Basel	
Portfolio manager	G. von Stockum, J. Mishra	
	K. Baker, B. Robaux	
Domicile of fund	Luxembourg	
ISIN code	LU1711707023	
Swiss SecNo.	38 962 300	
Bloomberg	JSHYCUD LX	
Launch date Share class	27 March 2018	
Launch date Sub-Fund	27 March 2018	
End of fiscal year	April	
Ongoing charges*	1.27%	
Management fee	0.90%	
Reference currency	USD	
Dividend payment 2024	USD 4.53	
Last dividend payment	August	
Sales fee	max. 3.00%	
Exit charge	0.0%	
Legal structure	SICAV	
` '	Bank of America Merrill Lynch	
	High Yield Index hedged USD	
SFDR classification Articl		

*The costs of managing the sub-fund are calculated quarterly in arrears and may vary. Detailed information on these costs and any additional costs can be found in the Sales Prospectus / KID.

Settlement Details

Subscriptions/Redemptions	daily
Notice Period subs/reds	n.a.
Settlement subs / reds	T+2 / T+2
Order cut-off (CET)	12:00
Swing Pricing	yes
Min. Initial Investment	n.a.

Statistical Ratios	Fund	Benchmark	
Volatility	8.11%	8.09%	
Beta	0.99	n.a.	
Sharpe Ratio	-0.36	-0.18	
Information Ratio	-1.07	n.a.	
Tracking Error	1.39%	n.a.	

The statistical ratios are calculated on the basis of the previous months (36 months, basis USD). Risk-free interest rate: 4.34%

Bonds Portfolio Ratios

Average Rating	BB-
Modified Duration	3.38
Yield to Worst	7.47%



J. Safra Sarasin

JSS Sust. Bond - Global High Yield C USD dist

Data as of 31 October 2024 | Source: JSS Investmentfonds Ltd | Page 2 of 2

Review

Against a backdrop of a resilient economy and rising rates, global HY spreads hit 10-year lows at the end of October. Strong technicals with limited supply and robust inflows continued to be key drivers, while the fault environment remained benign. The index delivered -0.23% in October, and the fund slightly underperformed. Drivers for the underperformance were underperformance in some higher beta EUR HY names such as Kier and Eramet, plus our underweights in the lowest credit qualities.

Outlook

All-in yields are still above their 10Y average, which is attractive given that most of the maturity walls have been addressed and inflows into the asse class keep spreads in check, while credit metrics look sound for most issuers, softening moderately from very strong levels. The election of Trump as US president has unleashed some animal spirits and is so far taken as a positive by the market. While the actual effect of the economy will depend on policy priorities (deregulation/growth vs. tax cuts/immigration), spreads are expected to remain range-bound until year-end/inauguration. We remain, however, cautious as regards the weakest capital structures, as they would need a much stronger economy, in addition to deep cuts. We have a preference for issuers with healthy balance sheets, a decent liquidity runway, and/or good capital market access.

Benchmark Disclaimer

Source ICE Data Indices, LLC ("ICE DATA"), is used with permission. ICE Data, its affiliates and their respective third party suppliers disclaim any and all warranties and representations, express and/or implied, including any warranties of merchantability or fitness for a particular purpose or use, including the indices, index data and any data included in, related to, or derived therefrom. neither ICE Data, its affiliates or their respective third party providers shall not be subject to any damages or liability with respect to the adequacy, accuracy, timeliness or completeness of the indices or the index data or any component thereof, and the indices and index data and all components thereof are provided on an "as is" basis and your use is at your own risk. ICE Data, its affiliates and their respective third party suppliers do not sponsor, endorse, or recommend Bank J. Safra Sarasin Ltd, or any of its products or services.

Legal notices - Edition Switzerland:

Information for investors in Switzerland: This publication is marketing material for an investment, which has been prepared solely for the information and exclusive use of the recipient in Switzerland. The articles of incorporation as well as the annual and semi-annual reports, prospectus (all in German or English) and/or key information document (KID) are generally (in German, French, Italian and English) available free of charge from J. Safra Sarasin Investmentfonds Ltd. or at https://jsafrasarasin.com/content/jsafrasarasin/language-masters/de/products/funds-list.html

The statements in this document neither can be interpreted as investment, tax or other advice nor do they constitute an offer nor an invitation to buy shares of the Sub-Fund, and do not replace individual advice and risk disclosure by a qualified financial, legal and/or tax advisor.

JSS Investmentfonds II SICAV is a UCITS organised as an open-ended investment company (société d'investissement à capital variable – "SICAV") under the law of Luxembourg (the "Fund"), and is regulated by the Commission de Surveillance du Secteur Financier ("CSSF"). The investment described in this document is a sub-fund of JSS Investmentfonds II SICAV (the "Sub-Fund"). Potential investors should consult the key information document (KID), the prospectus and all legally relevant local offering documents before making any investment and, in particular, inform themselves comprehensively about the risks associated with the Sub-Fund. Detailed information about risks and rewards is available in the prospectus or KID of the share classes of the Sub-Fund. Past performance is not indicative of current or future performance.

Performance was calculated on the basis of the net asset value and, if applicable, the reinvested gross dividend. When calculating the performance, all costs charged to the Fund and Sub-Fund were taken into account in order to obtain a net performance. The performance shown does not include (if and where applicable) any commissions and costs incurred at investor level on subscription and redemption of shares. Additional commissions, costs and taxes incurred at investor level have a negative impact on performance. Investments in foreign currencies involve a currency risk, as the return in the investor's currency may be higher or lower due to exchange rate fluctuations. The value of the investor's investment may therefore, as well as for other reasons, increase or decrease. Therefore, there is no guarantee that investors will receive back the full amount of their invested capital upon redemption.

The issuer of this factsheet is not in a position to provide details of any one-off or recurring commissions paid to the bank / by the bank and / or to the fund broker / by the fund broker in connection with this Sub-Fund. Source of performance data: J. Safra Sarasin Investmentfonds AG, Datastream & SIX. All views and forecasts are based on the best of the issuer's knowledge and belief at the time of publication and are subject to change without notice. As some of the information in this publication has been obtained from third parties, the accuracy, completeness and correctness of the information contained in this publication cannot be guaranteed. The list of countries where the Sub-Fund is registered can be obtained from J. Safra Sarasin Investmentfonds Ltd., which may decide to terminate the arrangements made for the marketing of the Fund or Sub-Fund in any given country. Persons domiciled, resident or located in the U.S. or having U.S. citizenship are not permitted to hold shares of the Sub-Fund and it is prohibited to publicly offer, issue or sell these shares to persons domiciled, resident or located in the U.S. or having U.S. citizenship. © J. Safra Sarasin