

# J. Safra Sarasin



## JSS Sust. Bond - Global Convertibles I USD dist

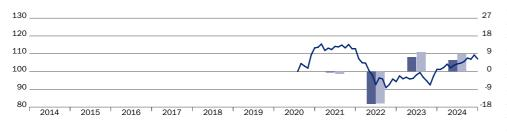
Data as of 31 December 2024 | Source: JSS Investmentfonds Ltd | Page 1 of 2

#### **Fund Portrait**

The JSS Sustainable Bond - Global Convertibles aims to maximize long term total return. To achieve this, the sub-fund invests in global convertible bonds from sustainable issuers. It will also systematically integrate financially-material ESG aspects throughout the entire investment process, in order to avoid controversial exposures, mitigate ESG risks and harness opportunities, while aiming to achieve an above-average ESG profile. The issuer can be domiciled in any country (including emerging markets).

The Sub-Fund is actively managed without replicating any benchmark. However, the Sub-Fund is managed with reference to Refinitiv Global Focus Hedged Convertible Bond Index USD-hedged (the "Benchmark").

### Net Performance (in USD) as of 31.12.2024



left scale: right scale, annual performance in %:

— Performance indexed

Fund

Benchmark (BM): FTSE Global Focus Hedged Convertible Bond Index USD

	1 Month	3 Months	YTD	1 year	3 years p.a.	5 years p.a. 10	years p.a.
Fund	-2.06%	-0.49%	5.79%	5.79%	-1.73%	n.a.	n.a.
BM	-1.82%	2.06%	8.62%	8.62%	0.07%	n.a.	n.a.


	2023	2022	2021	2020	2019	Since Inception
Fund	7.28%	-16.38%	-0.41%	n.a.	n.a.	8.67%
BM	9.84%	-16.00%	-1.11%	n.a.	n.a.	13.90%

Past performance does not guarantee future returns. The performance shown does not take account of any commissions and costs charged when subscribing and redeeming units.


### **Country Allocation**

	65.47%	USA
9.62%		France
5.12%		China
2.73%		Japan
2.50%		Spain
2.35%		Ireland
2.14%		South Korea
1.24%		Italy
0.94%		Cayman Island
7.89%		Other

### **Sector Allocation**



### Risk and reward profile



The risk and reward category shown is based on historical data and can not be used as a reliable indicator of the future risk profile of the fund. The classification of the fund may change over time and is not a guarantee.

#### **Fund Overview**

108.67		
85.87		
J. Safra Sarasin Fund		
nagement (Luxembourg) S.A.		
CACEIS Investor Service		
Bank S.A., Luxembourg		
The Putnam Advisory		
Company, LLC		
Robert Salvin,		
Anthony Daigle		
Luxembourg		
LU2041628673		
49 478 903		
JSGCIUD LX		
13 July 2020		
14 October 2015		
April		
1.23%		
0.90%		
USD		
USD 0.00		
August		
0.0%		
0.0%		
SICAV		
FTSE Global Focus Hedged		
Convertible Bond Index USD		
Article 8		

\*The costs of managing the sub-fund are calculated quarterly in arrears and may vary. Detailed information on these costs and any additional costs can be found in the Sales Prospectus / KID.

#### **Settlement Details**

Subscriptions/Redemptions	daily
Notice Period subs/reds	n.a.
Settlement subs / reds	T+2 / T+2
Order cut-off (CET)	12:00
Swing Pricing	yes
Min. Initial Investment	1'000'000

Statistical Ratios	Fund	Benchmark
Volatility	9.23%	10.14%
Beta	0.88	n.a.
Sharpe Ratio	-0.61	-0.38
Information Ratio	-0.70	n.a.
Tracking Error	2.56%	n.a.

The statistical ratios are calculated on the basis of the previous months (36 months, basis USD). Risk-free interest rate: 3.90%



# J. Safra Sarasin

## JSS Sust. Bond - Global Convertibles I USD dist

Data as of 31 December 2024 | Source: JSS Investmentfonds Ltd | Page 2 of 2

#### Review

During December, the Global Convertible portfolio posted a negative absolute return and underperformed the FTSE Global Focus Convertible Index. Underperformance was largely driven by underweight exposure and security selection within consumer discretionary, while security selection within communication services contributed. In terms of regions, underweight exposure to Asia Pacific negatively impacted performance, while security selection within North America added to performance. At the issuer level, negative performance was generated by out-of-benchmark exposure to Axon Enterprise, whereas avoidance of Coinbase Global contributed.

#### Outlook

Following a strong 2024, we believe convertibles will fare relatively well, potentially driven by small caps; albeit with bouts of market-driven volatility. Corporate fundamentals remain resilient, while major equity indices have rallied to near all-time highs leaving valuations somewhat less compelling. However, we believe convertibles are set up well for positive relative returns given their historically smaller distance to the bond floor and moderately positive equity sensitivity. In terms of new issuance, December saw roughly USD 12.0 billion in proceeds come to global markets.

#### Benchmark Disclaimer:

All FTSE Indices ("Indices") are proprietary to London Stock Exchange Group plc and its group undertakings.

FTSE: (a) does not guarantee any results from using the benchmark of the Indices or the figures or levels at which the Indices stand at any particular day; (b) gives no assurance regarding any change in methodology used in calculating the Indices and is under no obligation to continue the calculation, publication and dissemination of the Indices; (c) does not guarantee the accuracy or completeness of the Indices, nor their computation and compilation; (d) may at any time at its sole discretion change the rules and/or guidelines of the Indices, the process and basis of their computation and compilation and the related formula, constituent benchmarks and other relevant factors; and (e) may disclose information regarding the Indices to others without notice.

FTSE, its affiliates, officers, employees and agents accept no liability for any errors, omissions or delays in the computation and compilation of the Indices. Anyone that uses, tracks or has products referenced to the Indices does so entirely at their own risk, in full knowledge of this disclaimer and has no recourse to Refinitiv for any loss which may be sustained in using them.

The values shown in the Indices are not an indicative price quotation and the information in this document is not an offer, recommendation or solicitation to buy or sell securities and should not be treated as giving investment advice.

For avoidance of doubt, this disclaimer does not create any contractual or quasi-contractual relationship between any person and FTSE.

#### Legal notices - Edition Switzerland:

Information for investors in Switzerland: This publication is marketing material for an investment, which has been prepared solely for the information and exclusive use of the recipient in Switzerland. The articles of incorporation as well as the annual and semi-annual reports, prospectus (all in German or English) and/or key information document ("KID") are generally (in German, French, Italian and English) available free of charge from the representative in Switzerland or at https://jsafrasarasin.com/content/jsafrasarasin/language-masters/de/products/funds-list.html

The statements in this document neither can be interpreted as investment, tax or other advice nor do they constitute an offer nor an invitation to buy shares of the Sub-Fund, and do not replace individual advice and risk disclosure by a qualified financial, legal and/or tax advisor. JSS Investmentfonds II SICAV is a UCITS organised as an open-ended investment company (société d'investissement à capital variable - "SICAV") under the law of Luxembourg (the "Fund"), and is regulated by the Commission de Surveillance du Secteur Financier ("CSSF"). The investment described in this document is a sub-fund of JSS Investmentfonds II SICAV (the "Sub-Fund"). Potential investors should consult the KID, the prospectus and all legally relevant local offering documents before making any investment and, in particular, inform themselves comprehensively about the risks associated with the Sub-Fund. Detailed information about risks and rewards is available in the prospectus or KID of the share classes of the Sub-Fund. Past performance is not indicative of current or future performance. Performance was calculated on the basis of the net asset value and, if applicable, the reinvested gross dividend. When calculating the performance, all costs charged to the Fund and Sub-Fund were taken into account in order to obtain a net performance. The performance shown does not include (if and where applicable) any commissions and costs incurred at investor level on subscription and redemption of shares. Additional commissions, costs and taxes incurred at investor level have a negative impact on performance. Investments in foreign currencies involve a currency risk, as the return in the investor's currency may be higher or lower due to exchange rate fluctuations. The value of the investor's investment may therefore, as well as for other reasons, increase or decrease. Therefore, there is no guarantee that investors will receive back the full amount of their invested capital upon redemption. The issuer of this factsheet is not in a position to provide details of any one-off or recurring commissions paid to the bank / by the bank and / or to the fund broker / by the fund broker in connection with this Sub-Fund. Source of performance data: J. Safra Sarasin Investmentfonds AG, Datastream & SIX. All views and forecasts are based on the best of the issuer's knowledge and belief at the time of publication and are subject to change without notice. As some of the information in this publication has been obtained from third parties, the accuracy, completeness and correctness of the information contained in this publication cannot be guaranteed. Persons domiciled, resident or located in the U.S. or having U.S. citizenship are not permitted to hold shares of the Sub-Fund and it is prohibited to publicly offer, issue or sell these shares to persons domiciled, resident or located in the U.S. or having U.S. citizenship.

Representative in Switzerland: J. Safra Sarasin Investmentfonds Ltd., Wallstrasse 9, CH-4002 Basel Paying agent in Switzerland: Bank J. Safra Sarasin Ltd., Elisabethenstrasse 62, CH-4002 Basel

© J. Safra Sarasin