

J. Safra Sarasin



JSS Sust. Bond - Global Convertibles P EUR acc hedged

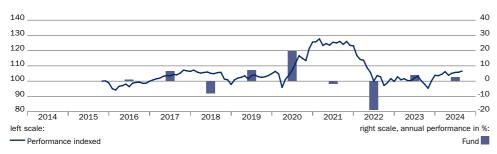
Data as of 31 August 2024 | Source: JSS Investmentfonds Ltd | Page 1 of 2

Fund Portrait

The JSS Sustainable Bond - Global Convertibles aims to maximize long term total return. To achieve this, the sub-fund invests in global convertible bonds from sustainable issuers. It will also systematically integrate financially-material ESG aspects throughout the entire investment process, in order to avoid controversial exposures, mitigate ESG risks and harness opportunities, while aiming to achieve an above-average ESG profile. The issuer can be domiciled in any country (including emerging markets).

The Sub-Fund is actively managed without replicating any benchmark. However, the Sub-Fund is managed with reference to Refinitiv Global Focus Hedged Convertible Bond Index USD-hedged (the "Benchmark").

Net Performance (in EUR) as of 31.08.2024



	1 Month	3 Months	YTD	1 year	3 years p.a.	5 years p.a. 10 y	ears p.a.
Fund	0.69%	1.38%	2.71%	6.45%	-5.43%	0.71%	n.a.
BM	n.a.	n.a.	n.a.	n.a.	n.a.	n.a.	n.a.

	2023	2022	2021	2020	2019	Since Inception
Fund	4.01%	-18.98%	-1.96%	19.64%	7.37%	8.01%
BM	n.a.	n.a.	n.a.	n.a.	n.a.	n.a.

Past performance does not guarantee future returns. The performance shown does not take account of any commissions and costs charged when subscribing and redeeming units.

Top Ten Holdings

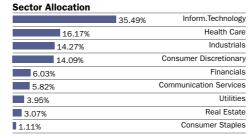
3.500% Seagate 01.06.28	3.06%
0.050% Deutsche Post 30.06.25	2.76%
1.500% Amadeus IT Group 09.04.25	2.52%
1.750% SK Hynix 11.04.30	2.36%
0.375% Dexcom 15.05.28	2.35%

0.500% Axon Enterprise 15.12.27	2.29%
2.750% Welltower 15.05.28	2.22%
0.250% Tyler Tech 15.03.26	2.03%
0.500% ON Semiconductor 01.03.29	2.03%
0.375% Akamai 01.09.27	1.94%


Top 10 positions: 23.56%

Country Allocation

62.47%	USA
8.47%	France
3.51%	Japan
3.20%	Germany
2.81%	Cayman Island
■ 2.33%	Spain
2.19%	South Korea
2.01%	The Netherlands
1.54%	Italy
11 47%	Other



Risk and reward profile



The risk and reward category shown is based on historical data and can not be used as a reliable indicator of the future risk profile of the fund. The classification of the fund may change over time and is not a guarantee.

Fund Overview

Net asset value per sh	nare 108.01
Fund size in millions	105.84
Investment company	J. Safra Sarasin Fund
	Management (Luxembourg) S.A.
Depositary	CACEIS Investor Service
	Bank S.A., Luxembourg
Investment Manager	The Putnam Advisory
	Company, LLC
Portfolio manager	Robert Salvin
	Anthony Daigle
Domicile of fund	Luxembourg
ISIN code	LU1280138063
Swiss SecNo.	29 317 286
Bloomberg	JSBGCPE LX
Launch date Share cla	ss 14 October 2015
Launch date Sub-Fund	14 October 2015
End of fiscal year	Apri
Ongoing charges*	1.84%
Management fee	1.50%
Reference currency	EUR
Dividend payment	none (reinvesting)
Sales fee	max. 3.00%
Exit charge	0.0%
Legal structure	SICAV
Benchmark (BM)	No representative benchmark
a	vailable for this fund share class

*The costs of managing the sub-fund are calculated quarterly in arrears and may vary. Detailed information on these costs and any additional costs can be found in the Sales Prospectus / KID.

Article 8

Settlement Details

SFDR classification

Subscriptions/Redemptions	daily
Notice Period subs/reds	n.a.
Settlement subs / reds	T+2 / T+2
Order cut-off (CET)	12:00
Swing Pricing	yes
Min. Initial Investment	n.a.

Statistical Ratios	Fund
Volatility	9.05%
Beta	n.a.
Sharpe Ratio	-0.80
Information Ratio	n.a.
Tracking Error	n.a.

The statistical ratios are calculated on the basis of the previous months (36 months, basis EUR). Risk-free interest rate: 1.79%



J. Safra Sarasin

JSS Sust. Bond - Global Convertibles P EUR acc hedged

Data as of 31 August 2024 | Source: JSS Investmentfonds Ltd | Page 2 of 2

Review

During August, the global convertible portfolio posted a positive absolute return and outperformed the FTSE Global Focus Convertible Index. Outperformance was largely driven by overweight positioning and security selection within health care, while underweight positioning and security selection within utilities detracted. Regarding regions, security selection within North America positively impacted performance, while underweight positioning and security selection within Asia Pacific detracted. At the issuer level, positive performance was generated by out-of-benchmark exposure to Axon Enterprise, whereas out-of-benchmark exposure to Screen Holdings detracted.

Outlook

We continue to have a cautious view of global equities and corporate credit, with an expectation for continued bouts of volatility. Although corporate fundamentals remain resilient and growth prospects have improved, macro forces of sustained inflation and tighter credit conditions remain headwinds. However, we believe convertibles are set up well for positive relative returns given their historically smaller distance to bond floor and moderately positive equity sensitivity. Regarding new issuance, August saw USD 3.6 billion in proceeds come to global markets.

Legal notices - Edition Switzerland:

Information for investors in Switzerland: This publication is marketing material for an investment, which has been prepared solely for the information and exclusive use of the recipient in Switzerland. The articles of incorporation as well as the annual and semi-annual reports, prospectus (all in German or English) and/or key information document (KID) are generally (in German, French, Italian and English) available free of charge from J. Safra Sarasin Investmentfonds Ltd. or at https://jsafrasarasin.com/content/jsafrasarasin/language-masters/de/products/funds-list.html

The statements in this document neither can be interpreted as investment, tax or other advice nor do they constitute an offer nor an invitation to buy shares of the Sub-Fund, and do not replace individual advice and risk disclosure by a qualified financial, legal and/or tax advisor.

JSS Investmentfonds II SICAV is a UCITS organised as an open-ended investment company (société d'investissement à capital variable – "SICAV") under the law of Luxembourg (the "Fund"), and is regulated by the Commission de Surveillance du Secteur Financier ("CSSF"). The investment described in this document is a sub-fund of JSS Investmentfonds II SICAV (the "Sub-Fund"). Potential investors should consult the key information document (KID), the prospectus and all legally relevant local offering documents before making any investment and, in particular, inform themselves comprehensively about the risks associated with the Sub-Fund. Detailed information about risks and rewards is available in the prospectus or KID of the share classes of the Sub-Fund. Past performance is not indicative of current or future performance.

Performance was calculated on the basis of the net asset value and, if applicable, the reinvested gross dividend. When calculating the performance, all costs charged to the Fund and Sub-Fund were taken into account in order to obtain a net performance. The performance shown does not include (if and where applicable) any commissions and costs incurred at investor level on subscription and redemption of shares. Additional commissions, costs and taxes incurred at investor level have a negative impact on performance. Investments in foreign currencies involve a currency risk, as the return in the investor's currency may be higher or lower due to exchange rate fluctuations. The value of the investor's investment may therefore, as well as for other reasons, increase or decrease. Therefore, there is no guarantee that investors will receive back the full amount of their invested capital upon redemption.

The issuer of this factsheet is not in a position to provide details of any one-off or recurring commissions paid to the bank / by the bank and / or to the fund broker / by the fund broker in connection with this Sub-Fund. Source of performance data: J. Safra Sarasin Investmentfonds AG, Datastream & SIX. All views and forecasts are based on the best of the issuer's knowledge and belief at the time of publication and are subject to change without notice. As some of the information in this publication has been obtained from third parties, the accuracy, completeness and correctness of the information contained in this publication cannot be guaranteed. The list of countries where the Sub-Fund is registered can be obtained from J. Safra Sarasin Investmentfonds Ltd., which may decide to terminate the arrangements made for the marketing of the Fund or Sub-Fund in any given country. Persons domiciled, resident or located in the U.S. or having U.S. citizenship are not permitted to hold shares of the Sub-Fund and it is prohibited to publicly offer, issue or sell these shares to persons domiciled, resident or located in the U.S. or having U.S. citizenship. © J. Safra Sarasin