
# IAM-European Equity Fund (CHF)

Share class A / Currency CHF

31.08.2024

## Investment focus and suitability

The fund invests exclusively in European shares (excluding Switzerland). Priority is given to a limited number of renowned companies that are among the market leaders in their sector, and are taking full advantage of the radical changes that have been taking place in the corporate world for several years. These companies offer good growth opportunities with improved yield transparency. The fund is denominated in CHF.



#### Performance in % 80 60 40 18.5 16.5 20 -1.2 -12 4 -202019 2015 2016 2017 2018 2020 2021 2022 2023 2024 Perf. A Perf. A since inception

in %	YTD	1M	3M	6M	1Y	3Y p.a.	5Y p.a.	10Y p.a.	since launch p.a.
Fund	11.79	0.11	-1.01	4.74	10.53	-0.59	2.18	1.92	2.20
Rolling perf.	31.08. - 31.08.		31.08.2 - 31.08.2		31.08.20 - 31.08.20		1.08.2020 1.08.2021		08.2019 08.2020
Fund		10.53		7.69	-17.	46	19.85		-5.40

Past performance is not an indicator of current or future trends. The performance values refer to the net asset value and are calculated without the commission and costs incurred on issue, redemption or swapping (e.g. transaction and custody costs of the investor). The indications are based on figures denominated in CHF. If this currency is different from the currency of the country in which the investor is resident, the return may increase or decrease as a result of currency fluctuations. Indices cannot be purchased directly.

## Statistics

Volatility fund/benchmark (%)	12.85 / 15.27 <sup>1</sup>	Tracking Error (%)	5.60 <sup>1</sup>
Information ratio/Sharpe ratio	-0.03 / -0.10 <sup>1</sup>	Correlation	0.941
Jensen Alpha/Beta	-0.01 / 0.79 <sup>1</sup>		

¹computed over 3 years

## Important legal information

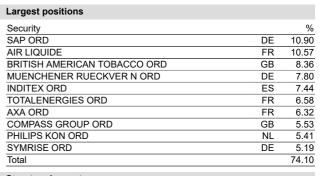
Sources: Bloomberg, Rimes, Carne. Please note the important legal information at the end of this document. Before subscribing, read the prospectus and the KIID which are available at www.carnegroup.com or from your distributor.

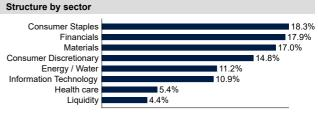
The mentioned financial instruments are provided for illustrative purposes only and shall not be considered as a direct offering, investment recommendation or investment advice. Allocations and holdings are subject to change.

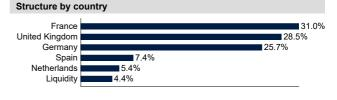


Marketing material

Base data					
NAV per share	CHF 1'338.74				
Total fund assets	CHF 43.19 M				
Base currency	CHF				
Share class	A CHF Inc (distribution)				
Bloomberg Ticker	IAMEUEQ SW				
Security code ISIN	CH0005999872				
Security code CH	599987				
Investment manager	IAM Independent Asset Management SA				
Fund management company	Carne Global Fund Managers (Schweiz) AG				
Custodian	State Street Bank International GmbH Munich Zurich branch				
Legal structure	FCP under the law of Switzerland				
Launch date	05.05.1997				
Domicile	Switzerland				
Benchmark	MSCI Europe ex CH PI				
Last distribution	CHF 17.740286 (Pay Date: 10.04.2024)				
Total Expense Ratio	1.55% (30.06.2024)				
Spreads ifo the Fund	Issue: 0.25% Redemption: 0.25%				
Commission	Issue: max. 5.00% Redemption: 0.00%				
Registered in	СН				







# IAM-European Equity Fund (CHF)



Share class A / Currency CHF

31.08.2024

Marketing material

Capital at risk. All financial investments involve an element of risk. Therefore, the value of the investment and the income from it will vary and the initial investment amount cannot be guaranteed.

### Glossarv

Alpha (Jensen's): Jensen's Alpha measures the performance of an investment (fund) in relation to its benchmark. A positive alpha means that the value of the fund has generated a higher return than the benchmark.

Benchmark (BM): An index that can be used by an investment fund as the basis of comparison for assessing the performance achieved.

Beta:the beta coefficient describes to what extent the price of a share tracks the value of an index, i.e. if the share performs better or worse than the market.

Correlation: A statistic measurement which shows the linear relationship (or degree of parallel movement) between two series of figures, for example the performance of two

Duration: Refers to the period of time that capital is tied into a monetary or bond investment or in other debt securities, and determines the sensitivity of the price to interest rate changes. Unlike residual maturity, the duration also takes into account interest payments and other inflows from invested capital. **Funds of Funds:** These are investment funds which invest their fund assets in other target funds.

High water mark: The high water mark principle establishes a cap on or allows for a potential rise in performance fees. According to this principle, the investment fund manager only receives the relevant remuneration when the fund exceeds the highest level of return that it has ever achieved.

Information ratio: The information ratio expresses the ratio of additional returns generated to the extra risk involved. The value generated can be used to evaluate active

Modified duration: A risk indicator that measures the effect of price fluctuations on a bond issue or a portfolio of bond issues

Residual maturity: Time remaining until a bond must be repaid.

Risk rating (SRI): The summary risk indicator is a combination of a market risk measure and credit risk measure. The market risk measure is based on an annualized volatility measure, calculated over the last 5 years of history if available. Where 5 years' performance history is not available the data is supplemented by proxy fund, benchmark data or a simulated historical series as appropriate. This profile is determined using historical data, as such may not be a reliable indication for the future risk profile. The credit risk measure is assessing credit and concentration risk within the portfolio. The indicators are not guaranteed and may shift over time. The lowest category does not mean 'risk free'.

Sharpe ratio: The Sharpe ratio (risk-adjusted performance) is generated by calculating the difference between the average annualised return and the risk-free return. The resulting figure is divided by the annualised standard deviation of the returns. The higher the Sharpe ratio, the better the fund performance in relation to the risk potential of its

Total Expense Ratio (TER): The TER is a measure of the total annual expenses incurred by a fund and is expressed as a percentage. It allows an accurate comparison of the costs of funds from different companies to be made.

Tracking error: The tracking error measures the divergence between the return of a fund in relation to its benchmark.

Volatility: A risk indicator demonstrating the fluctuation range (for example of the price or return of a security or fund unit) over a defined period; volatility is most often calculated using standard deviation. The higher the volatility, the greater the fluctuation range.

Yield to maturity: The yield to maturity is the average yield generated by an investment each year if it is held until expiry.

Yield to worst: The lowest potential rate of return an investor could receive on investment in a callable bond, assuming the bond does not go into default.

## Disclaimer

## Important legal information

The information in this document is given for information purposes only and does not qualify as investment advice. No liability is assumed for the accuracy and completeness of the information. Opinions and assessments contained in this document may change and reflect the point of view of Carne Global Fund Managers in the current economic environment. This document qualifies as marketing material. Investments should only be made after a thorough reading of the current prospectus and/or the fund regulations, the current simplified prospectus (or the Key Investor Information Document, as soon as it is available), the articles of association, and the current annual and semi-annual reports (the "legal documents"), as well as after consulting an independent finance and tax specialist. The value of the units and the return they generate can go down as well as up. They both are affected by market volatility and by fluctuations in exchange rates. Carne Global Fund Managers does not assume any liability for possible losses. The performance of past values and returns is no indicator of their current or future development. The performance of values and returns does not include the fees and costs which may be charged when buying, selling and/or switching units. The fund described here is an investment fund according to Swiss law (other funds for traditional investments) and is admitted for public distribution and offering exclusively in Switzerland. Particularly, the funds are not registered and, therefore, may not be offered for sale or be sold in the United States of America and their dependencies. Fund Management Company is Carne Global Fund Managers (Switzerland) Ltd., Beethovenstrasse 48, 8002 Zurich.