

### Data as of 31.10.2024

### Objectives and investment universe

Asset class Equity

Style Index Management

BCV SPI Indexed is an index fund and its objective is to replicate the gross performance of its benchmark index, the SPI TR. The sub-fund applies a physical replication of the components of its benchmark index. The SPI TR index serves as a benchmark for the entire Swiss equity market, including large, mid and small caps.

Class Z: open to qualified investors who have previously concluded a specific written agreement with Banque Cantonale Vaudoise for the remuneration of its asset management activities.

#### **Fund facts**

 Legal structure
 Mutual Fund

 Fund domicile
 Switzerland

 Fund manager
 Urs Von Gunten

 Raphaël Gillieron

 Benchmark
 SPI® TR

Launch date 31.01.2024

 Security number / ISIN
 132250577 / CH1322505772

 Base currency
 CHF

 Liquidity
 Daily

 NAV
 CHF 106.37

 High / Low 2024
 CHF 111.80 / 98.25

 Fund assets in million
 CHF 130.15

Flat fee 0.00% Last distribution Net income reinvested

Incidental subscription/redemption fees (in favour of the fund) : 0.01% / 0.01%

### Issue and redemption of units

Cut-off day/time for client orders D 14:00\*
NAV date (reference date for market D

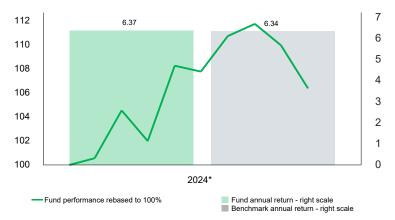
prices)

Value date D+2 Liquidity Daily

\* cut-off time with BCV

#### Performance in CHF (%)

					annualised		
	1 Month	3 M.	YTD	1 Year	3 Years	5 Years	
Fund	-3.26	-3.94	6.37	-	-	-	
Index	-3.27	-3.94	6.34		-	-	
Volatility <sup>(1)</sup>				-	-	-	
Index				-	-	-	
Sharpe Ratio <sup>(1)</sup>				-	-	-	
Index				-	-	-	
Tracking error				-		-	



<sup>\*</sup> Since 31/01/2024

### Risk profile

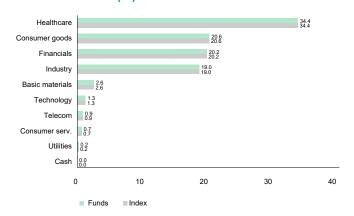


The synthetic risk indicator (SRI) is used to assess the risk level of this product compared to others, taking into account market and credit risks. Its calculation method is based on the assumption that the investor holds the fund for the recommended holding period.

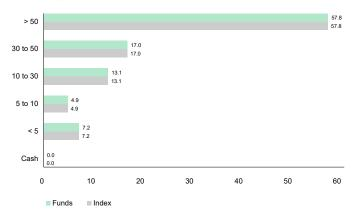


# Data as of 31.10.2024

# Sector breakdown (%)



# Market capitalisation breakdown in CHF (%)



Statistics over 3 years***	Fund	Index	Fund vs Index	
Total return	6.37%	6.34%	Tracking error	0.03
Annualised return	n.a.	n.a.	Information ratio	n.a.
Sharpe Ratio <sup>(1)</sup>	n.a.	n.a.	Beta	1.00
Positive months	55.56%	55.56%	Correlation	1.00
Max drawdown <sup>(1)</sup>	-4.12%	-4.11%		
Risk free rate	1.57%			

# The largest holdings (%)

Nestlé	13.76
Roche	12.67
Novartis	12.34
UBS Group	5.52
ABB	4.92
Zurich Insurance	4.81
Richemont	4.34
Holcim	2.97
Alcon	2.56
Sika	2.49

# Monthly performance in CHF (%)

\*\*\* or since inception if less than 3 years

	2020		2021		2022		2023		2024	
	Fund	Benchmark	Fund	Benchmark	Fund	Benchmark	Fund	Benchmark	Fund	Benchmark
January										
February									0.56	0.56
March									3.96	3.94
April									-2.44	-2.44
May									6.15	6.14
June									-0.45	-0.46
July									2.75	2.75
August									0.91	0.90
September									-1.59	-1.59
October									-3.26	-3.27
November										
December										
Year		3.82		23.38		-16.48		6.09	6.37	6.34





Data as of 31.10.2024

BCV Asset Management Place St-François 14 1003 Lausanne

Tel. 021/212 20 51 Email: fonds@bcv.ch Website: www.bcv.ch/invest

BCV Fund Desk Place St-François 14 1003 Lausanne - Suisse

Tel. 021/ 212 40 26 Fax. 021/ 212 16 56 Email: fund.desk@bcv.ch BCV Asset Management Talstrasse 70 8001 Zürich

> Tel. 044/ 388 71 30 Email: fonds@bcv.ch

(1) Calculation frequency of risk data: weekly

Sources: BCV / GERIFONDS / BLOOMBERG

Copyright BCV

#### IMPORTANT INFORMATION

This document is a monthly marketing sheet. The information and opinions contained in this document were obtained from reliable sources at the time of publication. BCV disclaims alliability or responsibility for any loss or damages of any kind relating to such information or opinions, which may be changed without notice. This document was drawn up by BCV's Asset Management Department purely for information purposes, and does not constitute an invitation to make an offer, an offer to buy or sell, a personalized investment recommendation or financial analysis within the meaning of the Swiss Bankers Association's "Directives on the independence of financial research." Interim and annual reports, prospectuses, contracts and KID concerning funds managed or distributed by BCV may be obtained free of charge from BCV (place St-François 14, 1003 Lausanne, Switzerland) or from the fund manager GERIFONDS SA (www.gerifonds.ch). The risks inherent in certain investments, particularly alternative investments, derivatives and investments in emerging markets, may not be suitable for all investors. For more detailed information on these products, please read the Swiss Banking brochure on special risks in securities trading. Past performance is no guarantee of current or future performance. The performance data don't take into account commissions or fees for the issuance/purchase or redemption/sale of units. As the fund has no benchmark index, its performance is not compared to such an index. The contents of this publication may have been used by BCV Group prior to their release. Distribution of this document and/or the sale of certain products may be prohibited or subject to restrictions for persons in jurisdictions other than Switzerland (e.g. EU, UK, USA and US persons).