

Data as of 31.08.2024

Objectives and investment universe

Asset class Equity

Style Index Management

BCV SPI Indexed is an index fund and its objective is to replicate the gross performance of its benchmark index, the SPI TR. The sub-fund applies a physical replication of the components of its benchmark index. The SPI TR index serves as a benchmark for the entire Swiss equity market, including large, mid and small caps.

Class B: open to (i) investors who subscribe and maintain a minimum of CHF 5 million, (ii) investors whose units are subscribed for under a management or advisory mandate according to the terms of the fund contract, and (iii) collective investment schemes.

Fund facts

Legal structure Mutual Fund
Fund domicile Switzerland
Fund manager Urs Von Gunten
Raphaël Gillieron
Benchmark SPI® TR
Launch date 31.01.2024

Security number / ISIN 132250569 / CH1322505699

 Base currency
 CHF

 Liquidity
 Daily

 NAV
 CHF 111.67

 High / Low 2024
 CHF 111.67 / 98.25

 Fund assets in million
 CHF 130.90

 Flat fee
 0.11%

Last distribution (gross)

Incidental subscription/redemption fees (in favour of the fund) : $0.01\% \ / \ 0.01\%$

Issue and redemption of units

Cut-off day/time for client orders D 14:00*
NAV date (reference date for market D

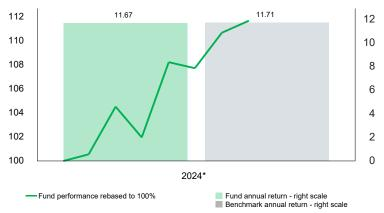
prices)

Value date D+2 Liquidity Daily

* cut-off time with BCV

Performance in CHF (%)

| | | | | | annualised | | |
|-----------------------------|---------|------|-------|--------|------------|---------|--|
| | 1 Month | 3 M. | YTD | 1 Year | 3 Years | 5 Years | |
| Fund | 0.90 | 3.19 | 11.67 | - | - | - | |
| Index | 0.90 | 3.20 | 11.71 | | - | - | |
| Volatility ⁽¹⁾ | | | | - | - | - | |
| Index | | | | - | - | - | |
| Sharpe Ratio ⁽¹⁾ | | | | - | - | - | |
| Index | | | | - | - | - | |
| Tracking error | | | | - | - | - | |



^{*} Since 31/01/2024

Risk profile

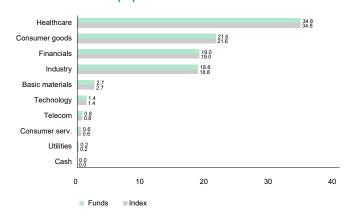


The synthetic risk indicator (SRI) is used to assess the risk level of this product compared to others, taking into account market and credit risks. Its calculation method is based on the assumption that the investor holds the fund for the recommended holding period.

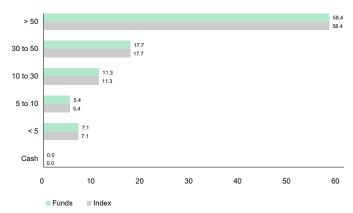


Data as of 31.08.2024

Sector breakdown (%)



Market capitalisation breakdown in CHF (%)



| Statistics over 3 years*** | Fund | Index | Fund vs Index | |
|-----------------------------|--------|--------|-------------------|------|
| Total return | 11.67% | 11.71% | Tracking error | 0.05 |
| Annualised return | n.a. | n.a. | Information ratio | n.a. |
| Sharpe Ratio ⁽¹⁾ | n.a. | n.a. | Beta | 1.00 |
| Positive months | 71.43% | 71.43% | Correlation | 1.00 |
| Max drawdown ⁽¹⁾ | -3.81% | n.a | | |
| Risk free rate | 1.57% | | | |

The largest holdings (%) Nestlé

| Nestlé | 14.59 |
|------------------|-------|
| Roche | 12.90 |
| Novartis | 12.78 |
| UBS Group | 5.14 |
| ABB | 4.75 |
| Richemont | 4.40 |
| Zurich Insurance | 4.40 |
| Holcim | 2.71 |
| Sika | 2.67 |
| Lonza | 2.53 |

Monthly performance in CHF (%)

*** or since inception if less than 3 years

| | 2020 | | 2021 | | 2 | 2022 | | 2023 | | 2024 | |
|-----------|------|-----------|------|-----------|------|-----------|------|-----------|-------|-----------|--|
| | Fund | Benchmark | Fund | Benchmark | Fund | Benchmark | Fund | Benchmark | Fund | Benchmark | |
| January | | | | | | | | | | | |
| February | | | | | | | | | 0.55 | 0.56 | |
| March | | | | | | | | | 3.95 | 3.94 | |
| April | | | | | | | | | -2.45 | -2.44 | |
| May | | | | | | | | | 6.14 | 6.14 | |
| June | | | | | | | | | -0.46 | -0.46 | |
| July | | | | | | | | | 2.74 | 2.75 | |
| August | | | | | | | | | 0.90 | 0.90 | |
| September | | | | | | | | | | | |
| October | | | | | | | | | | | |
| November | | | | | | | | | | | |
| December | | | | | | | | | | | |
| Year | | 3.82 | | 23.38 | | -16.48 | | 6.09 | 11.67 | 11.71 | |





Data as of 31.08.2024

BCV Asset Management Place St-François 14 1003 Lausanne

Tel. 021/212 20 51 Fmail: fonds@bcv.ch Website: www.bcv.ch/invest

BCV Fund Desk Place St-François 14 1003 Lausanne - Suisse

Fax. 021/212 16 56 Email: fund.desk@bcv.ch

Tel. 021/212 40 26

(1) Calculation frequency of risk data: weekly

Sources: BCV / GERIFONDS / BLOOMBERG Copyright BCV

IMPORTANT INFORMATION

This document is a monthly marketing sheet. The information and opinions contained in this document were obtained from reliable sources at the time of publication. BCV disclaims allliability or responsibility for any loss or damages of any kind relating to such information or opinions, which may be changed without notice. This document was drawn up by BCV's Asset Management Department purely for information purposes, and does not constitute an invitation to make an offer, an offer to buy or sell, a personalized investment recommendation or financial analysis within the meaning of the Swiss Bankers Association's "Directives on the independence of financial research." Interim and annual reports, prospectuses, contracts and KID concerning funds managed or distributed by BCV may be obtained free of charge from BCV (place St-François 14, 1003 Lausanne, Switzerland) or from the fund manager GERIFONDS SA (www.gerifonds.ch). The risks inherent in certain investments, particularly alternative investments, derivatives and investments in emerging markets, may not be suitable for all investors. For more detailed information on these products, please read the Swiss Banking brochure on special risks in securities trading. Past performance is no guarantee of current or future performance. The performance data don't take into account commissions or fees for the issuance/purchase or redemption/sale of units. As the fund has no benchmark index, its performance is not compared to such an index. The contents of this publication may have been used by BCV Group prior to their release. Distribution of this document and/or the sale of certain products may be prohibited or subject to restrictions for persons in jurisdictions other than Switzerland (e.g. EU, UK, USA and US persons).

BCV Asset Management Talstrasse 70 8001 Zürich

Tel. 044/ 388 71 30 Email: fonds@bcv.ch