

## Data as of 30.11.2024

## Objectives and investment universe

Asset class Equity

Style Index Management

BCV SPI 20 Indexed is an index fund and its objective is to replicate the gross performance of its benchmark index, the SPI 20 TR. The sub-fund applies a physical replication of the components of the SPI 20 TR index. The index consists of equity securities of the 20 largest Swiss companies in terms of market capitalisation and liquidity.

ZP Class: open to investors within the meaning of Art. 38a al. WTO who have previously concluded a specific written agreement with BCV for separate payment of the remuneration for the management, asset management and the tasks of the depositary bank for the sub-fund.

#### **Fund facts**

 Legal structure
 Mutual Fund

 Fund domicile
 Switzerland

 Fund manager
 Urs Von Gunten

 Raphaël Gillieron

 Benchmark
 SPI 20 TR

 Launch date
 25 01 2024

Security number / ISIN 132250643 / CH1322506432

 Base currency
 CHF

 Liquidity
 Daily

 NAV
 CHF 107.69

 High / Low 2024
 CHF 113.95 / 98.96

 Fund assets in million
 CHF 335.84

 Flat fee
 0.00%

Last distribution Net income reinvested

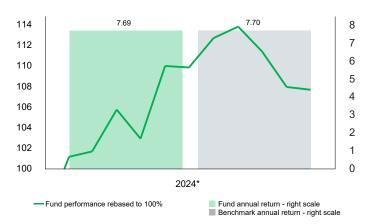
Incidental subscription/redemption fees (in favour of the fund) : 0.01% / 0.01%

#### Issue and redemption of units

Cut-off day/time for client orders D 14:00\*
NAV date (reference date for market prices) D
Value date D+2
Liquidity Daily

## Performance in CHF (%)

	_	-			annualised		
	1 Month	3 M.	YTD	1 Year	3 Years	5 Years	
Fund	-0.25	-5.39	7.69	-	-	-	
Index	-0.26	-5.39	7.70		-	-	
Volatility <sup>(1)</sup>				-	-	-	
Index				-	-	-	
Sharpe Ratio <sup>(1)</sup>				-	-	-	
Index				-	-	-	
Tracking error				-	-	-	



<sup>\*</sup> Since 25/01/2024

## Risk profile



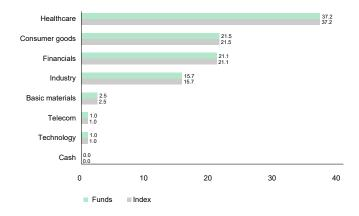
The synthetic risk indicator (SRI) is used to assess the risk level of this product compared to others, taking into account market and credit risks. Its calculation method is based on the assumption that the investor holds the fund for the recommended holding period.

<sup>\*</sup> cut-off time with BCV

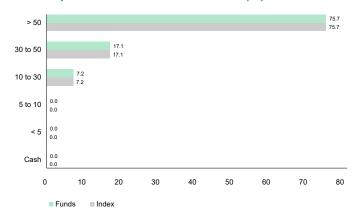


# Data as of 30.11.2024

## Sector breakdown (%)



## Market capitalisation breakdown in CHF (%)



#### Statistics over 3 years\*\*\* Fund Index Fund vs Index Total return 7.69% 7.70% Tracking error 0.03 Annualised return n.a. n.a. Information ratio n.a. Sharpe Ratio<sup>(1)</sup> n.a. Beta 1.00 n.a. Positive months 50.00% 50.00% Correlation 1.00 Max drawdown<sup>(1)</sup> -6.49% -6.48%

1.57%

# The largest holdings (%)

Nestlé	16.15
Novartis	15.37
Roche	14.47
UBS Group	7.42
Zurich Insurance	6.59
ABB	6.46
Richemont	5.32
Holcim	3.92
Alcon	3.15
Swiss Re	3.08

## Monthly performance in CHF (%)

Risk free rate

\*\*\* or since inception if less than 3 years

		( /								
	2020		2021		2022		2023		2024	
	Fund	Benchmark	Fund	Benchmark	Fund	Benchmark	Fund	Benchmark	Fund	Benchmark
January									1.18	1.18
February									0.51	0.52
March									3.99	3.99
April									-2.67	-2.66
May									6.86	6.86
June									-0.14	-0.13
July									2.60	2.60
August									0.98	0.99
September									-2.12	-2.12
October									-3.10	-3.09
November									-0.25	-0.26
December										
Year									7.69	7.70





Data as of 30.11.2024

**BCV** Asset Management Place St-François 14 1003 Lausanne

Tel 021/212 20 51 Fmail: fonds@bcv.ch Website: www.bcv.ch/invest

**BCV Fund Desk** Place St-François 14 1003 Lausanne - Suisse

Tel. 021/212 40 26 Fax. 021/212 16 56 Email: fund.desk@bcv.ch

(1) Calculation frequency of risk data: weekly

Sources: BCV / GERIFONDS / BLOOMBERG Copyright BCV

## IMPORTANT INFORMATION

SIX Index SA (hereinafter: SIX) is the source of the SPI® index and the data comprised therein. SIX has not been involved in any way in the collection of the information contained in this document. SIX does not give any warranty and excludes any liability (negligent or otherwise) for the accuracy, adequacy, correctness, completeness, timeliness, completeness or quality of the information contained herein, accuracy, completeness, timeliness or fitness for a particular purpose and whether or not there are any errors, omissions or interruptions in the index or its data. Any dissemination or further distribution of any such information pertaining to SIX is prohibited.

This document is a monthly marketing sheet. The information and opinions contained in this document were obtained from reliable sources at the time of publication. BCV disclaims allliability or responsibility for any loss or damages of any kind relating to such information or opinions, which may be changed without notice. This document was drawn up by BCV's Asset Management Department purely for information purposes, and does not constitute an invitation to make an offer, an offer to buy or sell, a personalized investment recommendation or financial analysis within the meaning of the Swiss Bankers Association's "Directives on the independence of financial research." Interim and annual reports, prospectuses, contracts and KID concerning funds managed or distributed by BCV may be obtained free of charge from BCV (place St-François 14, 1003 Lausanne, Switzerland) or from the fund manager GERIFONDS SA (www.gerifonds.ch). The risks inherent in certain investments, particularly alternative investments, derivatives and investments in emerging markets, may not be suitable for all investors. For more detailed information on these products, please read the Swiss Banking brochure on special risks in securities trading. Past performance is no guarantee of current or future performance. The performance data don't take into account commissions or fees for the issuance/purchase or redemption/sale of units. The contents of this publication may have been used by BCV Group prior to their release. Distribution of this document and/or the sale of certain products may be prohibited or subject to restrictions for persons in jurisdictions other than Switzerland (e.g. EU, UK, USA and US persons).

**BCV** Asset Management Talstrasse 70 8001 Zürich

Tel. 044/ 388 71 30 Email: fonds@bcv.ch