

Data as of 30.09.2024

Objectives and investment universe

Asset class Equity
Style Gestion active

The objective of BCV SPI 20 is to generate a capital gain over the long term. The fund invests in companies that are headquartered in Switzerland or conduct a predominant part of their business in Switzerland and are included in the SPI 20 index. The sub-fund has little diversification and seeks out the best investment opportunities through a management approach combining qualitative, fundamental, and behavioural analysis.

Class C: open to investors who subscribe and maintain a minimum of CHF

Fund facts

Legal structure Mutual Fund
Fund domicile Switzerland
Fund manager Eric Chassot
Sylvain Bornand
Benchmark SPI 20
Launch date 09.01.2024

Security number / ISIN 130684847 / CH1306848479

 Base currency
 CHF

 Liquidity
 Daily

 NAV
 CHF 110.81

 High / Low 2024
 CHF 113.46 / 98.42

 Fund assets in million
 CHF 136.50

 Flat fee
 0.30%

Last distribution (gross)

Incidental subscription/redemption fees (in favour of the fund) : $0.05\% \ / \ 0.05\%$

Issue and redemption of units

Cut-off day/time for client orders D 14:00*
NAV date (reference date for market D

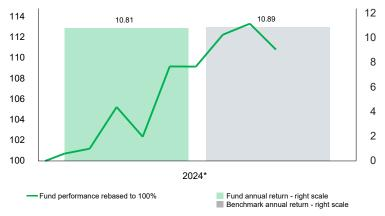
prices)

Value date D+2 Liquidity Daily

* cut-off time with BCV

Performance in CHF (%)

					annualised		
	1 Month	3 M.	YTD	1 Year	3 Years	5 Years	
Fund	-2.22	1.51	10.81	-	-	-	
Index	-2.12	1.42	10.89		-	-	
Volatility ⁽¹⁾				-	-	-	
Index				-	-	-	
Sharpe Ratio ⁽¹⁾				-	-	-	
Index				-	-	-	
Tracking error					-		



^{*} Since 09/01/2024

Risk profile

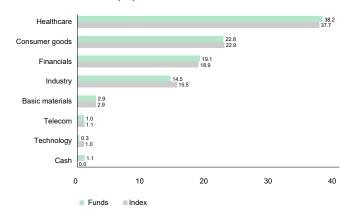


The synthetic risk indicator (SRI) is used to assess the risk level of this product compared to others, taking into account market and credit risks. Its calculation method is based on the assumption that the investor holds the fund for the recommended holding period.

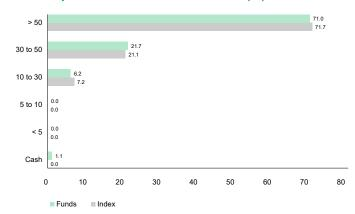


Data as of 30.09.2024

Sector breakdown (%)



Market capitalisation breakdown in CHF (%)



Statistics over 3 years***	Fund	Index	Fund vs Index	
Total return	10.81%	10.89%	Tracking error	0.62
Annualised return	n.a.	n.a.	Information ratio	n.a.
Sharpe Ratio ⁽¹⁾	n.a.	n.a.	Beta	0.98
Positive months	62.50%	62.50%	Correlation	1.00
Max drawdown ⁽¹⁾	-4.22%	n.a		
Risk free rate	1.58%			

The largest holdings (%)

Nestlé	17.17
Roche	15.53
Novartis	15.32
UBS Group	6.45
Zurich Insurance	5.75
Richemont	5.67
ABB	5.14
Sika	4.08
Alcon	3.25
Holcim	3.07

Monthly performance in CHF (%)

*** or since inception if less than 3 years

	2	2020		2021		2022		2023		2024	
	Fund	Benchmark	Fund	Benchmark	Fund	Benchmark	Fund	Benchmark	Fund	Benchmark	
January									0.71	0.70	
February									0.48	0.52	
March									4.00	3.99	
April									-2.75	-2.66	
May									6.67	6.86	
June									-0.02	-0.13	
July									2.84	2.60	
August									0.95	0.99	
September									-2.22	-2.12	
October											
November											
December											
Year									10.81	10.89	



Data as of 30.09.2024

BCV Asset Management Place St-François 14 1003 Lausanne

Tel. 021/212 20 51 Email: fonds@bcv.ch Website: www.bcv.ch/invest

BCV Fund Desk Place St-François 14 1003 Lausanne - Suisse

Tel. 021/212 40 26 Fax. 021/212 16 56 Email: fund.desk@bcv.ch

(1) Calculation frequency of risk data: weekly

Sources: BCV / GERIFONDS / BLOOMBERG Copyright BCV

- - p y . . g . . . - c .

IMPORTANT INFORMATION

SIX Index SA (hereinafter: SIX) is the source of the SPI® index and the data comprised therein. SIX has not been involved in any way in the collection of the information contained in this document. SIX does not give any warranty and excludes any liability (negligent or otherwise) for the accuracy, adequacy, correctness, completeness, timeliness, completeness or quality of the information contained herein, accuracy, completeness, timeliness or fitness for a particular purpose and whether or not there are any errors, omissions or interruptions in the index or its data. Any dissemination or further distribution of any such information pertaining to SIX is prohibited.

This document is a monthly marketing sheet. The information and opinions contained in this document were obtained from reliable sources at the time of publication. BCV disclaims allliability or responsibility for any loss or damages of any kind relating to such information or opinions, which may be changed without notice. This document was drawn up by BCV's Asset Management Department purely for information purposes, and does not constitute an invitation to make an offer, an offer to buy or sell, a personalized investment recommendation or financial analysis within the meaning of the Swiss Bankers Association's "Directives on the independence of financial research." Interim and annual reports, prospectuses, contracts and KID concerning funds managed or distributed by BCV may be obtained free of charge from BCV (place St-François 14, 1003 Lausanne, Switzerland) or from the fund manager GERIFONDS SA (www.gerifonds.ch). The risks inherent in certain investments, particularly alternative investments, derivatives and investments in emerging markets, may not be suitable for all investors. For more detailed information on these products, please read the Swiss Banking brochure on special risks in securities trading. Past performance is no guarantee of current or future performance. The performance data don't take into account commissions or fees for the issuance/purchase or redemption/sale of units. The contents of this publication may have been used by BCV Group prior to their release. Distribution of this document and/or the sale of certain products may be prohibited or subject to restrictions for persons in jurisdictions other than Switzerland (e.g. EU, UK, USA and US persons).

BCV Asset Management Talstrasse 70 8001 Zürich

Tel. 044/ 388 71 30 Email: fonds@bcv.ch