Luxembourg UCITS Equity fund 2019-12-31

Fund share class key figures

2019-12-31

Assets in EUR million (Fund)	347.13 (868.06)
Share class NAV in EUR	587.58
Inception date (Fund)	2007-08-16 (2007-08-16)
SRRI	6
Benchmark	MSCI World Communication Services and Information Technology

The fund's investment strategy

The fund invests mainly in equities of companies operating in or associated with the communications services and information technology sectors. Geographically, the fund has full flexibility.

The majority of the fund's investments will be components of or be securities with similar characteristics as the securities in the fund benchmark. The Investment Manager may use its discretion to invest in securities not included in the benchmark in order to take advantage of specific Investment opportunities.

The fund's investment objective

This actively managed fund aims to achieve a maximum return on investment over the long term without undue risk

The fund is suitable for investors wishing to attain defined investment objectives. The investor must have experience with volatile products.

The investor must be able to accept significant temporary losses, thus the fund is suitable to investors who can afford to set aside the capital for at least 5 years.

Responsible investments

The investment universe is carefully screened, taking into account DNB Groups Standard for Responsible Investments seeking to ensure that DNB does not contribute to human or labour rights violations, corruption, serious environmental harm and other actions which may be perceived to be unethical and/or unsustainable.

The funds investments are considered in relation to social, environmental and ethical criteria based on internationally recognised guidelines and principles including the UN Global Compact, the OECD Guidelines for Multinational Enterprises, the Ottawa Convention (international agreement on the prohibition of anti-personnel mines) as well as the Convention on Cluster Munitions

The fund is not categorised as an ESG fund as such, but the management of the fund adheres to DNB Asset Managements company-wide ESG guidelines. The guidelines aim to ensure that DNB Asset Management does not invest in companies which contribute to serious violation of human and labour rights, grave harm to the environment and serious corruption. Investments are not made in companies involved in pornography, production of tobacco or weapons which through normal use violate basic humanitarian principles.

Fund vs. index performance 10 years

2019-12-31



Performance	Fund	Index	Relative
Month-to-date return	1.40%	2.53%	-1.13%
Year-to-date return	34.03%	44.21%	-10.18%
1 month (rolling) return	0.71%	1.94%	-1.23%
3 month (rolling) return	5.57%	10.84%	-5.27%
1 year (rolling) return	35.06%	44.99%	-9.93%
3 year (rolling) annualized return	18.29%	16.71%	1.59%
5 year (rolling) annualized return	19.51%	15.95%	3.56%
10 year (rolling) annualized return	19.03%	17.04%	2.00%

Fund vs. index volatility 6 months rolling

2019-12-31



Portfolio risk	Fund	Index	Relative
Number of positions*	61	360	-299
Number of companies**	53	52	1
Volatility	10.84%	13.04%	-2.21%
Information ratio***			0.83

^{*}As of 2019-10-17

^{**}As of 2019-10-17

^{***}As of 2019-12-27

DNB Fund Technology Retail A (EUR)

Currency: EUR (Unhedged). Use of income: Accumulating

ISIN: LU0302296495. Bloomberg ticker: DNBNORT LX. WKN: A0MWAN

Luxembourg UCITS

Equity fund

2019-12-31

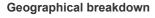
Top 10 companies 2019-11-28

Company	Geography	Country	Sector	Sub-Sector	Market cap	Currency	Weight (%)
Microsoft Corp	North America	United States	Information Technology	Software & Services	> 10bn USD	USD	8.36
Alphabet Inc	North America	United States	Communication Services	Media & Entertainment	> 10bn USD	USD	8.33
Facebook Inc	North America	United States	Communication Services	Media & Entertainment	> 10bn USD	USD	7.70
Vodafone Group Plc	Europe (EEA)	United Kingdom	Communication Services	Telecommunication Services	> 10bn USD	GBP	4.88
Nokia OYJ	Europe (EEA)	Finland	Information Technology	Technology Hardware & Equipment	> 10bn USD	EUR	3.97
Square Enix Holdings Co Ltd	Asia Pacific	Japan	Communication Services	Media & Entertainment	> 5bn USD	JPY	3.59
Ingenico Group SA	Europe (EEA)	France	Information Technology	Technology Hardware & Equipment	> 5bn USD	EUR	3.58
Orange SA	Europe (EEA)	France	Communication Services	Telecommunication Services	> 10bn USD	EUR	3.41
Deutsche Telekom Ag	Europe (EEA)	Germany	Communication Services	Telecommunication Services	> 10bn USD	EUR	3.11
Nintendo Co Ltd	Asia Pacific	Japan	Communication Services	Media & Entertainment	> 10bn USD	JPY	2.85
Sum							49.77

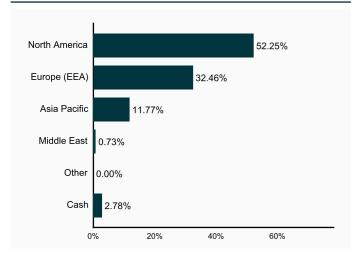
DNB Fund Technology Retail A (EUR)
Currency: EUR (Unhedged). Use of income: Accumulating

Luxembourg UCITS
Equity fund
2019-12-31

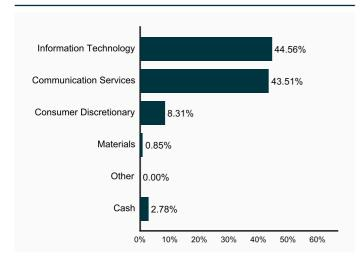
ISIN: LU0302296495. Bloomberg ticker: DNBNORT LX. WKN: A0MWAN



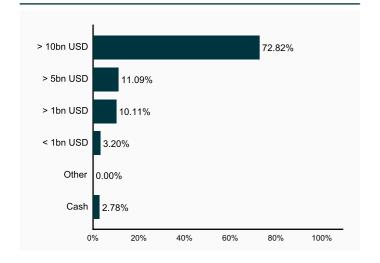
2019-12-27



Sector breakdown 2019-12-27

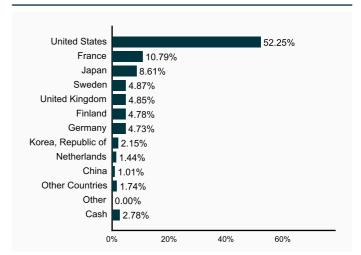


Market cap breakdown 2019-12-27



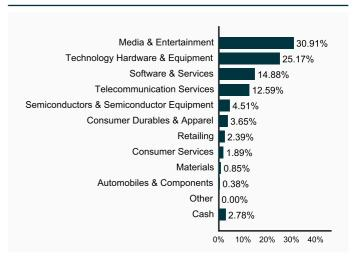
Country breakdown

2019-12-27



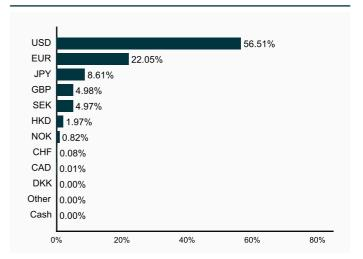
Sub-sector breakdown

2019-12-27



Currency breakdown

2019-12-27



Risk factors

Company risk:	The risk that something will happen to one or more companies in which the fund have invested causing those investments to lose value.
Concentration risk:	The risk that a negative event or shift in a particular sector or geography to which the fund's investments are exposed causing those investments to lose value.
Systematic risk:	The risk that e.g. an economic shocks or political instability in the market in which the fund invests causing all of the fund's investments to lose value.
Currency risk:	The risk that a negative change in a currency to which the fund is exposed causing these currency denominated investments to lose value.
Liquidity risk:	The risk that one or more of the funds investments could become hard to value, or to sell at a desired time and price.
Counterparty risk:	The risk that an entity with which the fund does business becomes unwilling or unable to honour its obligations to the fund.
Management risk:	The risk that portfolio management techniques that have worked well in normal market conditions prove ineffective during unusual conditions.
Valuation risk:	The risk that the administrator of the fund produces an erroneous valuation of the funds investments and its total net asset value.

Conditions

Minimum subscription	EUR 100
Liquidity	Daily
Cut-off	13:00 cet
Settlement	Normally 2 business days
Swing pricing	No
Management fee	1.50%
Performance fee	20% of excess performance
Subscription fee	Maximum 5%
Redemption fee	None
Transaction costs (ex post)	1.50%
Ongoing charges (ex post)	-
Incidental costs (ex post)	1.06%

Distribution and tax status

Legal status	SICAV
Austria	Yes
Finland	Yes
France	Yes
Germany	Yes
Iceland	Yes
Italy	Yes
Liechtenstein	Yes
Luxembourg	Yes
Norway	No
Portugal	Yes
Singapore	No
Sweden	Yes
Switzerland	Yes
UK	No

Target market

Investor type retail	Yes
Investor type professional	Yes
Basic investor	Yes
Informed investor	Yes
Advanced investor	Yes
No capital loss	No
No capital guarantee	Yes
Loss beyond capital	Yes
Execution only	Both
Execution with appropriateness test	Both
Independent investment advice	Both
Non-independent investment advice	Both
Portfolio management	Both

Disclaimer

Investments in investment funds always entail a financial risk. In volatile or uncertain market conditions, significant fluctuations in the value or return on that investment may occur. Investments in foreign securities or currencies involve additional risk as the foreign security or currency might lose value against the investor's reference currency. Alternative investments products and investment strategies (e.g. hedge funds or private equity) may be complex and may carry a higher degree of risk. Such risks can arise from extensive use of short sales, derivatives and leverage. Furthermore, the minimum investment periods for such investments may be longer than traditional investment products. Alternative investment strategies (e.g. hedge funds) are intended only for investors who understand and accept the risks associated with investments in such products. Historical returns, past performance and financial market scenarios are no guarantee of future returns. Investments in funds can both increase and decrease in value, and there is no guarantee that an investor will get the online invested amount back. Simplicant losses are always possible.

is no guarantee that an investor will get the entire invested amount back. Significant losses are always possible.

Further information can be found in the prospectus, the Key Investor Information Document (KIID), the articles of incorporation or the management regulations, the last annual report and the last semi-annual report. Prospective investors should refer to the prospectus and Key Investor Information Document (KIID) before any decision to invest. The fund's documents can be found free of charge in the funds' prospectus, management regulations/articles of incorporation and in the annual and semi-annual reports that are available in English and in German on www.dnbam.com, or at DNB Asset Management S.A.s premises at 13, rue Goethe, L-1637 Luxembourg, at the information agent in Germany (DNB Bank ASA Filiale Deutschland, Neuer Wall 72, 20354 Hamburg) and at the representative in Switzerland (CACEIS Switzerland S.A., route de Signy 35, CH-1260 Nvon).

The fund's key information documentation are also available free of charge in various languages on www.dnbam.com. DNB Fund has been registered with Commission de Valores Paying agent in Switzerland is Credit Agricole Suisse S.A., 4 Quai General Guisan, 1204, Geneva. The fund may not be offered, sold or delivered within the United States. DNB Asset Management S.A. is a company in the DNB Group, organisation number in the Luxembourg Trade and Companies Register RCS B 34 518. For Swiss investors only: Swiss Representative: CACEIS (Switzerland) SA, Route de Signy 35, CH-1260 Nyon, Switzerland Paying Agent: CACEIS Bank Luxembourg, Luxembourg, succursale de Nyon, Route de Signy 35, CH-1260 Nyon.