

# Barron Equity Fund

Factsheet, as of 31/07/2024

#### **Investment Objective**

The fund's investment objective is to achieve longterm capital growth through active investment in equities and flexible management of the equity portion.

Recommended minimum holding period: 5 years

# **Investment Policy**

The fund invests with an active investment approach directly and indirectly worldwide primarily in equities of large and medium-sized companies. The main investment regions are Switzerland, Europe, and North America.

For direct investments in equities, the investment focus is mainly on selecting companies with first-class, high-capitalized business models that grow above average and reliably, demonstrate high profitability and stability, and are led by entrepreneurially acting management teams.

However, the implementation of the investment policy can also be carried out wholly or partially indirectly through investments in derivatives, structured products, and investment funds, mainly using index-based products (e.g., ETFs or futures).

A significant management criterion is also the flexible management of the fund's equity portion. In case of a negative market assessment or in a difficult environment for equity investments (unfavorable market phases or cycles), the equity exposure can temporarily be reduced to below 51% of the fund assets.

# **Risk Rating**

Low		Medium			High	
1	2	3	4	5	6	7

This risk indicator assumes you hold the fund for 5 years (recommended holding period). If you sell the investment early, the actual risk can be significantly different, and you may get back less.

#### **Key Data**

**Fund Assets** Valor number ISIN number Asset Management Fee Performance Fee Fund accounting unit Reference currency of the share class Term of sub-fund Financial year Distribution of income Launch date Effective issue / redemption charges ("spread")for the fund

CHF 11'001'479 111353127 CH1113531276 1.5%

none CHF CHF

Unlimited July 1 to June 30 Accumulating May 11, 2021 Issue: 0.10% Redemption: 0.10%

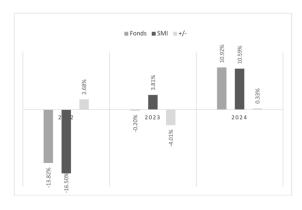
#### **Performance**

•	Last year (2023)	-0.20%
•	Year-to-date (YTD)	+10.92%

#### **Track Record**

Benchmark Index: SMI

	Fund	SMI	+/-
2022	-13.82%	-16.50%	+2.68%
2023	-0.20%	+3.81%	-4.01%
2024	+10.92%	+10.59%	+0.33%

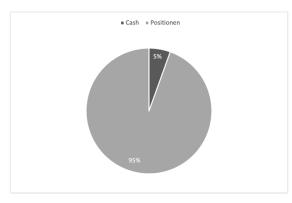


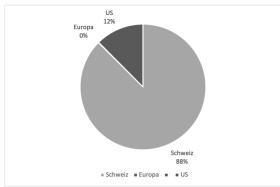


#### **Top Portfolio Positions in %**

1.	BARRY CALLEBAUT N	7.89%
2.	NESTLE N	7.26%
3.	ROCHE GS	6.78%
4.	BVZ HOL N	6.24%
5.	ABB LTD N	5.43%
6.	NOVARTIS N	5.33%
7.	ZURICH INSURANCE N	5.23%
8.	SWISS LIFE HOLDING AG N	5.07%
9.	SPDR MSCI WORLD UCITS ETF	4.84%
10.	PARTNERS GROUP N	4.14%

# **Assets (Allocation)**





## **Asset Management**

Gamma Financials AG, Bahnhofplatz, 6300 Zug

# **Fund Management**

 LLB Swiss Investment AG, Claridenstrasse 20, 8002 Zurich

#### **Custodian Bank**

 Swissquote Bank AG, Chemin de la Crétaux 33, 1196 Gland

#### **Questions**

We are happy to answer your questions about the strategy and your personal needs in an individual conversation.

# **Reference to Legal Publication Source**

We refer to the legal publication source www.swissfunddata.ch, where the currently valid version of the fund contract with appendix is published.

# Disclaimer

This document is a marketing communication. It does not constitute an offer or recommendation to buy or sell investment funds. The information is subject to change at any time. This information does not take into account the specific or future investment objectives, tax or financial situation, or individual needs of the recipient. The information in this document is provided without any guarantee or assurance, is for information purposes only, and is intended for the personal use of the recipient. Investments in the fund should only be made after thoroughly studying the current prospectus with integrated fund contract. Fund units may be unsuitable or inadmissible for sale in certain jurisdictions or to certain investor groups and may not be offered, sold, or delivered within the USA. The price and value of investments and any income derived from them can fluctuate. Investors must be prepared and able to bear (potentially significant) price losses. Past performance is no guarantee of future developments. Performance data does not account for commissions and costs incurred upon the issue and redemption of units. Legal fund documents are available free of charge from LLB Swiss Investment AG, Claridenstrasse 20, CH-8002 Zurich or at www.llbswiss.ch.