

# Clientis Fonds (CH) - Growth

August 2024

#### Description

The investment objective of the Clientis Fund (CH) - Growth is to achieve long-term asset growth in CHF by means of income and capital gains, taking into account a balanced risk diversification as well as optimal liquidity, whereby the sub-fund may invest mainly in equity securities and equity securities worldwide.



## **Key fund data**

Share class	А
Fund currency	CHF
ISIN / Valor	CH1199883625 / 119988362
Bloomberg Ticker	CCHGROA SW
Minimum investment	none
Valuation frequency	daily
Valuation day	daily
Cut-off	daily, 3pm
Fiscal year	31 December
Domicile	Switzerland
Appropriation of profit	distributing
Management fee	max 1.20% p.a.
Total expense ratio	1.63% p.a.
Total fund assets	CHF 6.6 Mio.
NAV per unit (CHF)	111.10
Last distribution	na

### Performance (CHF)

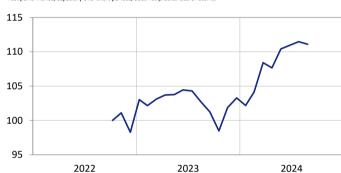
Last month	-0.33%
Year-to-date	7.57%
1 year	8.19%
3 years p.a.	na
5 years p.a.	na
Since inception p.a.	5.90%

## Top 10 positions

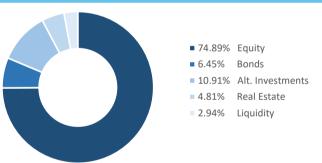
ZKB Tracker-Zertifikat Dynamisch auf Future Trends Baske	7.74%	
•		
Invesco Physical Markets PLC	7.69%	
UBS ETF CH-SLI	5.27%	
Swisscanto - CH REF Responsibl	4.96%	
GAM Swiss Sustainable Companie	4.80%	
iShares MSCI Emerging Markets	4.54%	
Nestle SA	3.71%	
Roche Holding AG	3.62%	
Schroder ISF Asian Total Return	3.59%	
Novartis AG	3.08%	

#### Net performance (in %)

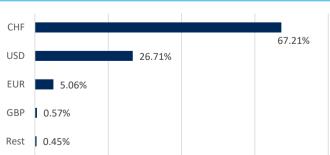
Past performance, especially over short periods, does not predict future returns.



### **Current asset-allocation**



### **Currency allocation**





#### **Performance**

### Class A (issue date 31.10.2022)

	Jan	Feb	Mar	Apr	May	Jun	Jul	Aug	Sep	Oct	Nov	Dec	Year
2024	-1.07%	1.90%	4.13%	-0.71%	2.56%	0.48%	0.48%	-0.33%					7.57%
2023	4.82%	-0.83%	0.94%	0.57%	0.05%	0.66%	-0.13%	-1.56%	-1.37%	-2.75%	3.45%	1.37%	5.09%
2022											1.10%	-2.79%	-1.72%

#### **Opportunities**

The fund invests in a broadly diversified investment universe and seeks opportunities for returns wherever they exist.

#### Risks

The fund invests in equities and bonds, which may be subject to significant fluctuations in value. Bonds are subject to issuer risk, credit risk and interest rate risk.

Capital at risk. All financial investments involve an element of risk. Therefore, the value of the investment and the income from it will vary and the initial investment amount cannot be guaranteed.

#### NAV

Net Asset Value

### **Total Expense Ratio (TER)**

The TER is a measure of the total annual expenses incurred by a fund and is expressed as a percentage. It allows an accurate comparison of the costs of funds from different companies to be made.

CustodianBank Julius Bär & Co. AGAdministration1741 Fund Solutions AG

Manager Aquila AG

#### Disclaime

For information and advertising purposes only - Please read the legally required fund documents before making a final investment decision. This document was prepared by 1741 Fund Solutions AG as management company (hereinafter "1741") with the utmost care. However, 1741 provides no guarantee with regard to its content and completeness and accepts no liability for loes a arising from its use. The opinions expressed herein are those of 1741 at the time of preparation and are subject to change without notice. Unless of the fund documents for the period of the provided of