

# Food Revolution

A sub-fund of PA UCITS Food Revolution -

#### Investment Objective

The PA UCITS - Food Revolution Fund is a global equity fund with the objective of capitalizing on the structural changes in the agri-food industry. The fund adopts a fundamental and thematic investing approach with a focus on the agri-food industry. The Fund is actively managed and ist not managed in reference to a benchmark index.

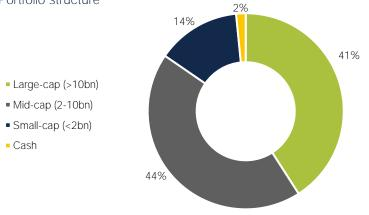
We aim at capitalizing on major catalysts for change and fundamental trends around "The Food Revolution" that evolve independently of the economic cycle and can become a permanent source of capital growth and attract future money flows.

#### Key Facts

Target investor class	All investors
Currency	USD
Distribution policy	accumulating
Minimum investment	1 Share
Liquidity / Cut-off Time	Daily / 14:00 (CET)
Subscription / Redemption	T+2 / T+3
Investment Manager	Picard Angst AG
Total positions	42
Fund administration	FundPartner Solutions (Europe) S.A.
Custodian	Pictet & Cie (Europe) S.A., Succursale de Luxembourg
Legal structure	UCITS V
Fund domicile	Luxemburg
Public distribution	LU, DE, UK, CH, FR
Fund inception date	30-Apr-21
Investment start date	03-May-21
ISIN	LU2318335440
Bloomberg	PAUFRAU LX Equity
Total net assets (in USD Mio	.) 63.05
Net asset value (USD)	70.01
Management fees (p.a.)	1.50%
Entry charge <sup>1)</sup>	Max. 3%
Exit charge <sup>1)</sup>	0%
TER	Not available

1) Refer to fund distributor for actual applicable fees, if any

#### Portfolio structure



Source: Bloomberg / Picard Angst



#### Investment strategy

We invest in 40-60 publicly listed equities (using no benchmark) offering exposure to 6-10 sub-themes covering the entirety of the agri-food value chain.



Performance in %

Since	1 Month	3 Months	2024 YTD	Since inception
Strategy	-3.77%	12.07%	-3.77%	-29.99%

Past performance is not a guide to future performance. The performance data does not take into account the commissions and costs incurred on the issue and redemption of units. The value of investments and any income is not guaranteed and can go down as well as up and may be affected by exchange rate fluctuations. This means that an investor may not get back the amount invested. Index returns assume reinvestment of dividends and capital gains and unlike fund returns do not reflect fees or expenses

#### **Risk and Reward Profile**

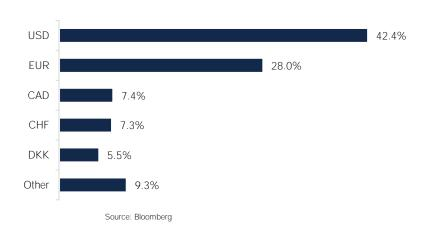
Risk		

Lower risk				ŀ	ligher risk
1	2	3	5	6	7

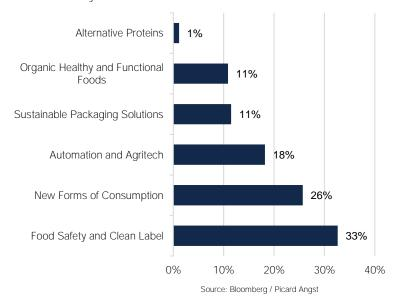
The risk indicator assumes you keep the product for 3 years. The actual risk can vary significantly if your cash in at an early stage and you may get back less. The summary risk indicator is a guide to the level of risk of this product compared to other products. It shows how likely it is that the product will lose money because of movements in the markets or because we are not able to pay you. The essential risks of the investment fund lie in the possibility of depreciation of the securities in which the fund is invested.



#### Breakdown by Currency



#### Breakdown by sub-themes



Portfolio ESG Coverage by Market Value:

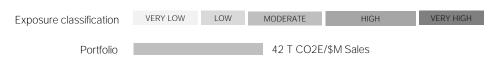


95%



Source MSCI – Picard Angst Data Center

#### Carbon Footprint



Source MSCI – Picard Angst Data Center

#### Largest 10 Holdings in the Portfolio

ISSUER	WEIGHT	ESG RATING	ISSUER	WEIGHT	ESG RATING
Edenred SE	5.36%	AA	Badger Meter Inc	3.90%	AAA
Novozymes A/S	5.10%	AAA	SIG Group AG	3.89%	AAA
Xylem Inc/NY	4.44%	AAA	Kerry Group PLC	3.42%	AAA
Ecolab Inc	4.35%	AAA	Krones AG	3.42%	BB
Primo Water Corp	4.11%	BBB	DoorDash Inc	3.41%	BBB

Source MSCI - Picard Angst Data Center





### www.picardangst.ch

## ••• PICARD ANGST

GLOSSARY (source: MSCI ESG Platform)

ESG Rating: Designed to measure a company's resilience to long-term, Industry material environmental, social and governance (ESG) risks. ESG Ratings range from leader (AAA, AA), average (A, BBB, BB) to laggard (B, CCC).

ESG Quality Score: Measures the ability of underlying holdings to manage key medium to long term risks and opportunities arising from environmental, social, and governance factors. It is based on MSCI ESG Ratings and is measured on a scale of 0 to 10 (worst to best). The distribution of scores is based on the universe of approximately 28,000 funds included in MSCI ESG Fund Metrics.

Carbon Footprint: It is based on MSCI CarbonMetrics, and is calculated as the portfolio weighted average of issuer carbon intensity. At the issuer level, Carbon Intensity is the ratio of annual scope 1 and 2 carbon emissions to annual revenue. Carbon Risk is categorized as Very Low (0 to <15), Low (15 to <70), Moderate (70 to <250), High (250 to <525), and Very High (>=525).

Marketing communications should indicate that the decision to invest in the promoted fund should take into account all the characteristics or objectives of the promoted fund as described in its prospectus.

Further information on the Food Revolution Sub-Fund and ESG can be found under the link: https://assetservices.group.pictet/asset-services/fund-library/lu/en/retail/funds

#### Disclaimer

The fund mentioned in the present document (hereinafter the "Fund") does not guarantee that the data contained in this report (hereinafter the "Data") are complete, accurate, or free of errors or omissions. The Fund is not liable for this report under any circumstances. This marketing communication is distributed by the Fund or authorised distribution agencies for information purposes only and does not constitute an offer to subscribe for shares of the Fund. Subscriptions of the Fund, an investment fund under Luxembourg law (SICAV), should in any event be made solely on the basis of the current offering prospectus, the Key Investor Information Document ("KIID"), the articles of incorporation and the most recent annual or semi-annual report and after seeking the advice of an independent finance, legal, accounting and tax specialist. Interested parties may obtain the abovementioned documents free of charge, from the authorised distribution agencies and from the offices of the Fund at 15, avenue John F. Kennedy, L-1855 Luxembourg. They may also download these documents from the relevant sections on the website at www.fundsquare.net. The address of the Swiss representation agent FundPartner Solutions (Suisse) SA is route des Acacias 60, CH-1211 Geneva 73. The fund documents can be obtained free of charge from the Swiss representation agent.

The return of the Fund may go down as well as up due to changes in rates of exchange between currencies. The evaluation of the securities and other instruments in this report is based on rates taken from the customary sources of financial information (hereinafter the "Data Providers") and may be updated without notice. The Data Providers do not guarantee the adequacy, accuracy, timeliness or completeness of their data and information (hereinafter the "Third Party Data"). The Data Providers do not make any representation regarding the advisability of any investment and do not sponsor, promote, issue, sell or otherwise recommend or endorse any investment. An investment in a sub-fund of the Fund carries various risks which are explained in the offering prospectus.

The Third Party Data used for the present report is provided on an "as is" basis and all warranties, including without limitation, the implied warranties of merchantability and fitness for a particular purpose are excluded by the Data Providers. In no event shall the Data Providers, and any of its affiliates or any other person involved in or related to compiling, computing or creating the Third Party Data be liable for any damages relating to the Third Party Data, including, without limitation, damages resulting from any use of or reliance on the Third Party Data.

The Data can only be read and/or used by the person to whom they are addressed. The Fund is not liable for the use, transmission or exploitation of the Data. Therefore, any form of reproduction, copying, disclosure, modification and/or publication of the Data is under the sole liability of the addressee of this report, and no liability whatsoever will be incurred by the Fund. The addressee of this report agrees to comply with the applicable laws and regulations in the jurisdictions where they use the Data.

Future performance is subject to taxation which depends on the personal situation of each investor and which may change in the future.

A summary of investors rights is available at the following link: https://www.group.pictet/media/sd/176b100ab205a6e6aef82b0250138f889675b903.

Signatory of:

