## **Marketing Communication**

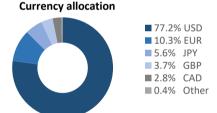
# VI CorE Aktien Ausland - Z1

October 2024

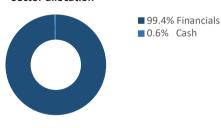
# VI VorsorgeInvest AG

## **Key Data**

Date	31.10.2024
Base currency	CHF
Total fund assets	CHF 11'608'585
NAV	CHF 162.71
Share Class	Z1
ISIN / Valor	CH0313623024 / 31362302
Bloomberg Ticker	VICAAZ1
Minimum investment	na
Launche date	01.09.2016
Domicile	Switzerland
Legal Structure other f	und for traditional investments
Legal Structure other for Total Expense Ratio (TER)	und for traditional investments 0.61% (31.8.2024)
Total Expense Ratio (TER)	0.61% (31.8.2024)
Total Expense Ratio (TER)	0.61% (31.8.2024) issue: 0.20%
Total Expense Ratio (TER) Charges in favour of the Fund	0.61% (31.8.2024) issue: 0.20% redemption: 0.20%
Total Expense Ratio (TER) Charges in favour of the Fund Valuation frequency	0.61% (31.8.2024) issue: 0.20% redemption: 0.20% daily
Total Expense Ratio (TER) Charges in favour of the Fund Valuation frequency Investment Manager	0.61% (31.8.2024) issue: 0.20% redemption: 0.20% daily VI VorsorgeInvest AG
Total Expense Ratio (TER) Charges in favour of the Fund  Valuation frequency Investment Manager Fund management company	0.61% (31.8.2024) issue: 0.20% redemption: 0.20% daily VI VorsorgeInvest AG 1741 Fund Solutions AG



# Sector allocation







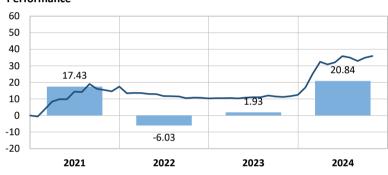
0.6% Cash99.4% Other

## Investment focus and suitability

The main investment objective of the VI CorE Aktien Ausland sub-fund is to achieve long-term capital growth while diversifying risk. The investment strategy follows the signals provided by Theta AG's quantity-based stability indicator. The signals are calculated separately and implemented for various countries on a monthly basis. On the basis of these signals, the equity allocation in different countries and regions is managed in accordance with the risk measured between 0% (high-risk signals) and 100% (low-risk signals). With an equity allocation of 0%, the direct and/or indirect investment rate in liquid investments is 100%, i.e. the equity exposure is hedged with futures. The equity exposure is managed either by increasing/lowering the equity allocation or via futures. The equity exposure may be between 0 and 100%; consequently, yields and risk may differ greatly from the underlying markets.

Past performance, especially over short periods, does not predict future returns

# **Performance**



VI CorE Aktien Ausland

Performance					3 years	5 years
(in %)	1 month	3 months	YTD	1 year	pa	pa
Fund	0.76	0.69	20.84	22.22	5.60	6.61

Statistical data in %	Fund	Benchmark
Volatility (3 years)	6.65	
Value at Risk (95% confidence level)	3.09	-
Sharpe Ratio (3 years / basis 0%)	0.84	-

Top 10 positions	Country	in %
Total Top 10 positions		99.45
Invesco MSCI USA UCITS ETF	US	25.06
iShares MSCI USA UCITS ETF	US	24.93
UBS Irl ETF plc - MSCI USA UCI	US	24.50
UBS Lux Fund Solutions - MSCI	LU	8.26
UBS Lux Fund Solutions - MSCI	JP	5.59
UBS Lux Fund Solutions - MSCI	GB	3.67
UBS Lux Fund Solutions - MSCI	CA	2.75
UBS Lux Fund Solutions - MSCI	LU	2.74
Xtrackers MSCI Nordic UCITS ET	EU	1.95

For information and advertising purposes only - Please read the legally required fund documents before making a final investment decision. This document was prepared by 1741 Fund Solutions AG as management company (hereinafter "1741") with the utmost care. However, 1741 provides no guarantee with regard to its content and completeness and accepts no liability for losses arising from its use. The opinions expressed herein are those of 1741 at the time of preparation and are subject to change without notice. Unless otherwise stated, all figures are unaudited. This document should be read in conjunction with the legally required fund documents (fund contract and annual report and, where applicable, prospectus, key information document and semi-annual report) (hereinafter "fund documents"), which can be obtained free of charge from the fund management company and the fund's custodian bank. Subscriptions for units will only be accepted on the basis of the fund documents. This marketing communication relates to the units of the relevant fund and not to an underlying asset acquired by the fund. The information contained in this document is for information purposes only and should not be construed as an offer, recommendation or investment advice. It does not take into account any specific needs and does not release the recipient from his own assessment, if necessary with the assistance of an advisor, of the compatibility of the information with his own circumstances, legal, regulatory, tax and other consequences. The investment policy may only be reproduced in an abridged version. The full investment policy, including all investment restrictions, can be found in the fund documents. The fund is actively managed. Every investment is associated with risks, particularly fluctuations in value and income. In the case of foreign currencies, there is an additional risk that the foreign currency may lose value against the investor's reference currency. A total loss of the invested amount is possible. Comprehensive descriptions