Marketing Communication

VI CorE Aktien Schweiz - Z

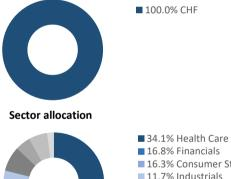
August 2024

VI VorsorgeInvest AG

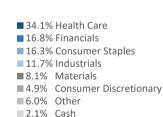
Key Data

Date	31.08.2024
Base currency	CHF
Total fund assets	CHF 9'082'869
NAV	CHF 138.12
Share Class	Z
ISIN / Valor	CH0313622943 / 31362294
Bloomberg Ticker	VICASCZ
Minimum investment	na
Launche date	01.09.2016
Domicile	Switzerland
Legal Structure other f	und for traditional investments
Legal Structure other f Total Expense Ratio (TER)	und for traditional investments 0.16% (31.8.2023)
-0:-:::	
Total Expense Ratio (TER)	0.16% (31.8.2023)
Total Expense Ratio (TER)	0.16% (31.8.2023) issue: 0.10%
Total Expense Ratio (TER) Charges in favour of the Fund	0.16% (31.8.2023) issue: 0.10% redemption: 0.10%
Total Expense Ratio (TER) Charges in favour of the Fund Valuation frequency	0.16% (31.8.2023) issue: 0.10% redemption: 0.10% daily
Total Expense Ratio (TER) Charges in favour of the Fund Valuation frequency Investment Manager	0.16% (31.8.2023) issue: 0.10% redemption: 0.10% daily VI VorsorgeInvest AG
Total Expense Ratio (TER) Charges in favour of the Fund Valuation frequency Investment Manager Fund management company	0.16% (31.8.2023) issue: 0.10% redemption: 0.10% daily VI VorsorgeInvest AG 1741 Fund Solutions AG

Currency allocation









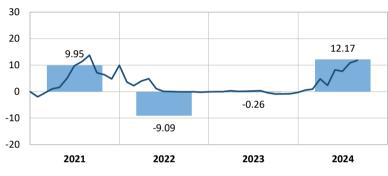
Investment focus and suitability

The main investment objective of the VI CorE Aktien Schweiz sub-fund is to achieve long-term capital growth while diversifying risk. The investment strategy follows the signals provided by Theta AG's quantity-based stability indicator. The signals are calculated separately and implemented for Large Caps and Mid- and Small-Caps on a monthly basis. On the basis of these signals, the equity allocation is managed in accordance with the risk measured between 0% (high-risk signals) and 100% (low-risk signals). With an equity allocation of 0%, the direct and/or indirect investment rate in liquid investments is 100%, i.e. the equity exposure is hedged with futures.

The equity exposure is managed either by increasing/lowering the equity allocation or via futures. The equity exposure may be between 0 and 100%; consequently, yields and risk may differ greatly from the underlying markets.

Past performance, especially over short periods, does not predict future returns

Performance



VI CorE Aktien Schweiz

Performance					3 years	5 years
(in %)	1 month	3 months	YTD	1 year	pa	pa
Fund	0.88	3.35	12.17	12.33	-0.57	2.48

Statistical data in %	Fund	Benchmark
Volatility (3 years)	7.78	
Value at Risk (95% confidence level)	3.62	-
Sharpe Ratio (3 years / basis 0%)	-0.07	-

Top 10 positions	Country	in %
Total Top 10 positions		65.04
Nestle SA	CH	14.08
Novartis AG	СН	13.21
Roche Holding AG	СН	11.86
UBS Group AG	CH	5.40
ABB Ltd	CH	4.82
Zurich Insurance Group AG	CH	4.22
Cie Financiere Richemont SA	СН	3.91
Sika AG	CH	2.76
Alcon Inc	СН	2.40
Lonza Group AG	CH	2.39

For information and advertising purposes only - Please read the legally required fund documents before making a final investment decision. This document was prepared by 1741 Fund Solutions AG as management company (hereinafter "1741") with the utmost care. However, 1741 provides no guarantee with regard to its content and completeness and accepts no liability for losses arising from its use. The opinions expressed herein are those of 1741 at the time of preparation and are subject to change without notice. Unless otherwise stated, all figures are unaudited. This document should be read in conjunction with the legally required fund documents (fund contract and annual report and, where applicable, prospectus, key information document and semi-annual report) (hereinafter "fund documents"), which can be obtained free of charge from the fund management company and the fund's custodian bank. Subscriptions for units will only be accepted on the basis of the fund documents. This marketing communication relates to the units of the relevant fund and not to an underlying asset acquired by the fund. The information contained in this document is for information purposes only and should not be construed as an offer, recommendation or investment advice. It does not take into account any specific needs and does not release the recipient from his own assessment, if necessary with the assistance of an advisor, of the compatibility of the information with his own circumstances, legal, regulatory, tax and other consequences. The investment policy may only be reproduced in an abridged version. The full investment policy, including all investment restrictions, can be found in the fund documents. The fund is actively managed. Every investment is associated with risks, particularly fluctuations in value and income. In the case of foreign currencies, there is an additional risk that the foreign currency may lose value against the investor's reference currency. A total loss of the invested amount is possible. Comprehensive descriptions