

ethos Equities CH indexed, Corporate Governance Z



Monthly Report - 30.11.2024

Objectives and investment universe

Asset class Equity Switzerland Category

The fund replicates the Ethos Swiss Corporate Governance Index, which focuses on companies with best practices in corporate governance and climate strategy. Ethos' extra-financial assessments are used to adjust the weighting of the companies included in SPI® Index. As part of the investment process, BCV Asset Management uses a "quasi full replication" methodology in order to minimise the portfolio's active risk and transaction costs.

Class Z: open to qualified investors who have previously concluded a specific written agreement with Banque Cantonale Vaudoise for the remuneration of its asset management activities.

Key Points

- · Passively managed Swiss equity fund
- Replication of the Ethos Swiss Corporate Governance Index (ESCGI), developed by Ethos and calculated by the SIX Swiss Exchange, which favours companies that comply with best practices in terms of governance and climate strategy
- Indexed financial management carried out by BCV's Asset Management
- Systematic exercise of voting rights in accordance with Ethos' voting guidelines
- Shareholder dialogue with the management of the companies in the fund

Fund facts

CHF 314 22 Fund assets (in mios) Unit Fund Assets (in Mio.) CHF 162 09 NAV CHF 313.17 Legal structure Mutual Fund Fund domicile Switzerland Fund manager **BCV** Asset Management Sustainability Advisor Ethos Services SA Custodian bank Banque Cantonale Vaudoise Benchmark ESCGI TR Launch date 31.08.2021

Security number / ISIN Base currency

High / Low 2024

Management, admin, & custody fees

TER as of 30.06.2024 Last distribution (gross) Subscription/redemption deadline

Value date

Liquidity

Incidental subscription/redemption fees (in favour of the fund)

0.05% / 0.05%

CHF

Daily

0.06%

0.06%

11:00

days

CHF 8.10

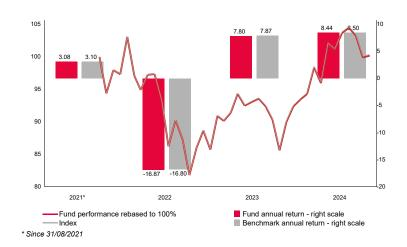
110903833 / CH1109038336

CHF 326.79 / 293.78

Valuation day +2 business

Performance in CHF (%)

					annu	aliseu
	1 Month	3 M.	YTD	1 Year	3 Years	5 Years
Fund	0.28	-4.12	8.44	11.36	0.98	-
Index	0.28	-4.11	8.50	11.42	1.04	-
Volatility				11.04	13.71	-
Index				11.04	13.71	-
Sharpe Ratio				0.87	0.02	-
Index				0.88	0.02	-
Tracking error				0.02	0.02	-



Risk and return profile

low risk						high risk
low yield potentia	low yield potential high yield p					
1	2	3	4	5	6	7

Historical data used to calculate the degree of risk to returns on investments cannot be regarded as reliable indicators for the future risk profile.

The category with the lowest degree of risk cannot be equated to an investment with no risk at all, i.e. risk-free.

There is no capital guarantee or capital protection.

Additional information about risks is available in the fund contract that can be consulted on the www.gerifonds.ch Website.

Ethos Services SA References

Geneva Office Place de Pont-Rouge, 1 Case postale 1051 CH-1211 Genève 26 T +58 201 89 89 www.ethosfund.ch

Zürich Office Glockengasse 18 CH-8001 Zurich

T +58 201 89 89 info@ethosfund.ch





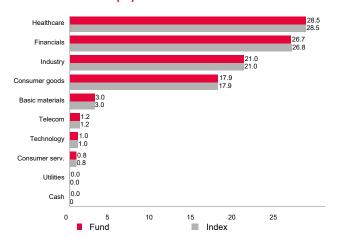


Ethos Equities CH indexed, Corporate Governance Z

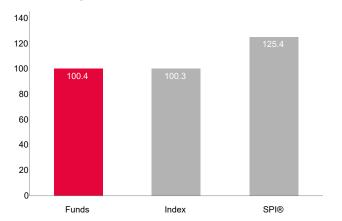
managed by



Sector breakdown (%)



Carbon Intensity (tons of CO2e / Revenue in MCHF)



ESCGI

Index main features

This is the first index of its kind on the Swiss stock market. It allows investors to reduce the weighting of companies that present a governance risk.

The objectives of the Ethos proprietary index are:

- Exclusion of 8 unsustainable sectors: arms, tobacco, nuclear, GMOs in agrochemicals, gambling, pornography, coal and non-conventional fossil fuels.
 Companies that generate more than 5% of their revenues in any of the above sectors are excluded. Also excluded are companies that cause severe and irreversible environmental damage, seriously violate human rights or fail to meet important standards of good governance.
- Reduce governance risks by underweighting or excluding companies with poor governance.
- Reduce carbon footprint by underweighting companies with very high carbon emissions.
- Avoid overweighting companies with serious environmental, social or governance controversies.
- Avoid overweighting companies that have a weighting of more than 10% in the SPI.
- · Overweight all other companies.

Criteria for measuring governance risk

The criteria applied are assessed in accordance with the "Ethos Principles of Corporate Governance", which are based on current best practices in corporate governance in Switzerland and abroad.

In particular, the following criteria are taken into consideration:

- Board of Directors: negative impact when the independence of the Board is low or when there is a permanent combination of Chairman and CEO.
- Capital structure: negative impact when there are several classes of securities or an opting out clause.
- Remuneration: negative impact when the variable part of the remuneration of the executive management is very high or when the Board of Directors is remunerated in options.

Statistics*	Fund	Index	Fund vs Index	
Total return	2.96%	3.16%	Tracking error	0.02
Annualised return	0.98%	1.04%	Information ratio	-2.78
Sharpe Ratio	0.02	0.02	Beta	1.00
Positive months	55.56%	55.56%	Correlation	1.00
Max drawdown	-21.47%	-21.44%		
Risk free rate	0.68%			

Major holdings (%)

Nestlé	12.85
Novartis	9.18
Roche	9.02
UBS Group	7.74
Zurich Insurance	6.88
ABB	6.75
Swiss Re	3.22
Lonza	3.20
Richemont	3.17
Sika	3.08

Monthly performance in CHF (%)

* Over 3 years (or since inception if less than 3 years)

	2020		2021			2022		2023		2024	
	Fund	Benchmark	Fund	Benchmark	Fund	Benchmark	Fund	Benchmark	Fonds	Benchmark	
January					-5.83	-5.82	6.08	6.09	1.15	1.16	
February					-2.25	-2.24	-0.86	-0.86	0.90	0.90	
March					2.47	2.48	1.43	1.44	4.34	4.35	
April					0.10	0.11	3.17	3.18	-2.47	-2.47	
May					-4.10	-4.10	-1.94	-1.94	6.29	6.30	
June					-7.65	-7.65	0.60	0.60	-0.88	-0.87	
July					4.67	4.68	0.58	0.58	2.53	2.53	
August					-3.28	-3.27	-1.26	-1.25	0.81	0.82	
September			-5.66	-5.65	-6.31	-6.31	-2.23	-2.23	-1.16	-1.16	
October			3.84	3.84	5.12	5.13	-5.25	-5.24	-3.27	-3.26	
November			-0.68	-0.67	3.13	3.14	5.11	5.12	0.28	0.28	
December			5.94	5.95	-3.32	-3.31	2.69	2.69			
Year			3.08	3.10	-16.87	-16.80	7.80	7.87	8.44	8.50	



Ethos Equities CH indexed, Corporate Governance Z

managed by BCV

Risk related considerations

This share class is assigned this risk category due to price fluctuations linked to its currency, investments and the strategy of the Fund. The indicated risk category is based on historical data and may not be a reliable indication of the future risk profile of the Class of Units. The indicated risk category is not a target or a guarantee and may change over time. The lowest risk category is not synonymous with a risk-free investment. The Sub-Fund does not offer any capital guarantee or asset protection measures. The Sub-Fund may be exposed to the following material risks which are not adequately reflected by the synthetic risk indicator, and which may impact on its performance:

- Operational Risk losses may be caused by human error, systemic failures, incorrect valuation or incorrect custody of assets.
- Counterparty risk losses occur when a counterparty fails to meet its contractual obligations, for example in the case of over-the-counter (OTC) derivatives.
- Financial derivatives risk the leverage effect generated by derivatives amplifies losses in certain market conditions.
- · Liquidity risk it may be difficult to value and/or trade certain assets in markets characterised by low volumes.

Further information can be found in the prospectus.

IMPORTANT INFORMATION

SIX

This marketing document is issued by Ethos Services SA. It is not intended for distribution or use by individuals or entities who are citizens of a State or have their residence in a place, State, country or jurisdiction in which its distribution, publication, provision or use would be contrary to the laws or regulations in force. Only the latest version of the prospectus, the fund contract and the key investor information of the sub-fund should be considered a publication on the basis of which investment decisions are based. These documents are available free of charge on the websites www.gerifonds.ch and www.ethosfund.ch or from each of the Ethos offices mentioned above. The information or data contained in this document do not constitute an offer or solicitation to buy, sell or subscribe for securities or other financial instruments. The information, opinions and assessments that it contains reflect a judgement at the time of its publication and are subject to change without prior notice. Ethos Services SA has not taken any action to ensure that the funds or sub-funds referred to in this document are suitable for each particular investor, and this document should not replace independent judgement. The value and income derived from the securities or financial instruments mentioned in this document may fluctuate up or down, and investors may not get back the full amount originally invested. The risk factors are described in the fund's prospectus. Therefore, it is not intended to repeat them here in full. Past performance is not indicative nor a guarantee of future results. Performance data does not include fees or charges taken at the subscription or redemption of units. This marketing material is not intended to replace the detailed documentation issued by the fund or the information that investors must obtain from the intermediary(ies) in charge of their investments in the units of the funds or sub-fund of funds mentioned in this document. When the portfolio consists of assets denominated in other currencies