Monthly Factsheet | 31 JANUARY 2025 For professional and accredited investors only. Not for further distribution. Marketing communication. Refer to the Fund prospectus, KID/KIID and/or offering documents before making investment decisions.

Wellington Climate Strategy Fund

WELLINGTON MANAGEMENT

GBP N Accumulating Unhedged

SUMMARY RISK INDICATOR

1	2	3	4	5	6	7
Lowest	Risk				High	nest Risk

Capital at risk: please refer to the bottom of this page for details about the Summary Risk Indicato

MORNINGSTAR[™] RATING¹:★★★★

MORNINGSTAR™ MEDALIST RATING:

	ļ
N Oald	l
	I
	3
FUND DETAIL	•

Analyst-Driven %: 10 Data Coverage %: 95 Morningstar Medalist Date: 31 December 2024

5

Fund Inception: November 2018 Share Class Inception: October 2021 Fund Assets: USD 196.4 million NAV: GBP 12.54 Currency Hedging Type: Unhedged **KEY INFORMATION** Domicile: Luxembourg Regulatory Regime: UCITS Legal Structure: Corporate SICAV Dealing Frequency: Daily Country Registration: Luxembourg, Singapore, Switzerland, United Kingdom ISIN: LU2385221614

FUND CHARACTERISTICS

Asset-Weighted Market Capitalisation:	USD 52.2 billion
Beta (3 Yr):	1 12
Tracking Risk (3 Yr, Annualised):	8.0%
Turnover:	151.9%

FEES AND PRICING

Minimum Investment: USD 5,000

Management Fee: 0.65% p.a

Ongoing Charges Figure²: 0.99% Ongoing Charges Figure : 0.59% ² The ongoing charges figure excludes fund transaction costs, except in the case of depositary fees and an entry/exit charge paid by the Fund when buying or selling Shares in another collective investment undertaking. A detailed description of the charges that apply is set out in the section "Charges and Expenses" in the Prospectus. The ongoing charges figure may change over time. Charges applied will reduce the return potential of investments. [If an investor's own currency is different from the currency shown, costs end in proget or demonse or demonse or demonse or clast of Muxit trainse

could increase or decrease due to currency or exchange related fluctuations. For more information, please visit

www.wellingtonfunds.com

SUMMARY OF INVESTMENT OBJECTIVE AND POLICY

The Wellington Climate Strategy Fund is actively managed and seeks to deliver long-term total returns in excess of the MSCI All Country World Index while contributing to the environmental objective of climate risk mitigation (addressing the causes and minimising the possible impacts of climate change) and adaptation (aiming to reduce the negative effects of climate change or helping communities adapt to the impact of climate change), by investing in the equities of companies worldwide.

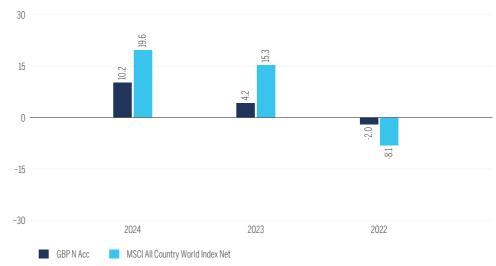
FUND PERFORMANCE (%)

Past performance does not predict future returns.

TOTAL RETURNS NET OF FEES AND EXPENSES

	YTD	1 MO	3 MOS	1 YR	3 YRS	5 YRS	10 YRS	SINCE INCEPTION
GBP N Acc	5.7	5.7	4.8	19.5	8.4	-	-	7.1
MSCI All Country World Index Net	4.2	4.2	8.3	23.7	11.2	-	-	10.9

CALENDAR YEAR RETURNS



DISCRETE ANNUAL PERFORMANCE

		FEB '23 - Jan '24								FEB '15 - JAN '16
GBP N Acc	19.5	-3.5	10.5	-	-	-	-	-	-	-
MSCI All Country World Index Net	23.7	10.9	0.3	-	-	-	-	-	-	-

Past results are not necessarily indicative of future results and an investment can lose value.

The inception date of the GBP N Acc share class is 12 October 2021. | Periods greater than one year are annualised. | If an investor's own currency is different from the currency in which the fund is denominated, the investment return may increase or decrease as a result of currency fluctuations. | Fund returns shown are net of GBP N for the effects of taxation and assume reinvestment of dividends and capital gains. The index returns, where applicable, are shown net of maximum withholding tax and assume reinvestment of dividends. | Please note the fund has a swing pricing mechanism in place. | If the last business day of the month is not a business day for the Fund, performance is calculated using the last available NAV. This may result in a performance differential between the fund and the index. | Source: Fund - Wellington Management. Index - MSCI

FUND MANAGEMENT



Wellington Management Company LLP (WMC) is an independently owned investment adviser registered with the US Securities and Exchange Commission. WMC, along with its affiliates (collectively, Wellington Management), provides investment management and investment advisory services to institutions around the world. [This material and its contents may not be reproduced or distributed, in whole or in part, without the express written consent of Wellington Management. Nothing in this document should be interpreted as advice, nor is it a recommendation to buy or sell units in Wellington Management Funds (Luxembourg) or Wellington Management Funds (Luxembourg) III SICAV (the Funds). Investment in the Funds may not be suitable for all investors. The Funds only accept professional clients or investment through financial advisers. Fund units are made available only in jurisdictions where such offer or solicitation is lawful. Please read the latest Key Investor Information Document (KIDD)/Key Information Document (KIDD)/ clients or investment through financial advisers. Fund units are made available only in jurisdictions where such offer or solicitation is lawful. Please read the latest Key Investor Information Document (KID)/Key Information Document (KID)/Key Information Document (KID)/Key Information Document (KID) Prospectus, and latest annual report) before investing. For each country where the Funds are registered for sale, the prospectus and summary of investor rights in English, and the KID/KID in English and official language), are available at the Funds are autions of a submitted to the Complaints Officer at WELLINGTON LUXEMBOURG S.a r.l, 33 avenue de la Liberté, L - 1931 Luxembourg, the complaint procedure is also available free of charge at this address. In addition, the CSSF is acting as an out-of-court resolution body. The Fund may decide to terminate marketing arrangements for shares in an EU Member State by giving 30 working days' notice. In Switzerland, the Fund Statest (2) is proprietary to Morningstar; (2) may not be copied or distributed; and (3) is not warranted to be accurate, complete or timely. Neither Morningstar nor its content providers are responsible for any damages or losses arising from any use of this information. The Overall Morningstar Stating of a fund is derived from a weighted average of the three, five, and ten year (if applicable) ratings, based on risk-adjusted returns. Past performance is no guarantee of future results. @ 2025 Morningstar. All rights Reserved. For more detailed information on Morningstar's rating scale of Gold. Silver, Brouxe, Neutral and Negative performance is no guarantee or future results. @ 2025 Morningstar. All rights Reserved. For more detailed information on Morningstar's rating scale of Gold. Silver, Brouxe, Neutral and Negative. Paste performance is no guarantee of future results. @ 2025 Morningstar. All rights Reserved. For more detailed information on Morningstar's ratings and therefore and specific varating scale of fold. Silver, Brouxe, Neutral and Negative.

WHAT ARE THE RISKS?

CAPITAL: Investment markets are subject to economic, regulatory, market sentiment and political risks. All investors should consider the risks that may impact their capital, before investing. The value of your investment may become worth more or less than at the time of the original investment. The Fund may experience a high volatility from time to time.

CONCENTRATION: Concentration of investments within securities, sectors or industries, or geographical regions may impact performance.

CURRENCY: The value of the Fund may be affected by changes in currency exchange rates. Unhedged currency risk may subject the Fund to significant volatility.

DERIVATIVES: Derivatives may provide more market exposure than the money paid or deposited when the transaction is entered into (sometimes referred to as Leverage). Market movements can therefore result in a loss exceeding the original amount invested. Derivatives may be difficult to value. Derivatives may also be used for efficient risk and portfolio management, but there may be some mismatch in exposure when derivatives are used as hedges.

EMERGING MARKETS: Emerging markets may be subject to custodial and political risks, and volatility. Investment in foreign currency entails exchange risks.

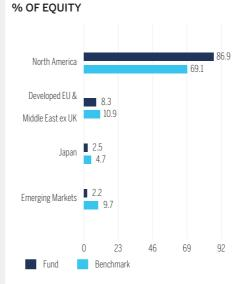
EQUITIES: Investments may be volatile and may fluctuate according to market conditions, the performance of individual companies and that of the broader equity market.

MANAGER: Investment performance depends on the investment management team and their investment strategies. If the strategies do not perform as expected, if opportunities to implement them do not arise, or if the team does not implement its investment strategies successfully; then a fund may underperform or experience losses. SMALL AND MID-CAP COMPANY: Small and mid-cap companies'

valuations may be more volatile than those of large cap companies. They may also be less liquid.

SUSTAINABILITY: A Sustainability Risk can be defined as an environmental, social or governance event or condition that, if it occurs, could cause an actual or potential material negative impact on the value of an investment.

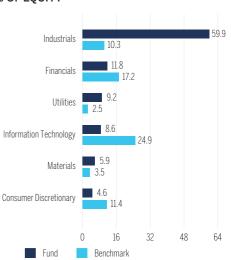
Before subscribing, please refer to the Fund offering documents/prospectus for further risk factors and pre-investment disclosures. For the latest NAV, please visit www.fundinfo.



Totals may not add up to 100% due to rounding.

SECTOR DISTRIBUTION

% OF EQUITY



Totals may not add up to 100% due to rounding. | Although the Fund is not constructed relative to a benchmark, the MSCI All Country World index can serve as a proxy for the broad equity market and is shown here for contextual purposes.

TOP 10 HOLDINGS

COMPANY NAME	MARKET	INDUSTRY	% OF EQUITY
Westinghouse Air	United States	Capital Goods	3.6
Republic Svcs Inc	United States	Commercial & Professional Services	3.6
Deere & Co	United States	Capital Goods	3.6
Acuity Brands Inc	United States	Capital Goods	3.5
Verisk Analytics Inc	United States	Commercial & Professional Services	3.4
Moody's Corporation	United States	Financial Services	3.3
S&P Global Inc	United States	Financial Services	3.2
Exelon Corporation	United States	Utilities	3.2
Ecolab Inc	United States	Materials	3.2
Waste Mgmt Inc	United States	Commercial & Professional Services	3.1
Total of Top 10			33.7
Number of Equity Names			44

The individual issuers listed should not be considered a recommendation to buy or sell. The weightings do not reflect exposure gained through the use of derivatives. Holdings vary and there is no guarantee that the Fund currently holds any of the securities listed. Please refer to the annual and semi-annual report for the full holdings.

In the following countries, this material is provided by: Canada: Wellington Management Canada ULC, a British Columbia unlimited liability company registered in the provinces of Alberta, British Columbia, Manitoba, New Brunswick, Newfoundland and Labrador, Nova Scotia, Ontario, Prince Edward Island, Quebec, and Saskatchewan in the categories of Portfolio Management Europe GenU which is authorised and regulated by the German Federal Financial Supervisory Authority (BaFin). Shares of the Fund may not be distributed or marketed in any way to German retail or semi-professional investors if the Fund is not admitted for distribution to these investor categories by BaFin. In Spain CNWV registration number 1236 for Wellington Management Funds (Luxembourg) CNWV registration number 126 for Wellington Management Funds (Luxembourg) CNWV registration number 126 for Wellington Management Funds (Luxembourg) CNWV registration number 126 for Wellington Management Funds (Luxement any ofter a ssociated document neaters or a financial product is not subject to any form of regulation or approval by the DFSA. The DFSA has no responsibility for its document or any other associated document near steps to verify the information set out in this document, and has no responsibility for it. Any financial product to which this document is provided on the basis that you are a Professional Client and that you will not copy, distribute or otherwise material available to any person. Hong Kong, Wellington Management (Shanghai), Limited (WPFM), which is an unregulated entity incorporated in Clina, is a wholly-owned subsidiary of WM Hong Kong, Wellington Global Private Fund Management (Shanghai), Limited (WPFM, owned subsidiary of WPFM and is registered as a private fund management Association of China, is a wholly-owned subsidiary of WPFM and is registered as a financial adviser. This document responsibility for it any financial product to which this asset Management (Shanghai), Limited (WPFM), which is an unregulated of the scotian of China, is

REGIONAL DISTRIBUTION