Monthly Factsheet | 31 JANUARY 2025 For professional and accredited investors only. Not for further distribution. Marketing communication. Refer to the Fund

prospectus, KID/KIID and/or offering documents before making investment decisions.

Wellington Global Equity Income Fund

W E L L I N G T O N $MANAGEMENT^{\text{\tiny (8)}}$

GBP N Q2 Distributing Unhedged

SUMMARY RISK INDICATOR



Capital at risk: please refer to the bottom of this page for details about the Summary Risk Indicator.

MORNINGSTAR™ MEDALIST RATING:



Analyst-Driven %: 55 Data Coverage %: 88 Morningstar Medalist Date: 31 December 2024

FUND DETAILS

Fund Inception: November 2022 Share Class Inception: November 2022 Fund Assets: USD 1.5 million

NAV: GBP 11.65

Annualised Dividend Yield: 2.8%

Currency Hedging Type: Unhedged

Income may fluctuate and is not guaranteed. Yield is an annualised share-class yield based on the previous month's dividends paid by the Fund. The Fund intends to pay dividends from income and profits, but if these are insufficient, they may be paid from share capital. Dividends are calculated gross (before deduction of fees, expenses and taxes), and while this increases the dividend, it may erode capital. Hedged share class dividends may be impacted positively or negatively by the difference in interest rates between the share class currency and the Fund's base currency.

KEY INFORMATION

Domicile: Luxembourg
Regulatory Regime: UCITS
Legal Structure: Corporate SICAV
Dealing Frequency: Daily
Distribution Frequency: Quarterly
Country Registration: Luxembourg, Singapore, Switzerland, United Kingdom
ISIN: LU2552457082

FUND CHARACTERISTICS

Asset-Weighted Market Capitalisation: Beta (Projected) ¹ :	USD 135.2 billion 0 77					
Tracking Risk (Projected, Annualised) ¹ :	6.8%					
Turnover:	21.1%					
¹ Source: Wellington Noether Model (projected figures).						

FEES AND PRICING

Minimum Investment: USD 5,000

Management Fee: 0.55% p.a.

Ongoing Charges Figure²: 0.89%

The ongoing charges figure excludes fund transaction costs, except in the case of depositary fees and an entry/exit charge paid by the Fund when buying or selling Shares in another collective investment undertaking. A detailed description of the charges that apply is set out in the section "Charges and Expenses" in the Prospectus. The ongoing charges figure may change over time. Charges applied will reduce the return potential of investments. If an investor's own currency is different from the currency shown, costs could increase or decrease due to currency or exchange related fluctuations.

For more information, please visit www.wellingtonfunds.com

SUMMARY OF INVESTMENT OBJECTIVE AND POLICY

The Wellington Global Equity Income Fund seeks long-term total returns in excess of the MSCI All Country World Index, as well as to provide income in excess of broader equity markets. In addition, the FTSE All World High Dividend Yield Index serves as a reference benchmark for additional market context purposes. The Fund is actively managed, investing primarily in large-cap companies worldwide.

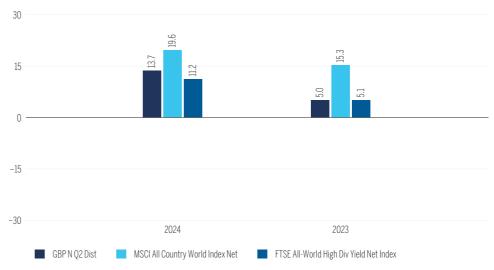
FUND PERFORMANCE (%)

Past performance does not predict future returns.

TOTAL RETURNS NET OF FEES AND EXPENSES

	YTD	1 MO	3 MOS	1 YR	3 YRS	5 YRS	10 YRS	SINCE INCEPTION
GBP N Q2 Dist	4.6	4.6	6.5	19.3	-	-	-	11.1
MSCI All Country World Index Net	4.2	4.2	8.3	23.7	-	-	-	16.4
FTSE All-World High Div Yield Net Index	4.9	4.9	5.3	16.6	-	-	-	9.5

CALENDAR YEAR RETURNS



DISCRETE ANNUAL PERFORMANCE

								FEB '17 - JAN '18		
GBP N Q2 Dist	19.3	1.9	-	-	-	-	-	-	-	-
MSCI All Country World Index Net	23.7	10.9	-	-	-	-	-	-	-	-
FTSE All-World High Div Yield Net Index	16.6	2.6	-	-	-	-	-	-	-	-

Past results are not necessarily indicative of future results and an investment can lose value.

The inception date of the GBP N Q2 Dist share class is 16 November 2022. | Periods greater than one year are annualised. | If an investor's own currency is different from the currency in which the fund is denominated, the investment return may increase or decrease as a result of currency fluctuations. | Fund returns shown are net of GBP N Q2 Dist share class fees and expenses. Fund returns shown are net of actual (but not necessarily maximum) withholding and capital gains tax but are not otherwise adjusted for the effects of taxation and assume reinvestment of dividends and capital gains. The index returns, where applicable, are shown net of maximum withholding tax and assume reinvestment of dividends. | Please note the fund has a swing pricing mechanism in place. | If the last business day of the month is not a business day for the Fund, performance is calculated using the last available NAV. This may result in a performance differential between the fund and the index. | Source: Fund - Wellington Management. Index - MSCI.

FUND MANAGEMENT



Andre Desautels, CFA 30 years of experience

Wellington Management Company LLP (WMC) is an independently owned investment advisor registered with the US Securities and Exchange Commission. WMC, along with its affiliates (collectively, Wellington Management), provides investment management and investment advisory services to institutions around the world. | This material and its contents may not be reproduced or distributed, in whole or in part, without the express written consent of Wellington Management. Nothing in this document should be interpreted as advice, nor is it a recommendation to buy or sell units are made available only in jurisdictions where such offer or solicitation is lawful. Please read the latest Key Investor Information Document (KID)/Key Information Document (KID)/Key Information Document (KID) Prospectus, and latest annual report) before investing. For each country where the Funds are registered for sale, the prospectus and summary of investor rights in English, and the KIID/KID in English and an official language), are available of VL english and an official language), are available at the Funds are registered for sale, the prospectus and summary of investor rights in English, and the KIID/KID in English and an official language), are available at the Funds are registered for sale, the prospectus and summary of investor rights in English, and the KIID/KID in English and an official language), are available at the Funds are registered for sale, the prospectus and summary of investor rights in English, and the KIID/KID in English and an official language), are available of all liberté, L - 1931 Luxembourg, the complaints Officer at WELLINGTON LUXEMBOURG S.a r.l, 33 avenue de la liberté, L - 1931 Luxembourg, the complaint procedure is also available free of charge at this address. In addition, the CSSF is acting as an out-of-court resolution body. The Fund ary decide to terminate marketing arrangements for shares in a IU Member State by giving 30 working days' notice. In Switzerland, the Fund State by giving 30 working days' notice. In

WHAT ARE THE RISKS?

CAPITAL: Investment markets are subject to economic, regulatory, market sentiment and political risks. All investors should consider the risks that may impact their capital, before investing. The value of your investment may become worth more or less than at the time of the original investment. The Fund may experience a high volatility from time to time.

CONCENTRATION: Concentration of investments within securities, sectors or industries, or geographical regions may impact performance.

CURRENCY: The value of the Fund may be affected by changes in currency exchange rates. Unhedged currency risk may subject the Fund to significant volatility.

EMERGING MARKETS: Emerging markets may be subject to custodial and political risks, and volatility. Investment in foreign currency entails exchange risks.

EQUITIES: Investments may be volatile and may fluctuate according to market conditions, the performance of individual companies and that of the broader equity market.

HEDGING: Any hedging strategy using derivatives may not achieve a perfect hedge.

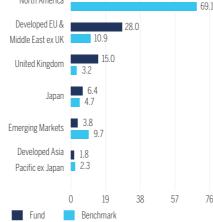
MANAGER: Investment performance depends on the investment management team and their investment strategies. If the strategies do not perform as expected, if opportunities to implement them do not arise, or if the team does not implement its investment strategies successfully; then a fund may underperform or experience losses.

SUSTAINABILITY: A Sustainability Risk can be defined as an environmental, social or governance event or condition that, if it occurs, could cause an actual or potential material negative impact on the value of an investment

Before subscribing, please refer to the Fund offering documents/prospectus for further risk factors and pre-investment disclosures. For the latest NAV, please visit www.fundinfo.

REGIONAL DISTRIBUTION

% OF EQUITY North America

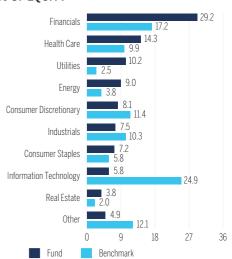


45.0

Totals may not add up to 100% due to rounding.

SECTOR DISTRIBUTION

% OF EQUITY



Totals may not add up to 100% due to rounding. | Although the Fund is not constructed relative to a benchmark, the MSCI All Country World index can serve as a proxy for the broad equity market and is shown here for contextual purposes.

In the following countries, this material is provided by: Canada: Wellington Management Canada ULC, a British Columbia unlimited liability company registered in the provinces of Alberta, British Columbia, Manitoba, New Brunswick, Newfoundland and Labrador, Nova Scotia, Ontario, Prince Edward Island, Quebec, and Saxkatchewan in the categories of Portfolio Management Europe GmbH which is authorised and regulated by the German Federal Financial Supervisory Authority (BaFin). Shares of the Fund may not be distributed or markitolic on tables investors in the Financial Conduct Authority (Reference nave) to Escon and Switzerland): marketing entity Wellington Management (DIFC). Limited (WM DIFC) a firm registered in the DIFC with number 7181 and regulated by the Dubai Financial Services Authority ("DFSA"). To the extent this document nee takes no studie to may forms or exponsibility for reviewing or verifying any prospectus or other documents in connection with any financial product to which this document nor take an any steps to verify the information set ut in this document of and has no responsibility for it. Any financial product to which this document nave teates to evrify the information set ut in this document nor any other associated documents or take any aspes to verify the information set ut in this document nor any other associated documents or take any aspes to verify the information set ut in this document nor any other associated document is provided on the basis that you are a Professional Client and that you will not copy, distribute or otherwise make this material available to any person. Hong Kong: Wellington Management Hong Kong, New Flung Management Association ot Commission to conduct Type 1 (dealing in futures contracts). Type 4 2 (dealing in futures contracts). Type 4 2 (asset management Hong Kong, Wellington Management Hong Kong, Wellington Management Association ot Conduct Type 1 (dealing in thures contracts). Type 4 2 (dealing in futures contracts). Type 4 2 (dealing in futures contracts). Typ