Wellington Euro Credit ESG Fund



GBP N Accumulating Hedged

SUMMARY RISK INDICATOR

2 5

Lowest Risk Highest Risk Capital at risk: please refer to the bottom of this page for details about the Summary Risk

FUND DETAILS

Fund Inception: August 2022 Share Class Inception: August 2022 Fund Assets: EUR 63.4 million

NAV: GBP 11.05

Currency Hedging Type: NAV Hedged

KEY INFORMATION

Domicile: Luxembourg Regulatory Regime: UCITS Legal Structure: Corporate SICAV **Dealing Frequency: Daily**

Country Registration: Luxembourg, Singapore, Switzerland, United Kingdom.

ISIN: LU2487773207

FUND CHARACTERISTICS

	Fund	Benchmark
Average Quality *:	A-	BBB+
Effective Duration:	4.5 yrs	4.4 yrs
Yield to Worst:	3.2%	3.0%
Option Adjusted Spread:	114 bps	-

*Quality ratings are based on the lowest of Moody's, S&P, and Fitch. Ratings do not apply to the Fund itself. Ratings may change

FEES AND PRICING

Minimum Investment: USD 5,000 Management Fee: 0.25% p.a. Ongoing Charges Figure *: 0.49%

*The ongoing charges figure excludes Fund transaction costs, except in the case of depositary fees and an entry/exit charge paid by the Fund when buying or selling Shares in another collective investment undertaking. A detailed description of the charges that apply is set out in the section "Charges and Expenses" in the Prospectus. The ongoing charges figure may change over time. Charges applied will reduce the return potential of investments. | If an investor's own currency is different from the currency shown, costs could increase or decrease due to currency or exchange related fluctuations

For more information, please visit www.wellingtonfunds.com

SUMMARY OF INVESTMENT OBJECTIVE AND POLICY

The Wellington Euro Credit ESG Fund seeks long-term total returns in excess of the Bloomberg Euro Aggregate Corporate Index. The Fund is actively managed, primarily investing in euro-denominated corporate debt securities from issuers located around the world. An environmental, social and governance (ESG) framework is applied to investment decisions to assess how ESG activities and attributes are likely to impact the ability of the issuers to repay debt, both now and in the future. Exclusions are used to avoid issuers with the worst ratings from the investment universe and exclude issuers identified by the Investment Manager as undertaking business practices which cause significant environmental or social harm around the world.

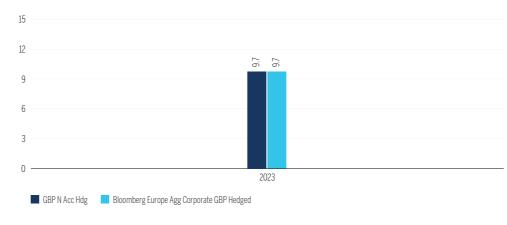
FUND PERFORMANCE (%)

Past performance does not predict future returns.

TOTAL RETURNS NET OF FEES AND EXPENSES

	YTD	1 MO	3 MOS	1 YR	3 YRS	5 YRS	10 YRS	INCEPTION
GBP N Acc Hdg	7.2	1.8	3.0	10.3	-	-	-	4.4
Bloomberg Europe Agg Corporate GBP Hedged	6.4	1.7	2.8	9.4	-	-	-	4.2

CALENDAR YEAR RETURNS



DISCRETE ANNUAL PERFORMANCE

DEC '23 - DEC '22 - DEC '21 - DEC '20 - DEC '19 - DEC '18 - DEC '17 - DEC '16 - DEC '15 - DEC '14 -NOV '24 NOV '23 NOV '22 NOV '21 NOV '20 NOV '19 NOV '18 NOV '17 NOV '16 NOV '15

GBP N Acc Hdg	10.3	5.2	-	-	-	-	-	-	-	-
Bloomberg Europe Agg Corporate GBP	9.4	4.9	-	-	-	-	-	-	-	-

Past results are not necessarily indicative of future results and an investment can lose value.

The inception date of the GBP N Acc Hdg share class is 10 August 2022. | Periods greater than one year are annualised. | If an investor's own currency is different from the currency in which the fund is denominated, the investment return may increase or decrease as a result of currency fluctuations. | Fund returns shown are net of GBP N Acc Hdg share class fees and expenses. Fund returns shown are net of actual (but not necessarily maximum) withholding and capital gains tax but are not otherwise adjusted for the effects of taxation and assume reinvestment of dividends and capital gains. The index returns, where applicable, are shown net of maximum withholding tax and assume reinvestment of dividends. | Please note the fund has a swing pricing mechanism in place. | If the last business day of the month is not a business day for the Fund, performance is calculated using the last available NAV. This may result in a performance differential between the fund and the index. | Source: Fund - Wellington Management. Index - Bloomberg

FUND MANAGEMENT



Derek Hynes 26 years of experience

Monthly Factsheet Wellington Euro Credit ESG Fund | GBP N Accumulating Hedged

WHAT ARE THE RISKS?

BELOW INVESTMENT GRADE: Lower rated or unrated securities may have a significantly greater risk of default than investment grade securities, can be more volatile, less liquid, and involve higher transaction costs

CAPITAL: Investment markets are subject to economic, regulatory, market sentiment and political risks. All investors should consider the risks that may impact their capital, before investing. The value of your investment may become worth more or less than at the time of the original investment. The Fund may experience a high volatility from

CONCENTRATION: Concentration of investments within securities, sectors or industries, or geographical regions may impact performance.

CREDIT: The value of a bond may decline, or the issuer/guarantor may fail to meet payment obligations. Typically lower-rated bonds carry a greater degree of credit risk than higher-rated bonds.

CURRENCY: The value of the Fund may be affected by changes in currency exchange rates. Unhedged currency risk may subject the Fund to significant volatility.

EMERGING MARKETS: Emerging markets may be subject to custodial and political risks, and volatility. Investment in foreign currency entails exchange risks.

HEDGING: Any hedging strategy using derivatives may not achieve a perfect hedge

INTEREST RATES: The value of bonds tends to decline as interest rates rise. The change in value is greater for longer term than shorter term

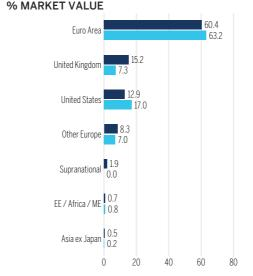
LEVERAGE: The use of leverage can provide more market exposure than the money paid or deposited when the transaction is entered into. Losses may therefore exceed the original amount invested.

MANAGER: Investment performance depends on the investment management team and their investment strategies. If the strategies do not perform as expected, if opportunities to implement them do not arise, or if the team does not implement its investment strategies successfully; then a fund may underperform or experience losses

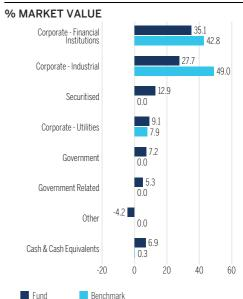
SUSTAINABILITY: A Sustainability Risk can be defined as an environmental, social or governance event or condition that, if it occurs, could cause an actual or potential material negative impact on the value of an investment.

Before subscribing, please refer to the Fund offering documents/prospectus for further risk factors and pre-investment disclosures. For the latest NAV, please visit

GEOGRAPHIC DISTRIBUTION



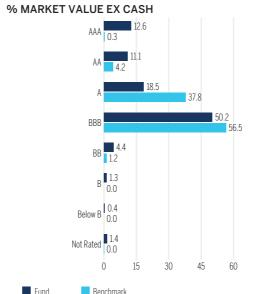
SECTOR DISTRIBUTION



Totals may not add up to 100% due to rounding. | EE stands for Emerging Europe

Totals may not add up to 100% due to rounding





TOP 10 CREDIT INDUSTRIES



Totals may not add up to 100% due to rounding. | Quality ratings are based on the lowest of Moody's, S&P, and Fitch. Ratings do not apply to the Fund itself. Ratings may change

In the following countries, this material is provided by: Canada: Wellington Management Canada ULC, a British Columbia unlimited liability company registered in the provinces of Alberta, British Columbia, Manitoba, New Brunswick, Newfoundland and Labrador, Nova contains, Prince Edward Island, Quebec, and Saskatchewan in the categories of Portfolio Management Europe GmbH which is authorised and regulated by the German Federal Financial Supervisory Authority (BaFin). Shares of the Fund may not be distributed or marketed in any way to German retail or semi-professional investors if the Fund is not admitted for distribution to these investor categories by BaFin. In Spain CNMV registration number 1236 for Wellington Management Funds (Luxembourg) CNMV registration number 1182 for Wellington Management (DIFC) Limited (WM DIFC), a registered in the DIFC with number 7181 and regulated by the Dubai Financial Survivos (PortSA). To the extent this Gucument relates to a financial product, such financial product is not subject to any form of regulation or approval by the DFSA. The DFSA has no responsibility for reviewing or verifying any prospectus or other documents in connection with any financial product to which this document may relate. The DFSA has not approved this document or any other associated documents not taken any steps to verify the information set out in this document, and has no responsibility for it. Any financial product to which this document relates to a financial product to which this document vertical to restrictions on its resale. Prospective purchasers should conduct their own due diligence on any such financial advisers of the fundament of the content of this document you should consult an authorised financial adviser. This document is provided on the basis that you are a Professional Client and that you will not copy, distribute or otherwise make this material available to any person. Hong Kong; Wellington Management Hong Kong, Limited (WFM) in submortised the content of the content of the proporat dissemination of the index data is permitted without the index provider's express written consent. | 378Y