Monthly Factsheet | 30 NOVEMBER 2024 For professional and accredited investors only. Not for further distribution. Marketing communication. Refer to the Fund prospectus, KID/KIID and/or offering documents before making investment decisions.

Wellington Next Generation Education Fund

WELLINGTON MANAGEMENT®

EUR D Accumulating Unhedged

SUMMARY RISK INDICATOR

4 5 1 2 Lowest Risk Highest Risk

Capital at risk: please refer to the bottom of this page for details about the Summary Risk

MORNINGSTAR™ MEDALIST RATING:



Analyst-Driven %: 10 Data Coverage %: 83 Morningstar Medalist Date: 31 October 2024

FUND DETAILS

Fund Inception: December 2021 Share Class Inception: December 2021 Fund Assets: USD 61.8 million NAV: FUR 10.37

Currency Hedging Type: Unhedged

KEY INFORMATION

Domicile: Luxembourg Regulatory Regime: UCITS Legal Structure: Corporate SICAV Dealing Frequency: Daily

Country Registration: Austria, Denmark, Finland, France, Germany, Ireland, Italy, Luxembourg, Netherlands, Norway, Singapore, Spain, Sweden, Switzerland, United Kingdom.

ISIN: LU2402388024

FUND CHARACTERISTICS

Asset-Weighted Market Capitalisation: USD 16.6 billion Beta (Projected) *: 8 5% Tracking Risk (Projected, Annualised) *: 46.9%

*Source: Wellington Noether Model (projected figures)

FEES AND PRICING

Minimum Investment: USD 5,000 Management Fee: 0.80% p.a Ongoing Charges Figure *: 1.89%

*The ongoing charges figure excludes Fund transaction costs, except in the case of depositary fees and an entry/exit charge paid by the Fund when buying or selling Shares in another collective investment undertaking. A detailed description of the charges that apply is set out in the section "Charges and Expenses" in the Prospectus. The ongoing charges figure may change over time. Charges applied will reduce the return potential of investments. I If an investor's own currency is different from the currency shown, costs could increase or decrease due to currency or exchange related fluctuations

For more information, please visit www.wellingtonfunds.com

SUMMARY OF INVESTMENT OBJECTIVE AND POLICY

The Wellington Next Generation Education Fund is actively managed and seeks long-term total returns in excess of the MSCI All Country World Index, primarily investing in companies that enable the provision of education services and are positioned to benefit from drivers of structural change across developed and emerging markets.

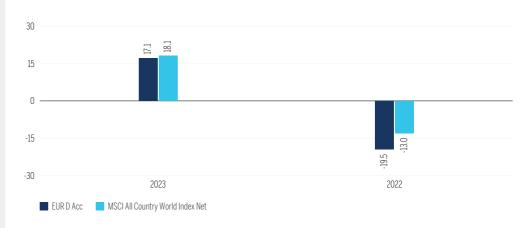
FUND PERFORMANCE (%)

Past performance does not predict future returns.

TOTAL RETURNS NET OF FEES AND EXPENSES

	YTD	1 MO	3 MOS	1 YR	3 YRS	5 YRS	10 YRS	INCEPTION
EUR D Acc	8.8	7.8	11.2	12.4	-	-	-	1.2
MSCI All Country World Index Net	25.9	6.6	8.7	30.3	-	-	-	9.7

CALENDAR YEAR RETURNS



DISCRETE ANNUAL PERFORMANCE

DEC '23 - DEC '22 - DEC '21 - DEC '20 - DEC '19 - DEC '18 - DEC '17 - DEC '16 - DEC '15 - DEC '14 -NOV '24 NOV '23 NOV '22 NOV '21 NOV '20 NOV '19 NOV '18 NOV '17 NOV '16 NOV '15

EUR D Acc	12.4	6.0	-	-	-	-	-	-	-	-
MSCI All Country World Index Net	30.3	5.7	-	-	-	-	-	-	-	-

Past results are not necessarily indicative of future results and an investment can lose value.

The inception date of the EUR D Acc share class is 21 December 2021. | Periods greater than one year are annualised. | If an investor's own currency is different from the currency in which the fund is denominated, the investment return may increase or decrease as a result of currency fluctuations. | Fund returns shown are net of EUR D Acc share class fees and expenses. Fund returns shown are net of actual (but not necessarily maximum) withholding and capital gains tax but are not otherwise adjusted for the effects of taxation and assume reinvestment of dividends and capital gains. The index returns, where applicable, are shown net of maximum withholding tax and assume reinvestment of dividends. | Please note the fund has a swing pricing mechanism in place. If the last business day of the month is not a business day for the Fund, performance is calculated using the last available NAV. This may result in a performance differential between the fund and the index. | Source: Fund - Wellington Management. Index - MSCI

FUND MANAGEMENT



Simon Charles Henry, 21 years of experience

Monthly Factsheet Wellington Next Generation Education Fund | EUR D Accumulating Unhedged

WHAT ARE THE RISKS?

CAPITAL: Investment markets are subject to economic, regulatory, market sentiment and political risks. All investors should consider the risks that may impact their capital, before investing. The value of your investment may become worth more or less than at the time of the original investment. The Fund may experience a high volatility from time to time

CONCENTRATION: Concentration of investments within securities, sectors or industries, or geographical regions may impact performance

CURRENCY: The value of the Fund may be affected by changes in currency exchange rates. Unhedged currency risk may subject the Fund to significant volatility.

EMERGING MARKETS: Emerging markets may be subject to custodial and political risks, and volatility. Investment in foreign currency entails exchange risks.

EQUITIES: Investments may be volatile and may fluctuate according to market conditions, the performance of individual companies and that of the broader equity market.

HEDGING: Any hedging strategy using derivatives may not achieve a perfect hedge.

INVESTMENT IN CHINA: Changes in Chinese political, social or economic policies or securities law and regulations may significantly affect the value of the Fund. Chinese securities may be subject to trading suspensions which could impact the Funds investment strategy and affect performance. Chinese tax law is applied under policies that may change without notice and with retrospective effect.

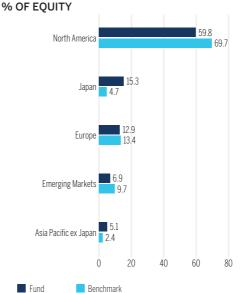
MANAGER: Investment performance depends on the investment management team and their investment strategies. If the strategies do not perform as expected, if opportunities to implement them do not arise, or if the team does not implement its investment strategies successfully; then a fund may underperform or experience losses.

SMALL AND MID-CAP COMPANY: Small and mid-cap companies' valuations may be more volatile than those of large cap companies. They may also be less liquid.

SUSTAINABILITY: A Sustainability Risk can be defined as an environmental, social or governance event or condition that, if it occurs, could cause an actual or potential material negative impact on the value of an investment.

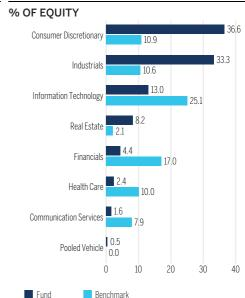
Before subscribing, please refer to the Fund offering documents/prospectus for further risk factors and pre-investment disclosures. For the latest NAV, please visit www.fundinfo.com.

REGIONAL DISTRIBUTION



Totals may not add up to 100% due to rounding

SECTOR DISTRIBUTION



Totals may not add up to 100% due to rounding. I Although the Fund is not constructed relative to a benchmark, the MSCI All Country World index can serve as a proxy for the broad equity market and is shown here for contextual purposes.

TOP 10 HOLDINGS

COMPANY NAME	MARKET	INDUSTRY	% OF EQUITY
Laureate Education	United States	Consumer Services	9.4
Wolters Kluwer	Netherlands	Commercial & Professional Services	8.7
Stride Inc	United States	Consumer Services	6.7
Gartner Inc	United States	Software & Services	6.4
Open Up Group Inc	Japan	Commercial & Professional Services	5.2
Adtalem Global Educa	United States	Consumer Services	5.0
Dayforce Inc	United States	Commercial & Professional Services	5.0
SLM Corp	United States	Financial Services	4.4
UNITE Group PLC/The	United Kingdom	Equity Real Estate Invest Trusts	4.2
Recruit Holdings Co	Japan	Commercial & Professional Services	4.0
Total of Top 10			59.0
Number of Equity Names			28

The individual issuers listed should not be considered a recommendation to buy or sell. The weightings do not reflect exposure gained through the use of derivatives. Holdings vary and there is no guarantee that the Fund currently holds any of the securities listed. Please refer to the annual and semi-annual report for the full holdings.

In the following countries, this material is provided by: Canada: Wellington Management Canada ULC, a British Columbia unlimited liability company registered in the provinces of Alberta. British Columbia, Manitoba, New Brunswick, Newfoundland and Labrador, Nova Scotia, Ontario, Prince Edward Island, Quebec, and Saskatchewan in the categories of Portfolio Management Europe GmbH which is authorised and regulated by the German Federal Financial Supervisory Authority (BaFin). Shares of the Fund may not be distributed or marketed in any way to German retail or semi-professional investors if the Fund is not distributed or marketed in any way to German retail or semi-professional investors if the Fund in son distributed or marketed in any way to German retail or semi-professional investors if the Fund in son distributed or marketed in any way to German retail or semi-professional investors if the Fund is not distributed or marketed in any way to German retail or semi-professional investors if the Fund is not distributed or marketed in any way to German retail or semi-professional investors if the Fund is not claim the funding of the Santana of the German retail or semi-professional investors if the Fund in son Charles of the German retail or semi-professional investors if the Fund is not claim the Financial product in the Santana of the German retail or semi-professional product in which this document may relate. The DFSA has not approved this document for any other associated documents nor taken any steps to verify the information set out in this document, and has no responsibility for it. Any financial product to which this document may relate. The DFSA has not approved this document for any other associated documents nor taken any steps to verify the information set out in this document, and has no responsibility for it. Any financial product to which this document may relate. This document may relate in the provided this document for the provided on the basis that you are a Professional Client and that you will no