For professional and accredited investors only. Not for further distribution. Marketing communication. Refer to the Fund prospectus, KID/KIID and/or offering documents before making investment decisions.

WELLINGTON MANAGEMENT®

USD S Accumulating Unhedged

Wellington Emerging Markets Health Care Equity **Fund**

SUMMARY RISK INDICATOR

4 1 2 Lowest Risk Highest Risk

Capital at risk: please refer to the bottom of this page for details about the Summary Risk

FUND DETAILS

Fund Inception: December 2021 Share Class Inception: December 2021 Fund Assets: USD 925,494.5 NAV: USD 8.31

Currency Hedging Type: Unhedged

KEY INFORMATION

Domicile: Luxembourg Regulatory Regime: UCITS Legal Structure: Corporate SICAV **Dealing Frequency: Daily**

Country Registration: Austria, Denmark, Finland, France, Germany, Ireland, Italy, Luxembourg, Netherlands, Norway, Singapore *, Spain,

Sweden, Switzerland, United Kingdom. ISIN: LU2404422649

*Restricted scheme

FUND CHARACTERISTICS

Asset-Weighted Market Capitalisation: USD 11.8 billion Beta (Projected) *: Tracking Risk (Projected, Annualised) *: 6.0% 61.8% Turnover:

*Source: Wellington Noether Model (projected figures)

FEES AND PRICING

Minimum Investment: USD 1 million Management Fee: 1.10% p.a. Ongoing Charges Figure *: 1.30%

*The ongoing charges figure excludes Fund transaction costs, except in the case of depositary fees and an entry/exit charge paid by the Fund when buying or selling Shares in another collective investment undertaking. A detailed description of the charges that apply is set out in the section "Charges and Expenses" in the Prospectus. The ongoing charges figure may change over time. Charges applied will reduce the return potential of investments. | If an investor's own currency is different from the currency shown, costs could increase or decrease due to currency or exchange related fluctuations

For more information, please visit www.wellingtonfunds.com

SUMMARY OF INVESTMENT OBJECTIVE AND POLICY

The Wellington Emerging Markets Health Care Equity Fund is actively managed and seeks long-term total returns in excess of the S&P BMI Emerging Markets Health Care Index, primarily investing in health care companies located in or deriving a significant proportion of revenue from emerging and frontier markets.

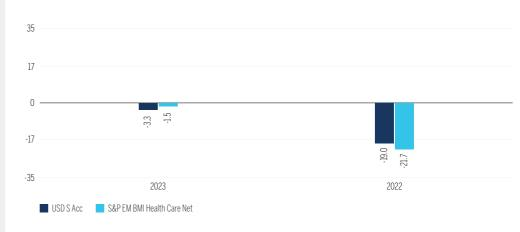
FUND PERFORMANCE (%)

Past performance does not predict future returns.

TOTAL RETURNS NET OF FEES AND EXPENSES

	YTD	1 MO	3 MOS	1 YR	3 YRS	5 YRS	10 YRS	INCEPTION
USD S Acc	5.2	8.9	19.9	8.6	-	-	-	-6.4
S&P EM BMI Health Care Net	10.8	9.2	18.1	15.3	-	-	-	-4.9

CALENDAR YEAR RETURNS



DISCRETE ANNUAL PERFORMANCE

OCT '23 - OCT '22 - OCT '21 - OCT '20 - OCT '19 - OCT '18 - OCT '17 - OCT '16 - OCT '15 - OCT '14 -SEP '24 SEP '23 SEP '22 SEP '21 SEP '20 SEP '19 SEP '18 SEP '17 SEP '16 SEP '15

USD S Acc	8.6	6.1	-	-	-	-	-	-	-	-
S&P EM BMI Health Care Net	15.3	6.7	-	-	-	-	-	-	-	-

Past results are not necessarily indicative of future results and an investment can lose value.

The inception date of the USD S Acc share class is 16 December 2021. | Periods greater than one year are annualised. | If an investor's own currency is different from the currency in which the fund is denominated, the investment return may increase or decrease as a result of currency fluctuations. | Fund returns shown are net of USD S Acc share class fees and expenses. Fund returns shown are net of actual (but not necessarily maximum) withholding and capital gains tax but are not otherwise adjusted for the effects of taxation and assume reinvestment of dividends and capital gains. The index returns, where applicable, are shown net of maximum withholding tax and assume reinvestment of dividends. | Please note the fund has a swing pricing mechanism in place. If the last business day of the month is not a business day for the Fund, performance is calculated using the last available NAV. This may result in a performance differential between the fund and the index. | Source: Fund - Wellington Management. Index - S&P

FUND MANAGEMENT



Rebecca Sykes, CFA 19 years of experience



Sue Su 11 years of experience

Monthly Factsheet Wellington Emerging Markets Health Care Equity Fund | USD S Accumulating Unhedged

WHAT ARE THE RISKS?

CAPITAL: Investment markets are subject to economic, regulatory, market sentiment and political risks. All investors should consider the risks that may impact their capital, before investing. The value of your investment may become worth more or less than at the time of the original investment. The Fund may experience a high volatility from time to time.

CONCENTRATION: Concentration of investments within securities, sectors or industries, or geographical regions may impact performance

CURRENCY: The value of the Fund may be affected by changes in currency exchange rates. Unhedged currency risk may subject the Fund to significant volatility.

EMERGING MARKETS: Emerging markets may be subject to custodial and political risks, and volatility. Investment in foreign currency entails exchange risks.

EQUITIES: Investments may be volatile and may fluctuate according to market conditions, the performance of individual companies and that of the broader equity market.

HEDGING: Any hedging strategy using derivatives may not achieve a perfect hedge.

INVESTMENT IN CHINA: Changes in Chinese political, social or economic policies or securities law and regulations may significantly affect the value of the Fund. Chinese securities may be subject to trading suspensions which could impact the Funds investment strategy and affect performance. Chinese tax law is applied under policies that may change without notice and with retrospective effect.

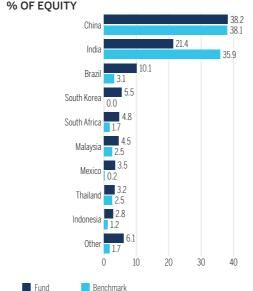
MANAGER: Investment performance depends on the investment management team and their investment strategies. If the strategies do not perform as expected, if opportunities to implement them do not arise, or if the team does not implement its investment strategies successfully; then a fund may underperform or experience losses.

SHANGHAI-HONG KONG STOCK CONNECT: Allows access to certain China A Shares listed on the Shanghai and the Shenzhen Stock Exchanges, securities could be recalled from the scope of the program which could restrict the Funds ability to implement its investment strategy effectively. The program is subject to quota limitations which may restrict dealing on a timely basis. Trading is subject to China A Share market rules, foreign shareholder restrictions and disclosure obligations and changes to laws, regulations and policies in China may affect share prices of securities held.

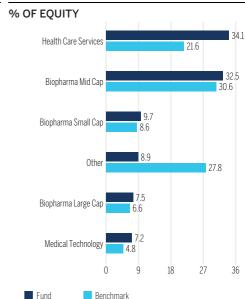
SUSTAINABILITY: A Sustainability Risk can be defined as an environmental, social or governance event or condition that, if it occurs, could cause an actual or potential material negative impact on the value of an investment.

Before subscribing, please refer to the Fund offering documents/prospectus for further risk factors and pre-investment disclosures. For the latest NAV, please visit www.fundinfo.com

GEOGRAPHIC BREAKDOWN



SECTOR DISTRIBUTION



Totals may not add up to 100% due to rounding.

Totals may not add up to 100% due to rounding.

TOP 10 HOLDINGS

COMPANY NAME	MARKET	INDUSTRY	% OF EQUITY
Apollo Hosp Ent Ltd	India	Health Care Equipment & Services	6.4
Innovent Biologics	China	Pharma, Biotech & Life Sciences	5.0
IHH Healthcare Bhd	Malaysia	Health Care Equipment & Services	4.5
Torrent Pharmaceutic	India	Pharma, Biotech & Life Sciences	4.5
Jiangsu Hengrui	China	Pharma, Biotech & Life Sciences	4.3
Cipla Ltd/India	India	Pharma, Biotech & Life Sciences	4.0
Hapvida Participacoe	Brazil	Health Care Equipment & Services	3.6
Fortis Healthcare	India	Health Care Equipment & Services	3.6
Genomma Lab Internac	Mexico	Pharma, Biotech & Life Sciences	3.5
Sino Biopharmaceutic	China	Pharma, Biotech & Life Sciences	3.3
Total of Top 10			42.7
Number of Equity Names			37

The individual issuers listed should not be considered a recommendation to buy or sell. The weightings do not reflect exposure gained through the use of derivatives. Holdings vary and there is no guarantee that the Fund currently holds any of the securities listed. Please refer to the annual and semi-annual report for the full holdings.

In the following countries, this material is provided by: Canada: Wellington Management Canada ULC, a British Columbia unlimited liability company registered in the provinces of Alberta, British Columbia. Manitoba, New Brunswick, Newfoundland and Labrador, Nova Scotia, Ontario, Prince Edward Island, Quebec, and Saskatchewan in the categories of Portfolio Manager and Exempt Market Dealer. UK: Wellington Management International Limited (WMIL), authorised and regulated by the Financial Conduct Authority (Reference number: 208573). Europe (ex. UK and Switzerland): marketing entity Wellington Management Europe GmbH which is authorised and regulated by the German retail or semi-professional investors if the Fund is not admitted for distribution to these investor categories by BaFin. In Spain CNMV registration number 1236 for Wellington Management Funds (Ireland) plc. Dubai: Wellington Management (DIFC) Limited (WM DIFC). a firm registered in the DIFC with number 7181 and regulated by the Dubai Financial Services Authority ("DFSA"). To the extent this document rand is not approved this document or any other associated documents nor taken any steps to verifying energy prospectus or other documents in connection with any financial product to which this document may relate any steps to verifying energy prospectus or other documents in connection with any financial product to which this document may relate to restrictions on its resale. Prospective purchasers should conduct their own due diligence on any such financial product. If you do not understand the contents of this document upon should consult an authorised financial adviser. This document is in conduct by the properties of this document and have prosponisibility for it. Any financial product to which this document relates may be estimated with a properties of the fundament of this document and have prosponisibility for it. Any financial product to which this document and have prosponisibility for it. Any financial product the vince prospective purchasers should