Fund prospectus, KID/KIID and/or offering documents before making investment decisions.



# Wellington Global Property Income Fund

WELLINGTON MANAGEMENT®

> USD S M4 Distributing Unhedged

# SUMMARY RISK INDICATOR



Lowest Risk
Capital at risk: please refer to the bottom of this page for details about the Summary Risk
Legislator.

# MORNINGSTAR™ RATING\*: ★★★★

# MORNINGSTAR™ MEDALIST RATING:



Analyst-Driven %: 10
Data Coverage %: 84
Morningstar Medalist Date:
31 July 2024

### **FUND DETAILS**

Fund Inception: May 2021 Share Class Inception: May 2021 Fund Assets: USD 1.1 million NAV: USD 9.15

Currency Hedging Type: Unhedged

# **KEY INFORMATION**

Domicile: Luxembourg
Regulatory Regime: UCITS
Legal Structure: Corporate SICAV
Dealing Frequency: Daily
Distribution Frequency: Monthly

Country Registration: Austria, Denmark, Finland, France, Germany, Ireland, Italy, Luxembourg, Netherlands, Norway, Singapore\*, Spain, Sweden, Switzerland, United Kingdom.

ISIN: LU2339370459

\*Restricted scheme

# **FUND CHARACTERISTICS**

Annualised Dividend Yield: 3.6%
Asset-Weighted Market Capitalisation: USD 24.5 billion
Beta (3 Yr): 0.91

Tracking Risk (3 Yr, Annualised): 3.5% Turnover: 94.5%

Income may fluctuate and is not guaranteed. Yield is an annualised share-class yield based on the previous month's dividends paid by the Fund. The Fund intends to pay dividends from income and profits, but if these are insufficient, they may be paid from share capital. Dividends are calculated gross (before deduction of fees, expenses and taxes), and while this increases the dividend, it may erode capital. Hedged share class dividends may be impacted positively or negatively by the difference in interest rates between the share class currency and the Fund's base currency.

#### **FEES AND PRICING**

Minimum Investment: USD 1 million Management Fee: 0.60% p.a. Ongoing Charges Figure\*: 0.75%

\*The ongoing charges figure excludes Fund transaction costs, except in the case of depositary fees and an entry/exit charge paid by the Fund when buying or selling Shares in another collective investment undertaking. A detailed description of the charges that apply is set out in the section "Charges and Expenses" in the Prospectus. The ongoing charges figure may change over time. Charges applied will reduce the return potential of investments. | If an investor's own currency is different from the currency shown, costs could increase or decrease due to currency or exchange related fluctuations.

For more information, please visit www.wellingtonfunds.com

#### SUMMARY OF INVESTMENT OBJECTIVE AND POLICY

The Wellington Global Property Income Fund is actively managed and seeks to deliver long-term total returns in excess of the FTSE EPRA/NAREIT Developed Dividend+ Index, with an additional focus on regular income. The Fund invests globally, primarily in quoted equity securities of companies or REITs (or equivalents) listed or traded on a regulated market which derive the main part of their revenue from the ownership, management and/or development of real estate.

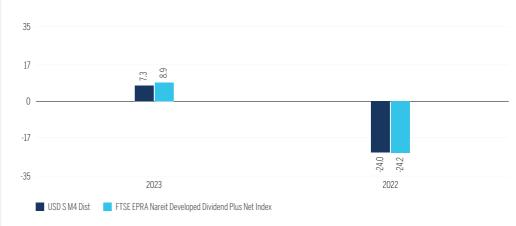
#### **FUND PERFORMANCE (%)**

Past performance does not predict future returns.

#### TOTAL RETURNS NET OF FEES AND EXPENSES

	YTD	1 MO	3 MOS	1 YR	3 YRS	5 YRS	10 YRS	INCEPTION
USD S M4 Dist	11.3	5.1	13.2	18.8	-1.7	-	-	0.5
FTSE EPRA Nareit Developed Dividend Plus Net Index	8.7	6.5	13.5	17.6	-2.7	-	-	0.0

#### **CALENDAR YEAR RETURNS**



# **DISCRETE ANNUAL PERFORMANCE**

SEP '23 - SEP '22 - SEP '21 - SEP '20 - SEP '19 - SEP '18 - SEP '17 - SEP '16 - SEP '15 - SEP '14 - AUG '24 AUG '23 AUG '22 AUG '21 AUG '20 AUG '19 AUG '18 AUG '17 AUG '16 AUG '15

USD S M4 Dist	18.8	-6.1	-14.9	-	-	-	-	-	-	-
FTSE EPRA Nareit Developed Dividend	17.6	-6.0	-16.7	-	-	_	-	-	-	-

#### Past results are not necessarily indicative of future results and an investment can lose value.

The inception date of the USD S M4 Dist share class is 18 May 2021. | Periods greater than one year are annualised. | If an investor's own currency is different from the currency in which the fund is denominated, the investment return may increase or decrease as a result of currency fluctuations. | Fund returns shown are net of USD S M4 Dist share class fees and expenses. Fund returns shown are net of dractual (but not necessarily maximum) withholding and capital gains tax but are not otherwise adjusted for the effects of taxation and assume reinvestment of dividends and capital gains. The index returns, where applicable, are shown net of maximum withholding tax and assume reinvestment of dividends. | Please note the fund has a swing pricing mechanism in place. Index - FTSE. | If the last business day of the month is not a business day for the Fund, performance is calculated using the last available NAV. This may result in a performance differential between the fund and the index. | Source: Fund - Wellington Management.

# **FUND MANAGEMENT**



Bradford Stoesser 23 years of experience



Xiaobo Ma, CFA 15 years of experience

Wellington Management Company LLP (WMC) is an independently owned investment adviser registered with the US Securities and Exchange Commission. WMC, along with its affiliates (collectively, Wellington Management), provides investment and investment advisory services to institutions around the world. This material and its contents may not be reproduced or distributed, in whole or in part, without the express written consent of Wellington Management. Nothing in this document should be interpreted as advice, nor is it a recommendation to buy or sell units in Wellington Management Funds (Luxembourg) III SICAV (the Funds). Investment in the Funds may not be suitable for all investors. The Funds on experiment (RID)/Key Information Document (KID)/Key Information Document

# Monthly Factsheet Wellington Global Property Income Fund | USD S M4 Distributing Unhedged

#### WHAT ARE THE RISKS?

CAPITAL: Investment markets are subject to economic, regulatory, market sentiment and political risks. All investors should consider the risks that may impact their capital, before investing. The value of your investment may become worth more or less than at the time of the original investment. The Fund may experience a high volatility from time to time.

**CONCENTRATION:** Concentration of investments within securities, sectors or industries, or geographical regions may impact performance.

CURRENCY: The value of the Fund may be affected by changes in currency exchange rates. Unhedged currency risk may subject the Fund to significant volatility.

**EMERGING MARKETS:** Emerging markets may be subject to custodial and political risks, and volatility. Investment in foreign currency entails exchange risks.

**HEDGING:** Any hedging strategy using derivatives may not achieve a perfect hedge.

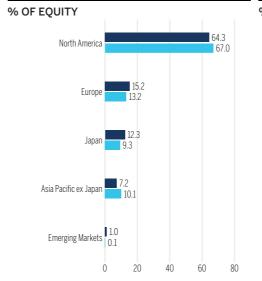
MANAGER: Investment performance depends on the investment management team and their investment strategies. If the strategies do not perform as expected, if opportunities to implement them do not arise, or if the team does not implement its investment strategies successfully; then a fund may underperform or experience losses.

REAL ESTATE SECURITIES: Real estate securities may be subject to the cyclical nature of real estate values; risk related to general and local economic conditions; overbuilding and increased competition; demographic trends; and increases in interest rates and other real estate capital market influences.

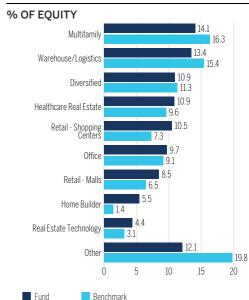
SUSTAINABILITY: A Sustainability Risk can be defined as an environmental, social or governance event or condition that, if it occurs, could cause an actual or potential material negative impact on the value of an investment.

Before subscribing, please refer to the Fund offering documents/prospectus for further risk factors and pre-investment disclosures. For the latest NAV, please visit www.fundinfo.com.

# REGIONAL DISTRIBUTION



# **SECTOR DISTRIBUTION**



Totals may not add up to 100% due to rounding.

Benchmark

Totals may not add up to 100% due to rounding.

#### **TOP 10 HOLDINGS**

COMPANY NAME	MARKET	SECTOR	% OF EQUITY
Prologis Inc	United States	Warehouse/Logistics	6.3
Welltower Inc	United States	Healthcare Real Estate	4.8
Avalonbay Cmntys Inc	United States	Multifamily	4.7
Mitsui Fudosan Co	Japan	Diversified	4.3
Extra Space Storage	United States	Self-Storage Facilities	3.9
Essex Ppty Tr	United States	Multifamily	3.8
Simon Ppty Grp Inc	United States	Retail - Malls	3.3
Innovative Industria	United States	Warehouse/Logistics	3.1
SL Green Realty Corp	United States	Office	2.7
Essential Prop	United States	Specialty Finance	2.7
Total of Top 10	_		39.6
Number of Equity Names			51

The individual issuers listed should not be considered a recommendation to buy or sell. The weightings do not reflect exposure gained through the use of derivatives. Holdings vary and there is no guarantee that the Fund currently holds any of the securities listed. Please refer to the annual and semi-annual report for the full holdings.

In the following countries, this material is provided by; Canada: Wellington Management Canada ULC, a British Columbia unlimited liability company registered in the provinces of Alberta, British Columbia, Manitoba, New Brunswick, Newfoundland and Labrador, Nova Scotia, Ontario, Prince Edward Island, Quebec, and Saskatchewan in the categories of Portfolio Management Market Dealer. UK: Wellington Management International Limited (WMIL), authorised and regulated by the Financial Conduct Authority (Reference number: 208573). Europe (ex. UK and Switzerland): marketing entity Wellington Management Europe GmbH which is authorised and regulated by the German Federal Financial Supervisory Authority (PBFa). Shares of the Fund may not be distribution to these investor categories by BaFin. In Spain CNMV registration number: 1285 for Wellington Management Funds (Luxembourg) CNMV registration number: 1286 for Wellington Management Funds (Luxembourg) CNMV registration number: 1287 for Wellington Management Funds (Luxembourg) CNMV registration number: 1286 for Wellington Management Funds (Luxembourg) CNMV registration number: 1286 for Wellington Management Funds (Luxembourg) CNMV registration number: 1286 for Wellington Management Funds (Luxembourg) CNMV registration number: 1286 for Wellington Management Funds (Luxembourg) CNMV registration number: 1286 for Wellington Management Funds (International Supervisor Punds of Punds Punds (Parket) Punds (Parke