### Monthly Factsheet | 31 AUGUST 2024

For professional and accredited investors only. Not for further distribution. Marketing communication. Refer to the Fund prospectus, KID/KIID and/or offering documents before making investment decisions.

# Wellington Credit Income Fund

# WELLINGTON MANAGEMENT<sup>®</sup>

USD S M4 Distributing Unhedged

#### SUMMARY RISK INDICATOR



Capital at risk: please refer to the bottom of this page for details about the Summary Risk Indicator.

## MORNINGSTAR™ RATING\*: ★★★

## MORNINGSTAR™ MEDALIST RATING:



Analyst-Driven %: 55 Data Coverage %: 88 Morningstar Medalist Date: 31 July 2024

## FUND DETAILS

Fund Inception: March 2021 Share Class Inception: March 2021 Fund Assets: USD 94.5 million NAV: USD 8.63 Currency Hedging Type: Unhedged KEY INFORMATION Domicile: Luxembourg Regulatory Regime: UCITS Legal Structure: Corporate SICAV Dealing Frequency: Daily Distribution Frequency: Donthly Country Registration: Austria, Denmark, Finland, France, Germany, Ireland, Italy, Luxembourg, Netherlands, Norway, Singapore\*, Spain, Sweden, Switzerland, United Kingdom. ISIN: LU2308174056

\*Restricted scheme

#### FUND CHARACTERISTICS

Annualised Dividend Yield:	6.3%
Average Quality *:	BBB-
Effective Duration:	5.2 yrs
Yield to Worst:	6.6%

Income may fluctuate and is not guaranteed. Yield is an annualised share-class yield based on the previous month's dividends paid by the Fund. The Fund intends to pay dividends from income and profits, but if these are insufficient, they may be paid from share capital. Dividends are calculated gross (before deduction of fees, expenses and taxes), and while this increases the dividend, it may erode capital. Hedged share class dividends may be impacted positively or negatively by the difference in interest rates between the share class currency and the Fund's base currency. "Quality ratings are based on the highest of Moody's, S&P, and Fitch. Ratings do not apply to the Fund istelf.

#### FEES AND PRICING

Minimum Investment: USD 1 million Management Fee: 0.45% p.a.

#### Ongoing Charges Figure \*: 0.57%

\*The ongoing charges figure excludes Fund transaction costs, except in the case of depositary fees and an entry/exit charge paid by the Fund when buying or selling Shares in another collective investment undertaking. A detailed description of the charges that apply is set out in the section "Charges and Expenses" in the Prospectus. The ongoing charges figure may change over time. Charges applied will reduce the return potential of investments. | If an investor's own currency is different from the currency shown, costs could increase or decrease due to currency or exchange related fluctuations.

For more information, please visit www.wellingtonfunds.com

## SUMMARY OF INVESTMENT OBJECTIVE AND POLICY

The Wellington Credit Income Fund is actively managed and seeks to deliver long-term total returns with a secondary focus on distributing managed income. The Fund will allocate dynamically across a broadly diversified portfolio of fixed income instruments from an investment universe which restricts exposures to fossil fuels, conventional weapons, tobacco, and cannabis. It will primarily invest in higher yielding fixed income credit sectors including but not limited to high-yield debt, investment grade credit, structured credit, emerging markets debt, government bonds and convertible bonds. The Fund will be managed to typically have an investment grade rating at portfolio level. The Fund is not constructed relative to a benchmark and does not use a benchmark for performance comparison purposes.

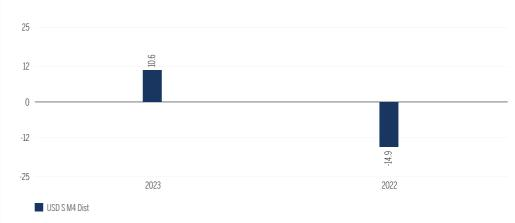
#### **FUND PERFORMANCE (%)**

Past performance does not predict future returns.

#### TOTAL RETURNS NET OF FEES AND EXPENSES

	YTD	1 MO	3 MOS	1 YR	3 YRS	5 YRS	10 YRS	SINCE INCEPTION
USD S M4 Dist	7.4	1.5	4.8	13.9	-0.2	-	-	0.6

#### CALENDAR YEAR RETURNS



#### DISCRETE ANNUAL PERFORMANCE

	SEP '23 -	SEP '22 -	SEP '21 -	SEP '20 -	SEP '19 -	SEP '18 -	SEP '17 -	SEP '16 -	SEP '15 -	SEP '14 -	
	AUG '24	AUG '23	AUG '22	AUG '21	AUG '20	AUG '19	AUG '18	AUG '17	AUG '16	AUG '15	
USD S M4 Dist	13.9	3.8	-16.0	-	-	-	-	-	-	-	

#### Past results are not necessarily indicative of future results and an investment can lose value

The inception date of the USD S M4 Dist share class is 31 March 2021. | Periods greater than one year are annualised. | If an investor's own currency is different from the currency in which the fund is denominated, the investment return may increase or decrease as a result of currency fluctuations. | Fund returns shown are net of USD S M4 Dist share class fees and expenses. Fund returns shown are net of actual (but not necessarily maximum) withholding and capital gains tax but are not otherwise adjusted for the effects of taxation and assume reinvestment of dividends and capital gains. | Please note the fund has a swing pricing mechanism in place. | If the last business day of the month is not a business day for the Fund, performance is calculated using the last available NAV. This may result in a performance differential between the fund and the index. | Source: Fund - Wellington Management.

#### FUND MANAGEMENT



Wellington Management Company LLP (WMC) is an independently owned investment adviser registered with the US Securities and Exchange Commission. WMC, along with its affiliates (collectively, Wellington Management), provides investment management and investment advisory services to institutions around the world. | This material and its contents may not be reproduced or distributed, in whole or in part, without the express written consent of Wellington Management), provides investment should be interpreted as advice, nor is it a recommendation to buy or sell units in Wellington Management Funds (Luxembourg) or Wellington Management Funds (Luxembourg) in JUSCAV (the Funds). Investment in the Funds management (AID) Prospectus, and latest annual report) before investing. For each country where the Funds are registered for sale, the prospectus and summary of investor rights in English, and the KIID/KID in English and an official language), are available at the Funds Transfer Agent State Street Bank International GmbH, Luxembourg Branch, 49, Avenue J.F. Kennedy L. - 1855 Luxembourg and from www. Wellington com/KIIDs. The Funds are authorised and regulated as a UCITS scheme by the Complaints Officer at WELLINGTON LUXEMBOURG S.a r.1, 33 avenue de la Liberté, L. - 1931 Luxembourg, the complaint procedure is also available free of charge at this address. In addition, the CSS Fis acting as an out-of-court resolution body. The Fund may decide to terminate marketing arrangements for shares in an EU Member State by giving 30 working days' notice. In Switzerland, the Fund formation. The Jones Representative and Paying Agent, BNP Paribas Securities Services, Selnaustrasse 16, 8002 Zurich, Switzerland. The Prospectuses are exponsible for any damages or losses arising from any use of this information. The overall Morningstar Rating is the summary expression of Morningstar Rating for a fund is derived from a methodologies, please go to global.morningstar com/managerdisclosures.] The Morningstar Medalist Rating is the summary expres

## Monthly Factsheet Wellington Credit Income Fund | USD S M4 Distributing Unhedged

#### WHAT ARE THE RISKS?

BELOW INVESTMENT GRADE: Lower rated or unrated securities may have a significantly greater risk of default than investment grade securities, can be more volatile, less liquid, and involve higher transaction costs.

CAPITAL: Investment markets are subject to economic, regulatory, market sentiment and political risks. All investors should consider the risks that may impact their capital, before investing. The value of your investment may become worth more or less than at the time of the original investment. The Fund may experience a high volatility from time to time.

**CONCENTRATION:** Concentration of investments within securities, sectors or industries, or geographical regions may impact performance.

**CREDIT.** The value of a bond may decline, or the issuer/guarantor may fail to meet payment obligations. Typically lower-rated bonds carry a greater degree of credit risk than higher-rated bonds.

**CURRENCY:** The value of the Fund may be affected by changes in currency exchange rates. Unhedged currency risk may subject the Fund to significant volatility.

EMERGING MARKETS: Emerging markets may be subject to custodial and political risks, and volatility. Investment in foreign currency entails exchange risks.

**HEDGING:** Any hedging strategy using derivatives may not achieve a perfect hedge.

**INTEREST RATES:** The value of bonds tends to decline as interest rates rise. The change in value is greater for longer term than shorter term bonds.

**LEVERAGE:** The use of leverage can provide more market exposure than the money paid or deposited when the transaction is entered into. Losses may therefore exceed the original amount invested.

MANAGER: Investment performance depends on the investment management team and their investment strategies. If the strategies do not perform as expected, if opportunities to implement them do not arise, or if the team does not implement its investment strategies successfully; then a fund may underperform or experience losses.

Before subscribing, please refer to the Fund offering documents/prospectus for further risk factors and pre-investment disclosures. For the latest NAV, please visit www.fundinfo.com.





Totals may not add up to 100% due to rounding.  $\mid$  EE stands for Emerging Europe & ME stands for Middle East.

## QUALITY DISTRIBUTION

#### % MARKET VALUE EX CASH

 $\Delta \Delta \Delta$ 

RBR

BB

Below B 1.9

Not Rated 2.2

Eund

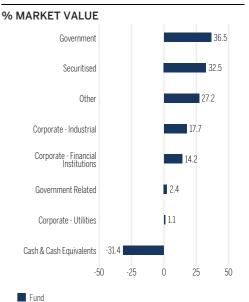
Ö

AA 3.1

A 2.2

12.8





Totals may not add up to 100% due to rounding

35.3

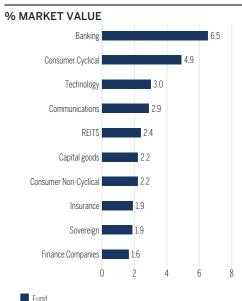
35.2

36

27

18

#### **TOP 10 CREDIT INDUSTRIES**



Totals may not add up to 100% due to rounding. | Quality ratings are based on the highest of Moody's, S&P, and Fitch. Where these ratings are not available, internal values have been used where possible. | Ratings do not apply to the Fund itself. Ratings may change.

In the following countries, this material is provided by: Canada: Wellington Management Canada ULC, a British Columbia unlimited liability company registered in the provinces of Alberta, British Columbia, Manitoba, New Brunswick, Newfoundland and Labrador, Nova Socia, Ontario, Prince Edward Island, Quebec, and Saskatchewan in the categories of Portfolio Manager and Exempt Market Dealer. UK: Wellington Management International Limited (WMLL), authoritsed and regulated by the German Federal Financial Supervisory Authority (BaFin). Shares of the Fund may not be distributed or marketed in any way to German retail or semi-professional investors if the Fund is not admitted for distribution to these investor categories by BaFin. In Spain CNMV registration number 1286 for Wellington Management Funds (Luxembourg) CNMV registration number 1286 for Wellington Management Funds (Lixembourg) ChWV registration number 1286 for Wellington Management Funds (Lixembourg) ChWV registration number 1286 for Wellington Management Funds (Lixembourg) ChWV registration number 1286 for Wellington Management Funds (Lixembourg) ChWV registration number 1286 for Wellington Management Funds (Lixembourg) ChWV registration number 1286 for Wellington Management Funds (Lixembourg) ChWV registration number 1286 for Wellington Management Funds (Lixembourg) ChWV registration number 1286 for Wellington Management Funds (Lixembourg) ChWV registration number 1286 for Wellington Management Funds (Lixembourg) ChWV registration number 1286 for Wellington Management Funds (Lixembourg) ChWV registration number 1286 for Wellington Management Funds (Lixembourg) ChWV registration number 1286 for Vellington Management Funds (Lixembourg) ChWV registration number 1286 for Vellington Management Funds (Lixembourg) ChWV registration number 1286 for Vellington Management Funds (Lixembourg) ChWV registration number 1286 for Vellington Management Funds (Lixembourg) ChWV registration number 1286 for Vellington Management Flands (Lixembourg) ChWV registration Number 7019

#### **GEOGRAPHIC DISTRIBUTION**