# Monthly Factsheet | 31 OCTOBER 2024

For professional and accredited investors only. Not for further distribution. Marketing communication. Refer to the Fund prospectus, KID/KIID and/or offering documents before making investment decisions.

# WELLINGTON MANAGEMENT®

# Wellington Emerging Markets Research Equity Core Fund

## **USD D Accumulating Unhedged**

## SUMMARY RISK INDICATOR



Capital at risk: please refer to the bottom of this page for details about the Summary Risk Indicator.

# MORNINGSTAR™ RATING\*: ★★

## **FUND DETAILS**

Fund Inception: November 2020 Share Class Inception: November 2020 Fund Assets: USD 38.2 million NAV: USD 8.81 Currency Hedging Type: Unhedged

## **KEY INFORMATION**

#### Domicile: Luxembourg

Regulatory Regime: UCITS Legal Structure: Corporate SICAV Dealing Frequency: Daily

Country Registration: Austria, Denmark, Finland, France, Germany, Ireland, Italy, Luxembourg, Netherlands, Norway, Singapore\*, Spain, Sweden, Switzerland, United Kingdom. ISIN: 11/2242790512

\*Restricted scheme

# FUND CHARACTERISTICS

Asset-Weighted Market Capitalisation:	USD 160.8 billion
Beta (3 Yr):	1.03
Tracking Risk (3 Yr, Annualised):	4.1%
Turnover:	81.3%

### FEES AND PRICING

Minimum Investment: USD 5,000

#### Management Fee: 0.70% p.a. Ongoing Charges Figure \*: 1.80%

"The ongoing charges figure excludes fund transaction costs, except in the case of depositary fees and an entry/exit charge paid by the Fund when buying or selling Shares in another collective investment undertaking. A detailed description of the charges that apply is set out in the section "Charges and Expenses" in the Prospectus. The ongoing charges figure may change over time. Charges applied will reduce the return potential of investments. | If an investor's own currency is different from the currency shown, costs

could increase or decrease due to currency or exchange related fluctuations

For more information, please visit www.wellingtonfunds.com

# SUMMARY OF INVESTMENT OBJECTIVE AND POLICY

The Wellington Emerging Markets Research Equity Core Fund seeks long-term total returns. The Fund is actively managed against the MSCI Emerging Markets Index, investing in large and mid-cap (core) equity securities of companies located in emerging market countries, inclusive of frontier market countries (as defined by MSCI) or deriving substantial revenues from them. The Fund will aim to maintain a maximum of 50% of the weighted average carbon intensity of the benchmark.

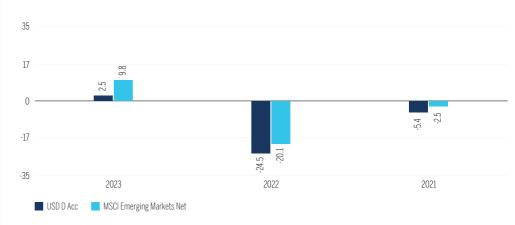
# FUND PERFORMANCE (%)

Past performance does not predict future returns.

# TOTAL RETURNS NET OF FEES AND EXPENSES

	YTD	1 MO	3 MOS	1 YR	3 YRS	5 YRS	10 YRS	SINCE INCEPTION
USD D Acc	10.7	-4.8	4.2	21.4	-6.5	-	-	-3.1
MSCI Emerging Markets Net	11.7	-4.4	3.6	25.3	-1.4	-	-	0.7

# CALENDAR YEAR RETURNS



### DISCRETE ANNUAL PERFORMANCE

					NOV '19 - OCT '20					NOV '14 - OCT '15
USD D Acc	21.4	9.2	-38.3	-	-	-	-	-	-	-
MSCI Emerging Markets Net	25.3	10.8	-31.0	-	-	-	-	-	-	-

#### Past results are not necessarily indicative of future results and an investment can lose value

The inception date of the USD D Acc share class is 17 November 2020. | Periods greater than one year are annualised. | If an investor's own currency is different from the currency in which the fund is denominated, the investment return may increase or decrease as a result of currency fluctuations. | Fund returns shown are net of USD D Acc share class fees and expenses. Fund returns shown are net of actual (but not necessarily maximum) withholding and capital gains tax but are not otherwise adjusted for the effects of taxation and assume reinvestment of dividends and capital gains. The index returns, where applicable, are shown net of maximum withholding tax and assume reinvestment of dividends. | Please note the fund has a swing pricing mechanism in place. | If the last business day of the month is not a business day of the Fund, performance is calculated using the last available NAV. This may result in a performance differential between the fund and the index. | Source: Fund - Wellington Management. Index - MSCI.

# FUND MANAGEMENT



Global Industry Analysts 19 years of average experience

Wellington Management Company LLP (WMC) is an independently owned investment adviser registered with the US Securities and Exchange Commission. WMC, along with its affiliates (collectively, Wellington Management), provides investment management and investment advisory services to institutions around the world. | This material and its contents may not be reproduced or distributed, in whole or in part, without the express written consent of Wellington Management. Nothing in this document should be interpreted as advice, nor is it a recommendation to buy or sell units in Wellington Management Funds (Luxembourg) or Wellington Management Funds (Luxembourg) or solicitation is lawful. Please read the latest Key Investor Information Document (KID)/KNP Information Document (KID) Prospectus, and latest annual report) before investing. For each country where the Funds are registered for sale, the prospectus and summary of investor rights in English, and the KIID/KND in English and an official language), are available at the Funds Transfer Agent State Street Bank International GmbH, Luxembourg Branch, 49, Avenue J.F. Kennedy L - 1855 Luxembourg and from www. Wellington.com/KIIDs. The funds are authorised and regulated as a UCTIS scheme by the Commission de Surveillance du out-of-court resolution body. The Fund may decide to terminate marketing arrangements for shares in an EU Member State by giving 30 working days' notice. I In Switzerland, the Fund offering documents can be obtained from the local Representative and Paying Agent, BNP Paribas Securities Services, Selnaustrasse 16, 8002 Zurich, Switzerland. The Prospectuses are exploiders are reposible in English. | Morningstar, Raing, \*A st at 31/10/2024. | The information contained herein: (1) is proprietary to Morningstar, (2) may not be copied or alust derived from a low gavented to the securities, based on risk-adjusted returns. Past performance is no guarantee of future results. © 2024 Morningstar, AII Rights Reservice. For more detailed information on Morningstar, 2)

## WHAT ARE THE RISKS?

CAPITAL: Investment markets are subject to economic, regulatory, market sentiment and political risks. All investors should consider the risks that may impact their capital, before investing. The value of your investment may become worth more or less than at the time of the original investment. The Fund may experience a high volatility from time to time.

CONCENTRATION: Concentration of investments within securities, sectors or industries, or geographical regions may impact performance.

**CURRENCY:** The value of the Fund may be affected by changes in currency exchange rates. Unhedged currency risk may subject the Fund to significant volatility.

**EMERGING MARKETS:** Emerging markets may be subject to custodial and political risks, and volatility. Investment in foreign currency entails exchange risks.

EQUITIES: Investments may be volatile and may fluctuate according to market conditions, the performance of individual companies and that of the broader equity market.

**HEDGING:** Any hedging strategy using derivatives may not achieve a perfect hedge.

INVESTMENT IN CHINA: Changes in Chinese political, social or economic policies or securities law and regulations may significantly affect the value of the Fund. Chinese securities may be subject to trading suspensions which could impact the Funds investment strategy and affect performance. Chinese tax law is applied under policies that may change without notice and with retrospective effect.

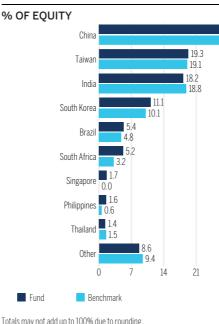
MANAGER: Investment performance depends on the investment management team and their investment strategies. If the strategies do not perform as expected, if opportunities to implement them do not arise, or if the team does not implement its investment strategies successfully; then a fund may underperform or experience losses.

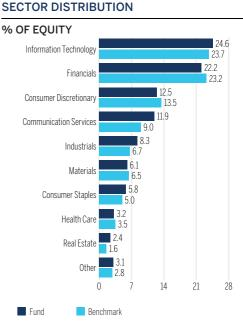
SHANGHAI-HONG KONG STOCK CONNECT: Allows access to certain China A Shares listed on the Shanghai and the Shenzhen Stock Exchanges, securities could be recalled from the scope of the program which could restrict the Funds ability to implement its investment strategy effectively. The program is subject to quota limitations which may restrict dealing on a timely basis. Trading is subject to China A Share market rules, foreign shareholder restrictions and disclosure obligations and changes to laws, regulations and policies in China may affect share prices of securities held.

SUSTAINABILITY: A Sustainability Risk can be defined as an environmental, social or governance event or condition that, if it occurs, could cause an actual or potential material negative impact on the value of an investment.

Before subscribing, please refer to the Fund offering documents/prospectus for further risk factors and pre-investment disclosures. For the latest NAV, please visit www.fundinfo.com.

## **GEOGRAPHIC BREAKDOWN**





Totals may not add up to 100% due to rounding.

### **TOP 10 HOLDINGS**

COMPANY NAME	MARKET	INDUSTRY	% OF EQUITY
Taiwan Semi	Taiwan	Semiconductors, Semiconductor Eqpmt	9.9
Tencent Holdings Ltd	China	Media & Entertainment	6.1
HDFC Bank Ltd	India	Banks	2.9
SK Hynix LLC	South Korea	Semiconductors, Semiconductor Eqpmt	2.4
Hon Hai Precision	Taiwan	Technology Hardware & Equipment	2.3
MediaTek Inc	Taiwan	Semiconductors, Semiconductor Eqpmt	2.2
Contemporary Amperex	China	Capital goods	2.1
Samsung Electronics	South Korea	Technology Hardware & Equipment	2.0
Meituan	China	Consumer Services	1.9
Shinhan Financial	South Korea	Banks	1.8
Total of Top 10			33.6
Number of Equity Names			113

27 L

27.4

28

The individual issuers listed should not be considered a recommendation to buy or sell. The weightings do not reflect exposure gained through the use of derivatives. Holdings vary and there is no guarantee that the Fund currently holds any of the securities listed. Please refer to the annual and semi-annual report for the full holdings.

In the following countries, this material is provided by: Canada: Wellington Management Canada ULC, a British Columbia unlimited liability company registered in the provinces of Alberta, British Columbia. Manitoba, New Brunswick, Newfoundland and Labrador, Nova Scotia, Ontario, Prince Edward Island, Quebec, and Saskatchewan in the categories of Portfolio Manager and Exempt Market Dealer. UK: Wellington Management Linerational Limited (WMLL), authorised and regulated by the Financial Conduct Authority (Reference number: 208573). Europe (ex. UK and Świtzerland): marketing entity Wellington Management Lind Scitzbuiton to these investor categories by BaFin. In Spain CNWV registration number 1236 for Wellington Management Linds (Luxenbourg) CNWV registration number 1236 for Wellington Management Funds (Luxenbourg) CNWV registration number 1236 for Wellington Management funds (Luxenbourg) CNWV registration number 1236 for Wellington Management funds (Luxenbourg) CNWV registration number 1236 for Wellington Management funds (Luxenbourg) CNWV registration number 1236 for Wellington Management funds (Luxenbourg) CNWV registration number 1236 for Wellington Management funds (Luxenbourg) CNWV registration number 1236 for Wellington Management funds (Luxenbourg) CNWV registration number 1236 for sociated documents not taken any steps to verify the information set out in this document not any fare associated document not set out this document not any other associated document and has no responsibility for it. Any financial product to which this document nay retares any beilington Management funds (Luxenbourg) CNWV registration any steps to verify the information set out in this document nay retares any beilington funcial available to any person. Hong Kong Wellington Management funds (Luxenbourg) CNWV registration and they ore sociated document rais and the provinces of has no responsibility for it. Any financial product to which this document nay teps to verify the information set out information fore associated nocuments a