

# J. Safra Sarasin



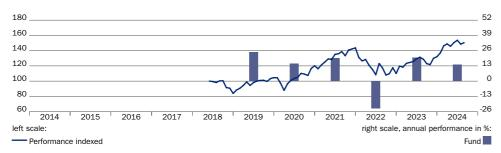
# JSS Sust. Equity - Next-Gen Consumer P EUR dist

Data as of 31 August 2024 | Source: JSS Investmentfonds Ltd | Page 1 of 2

#### **Fund Portrait**

The JSS Sustainable Equity - Next-Gen Consumer aims to deliver long-term capital growth. To achieve its objective, the fund invests globally, mainly in the equity of companies that target Next-Gen trends, mainly in, but not limited to, the consumer and media sectors. It will also systematically integrate financially-material ESG aspects throughout the entire investment process, in order to avoid controversial exposures, mitigate ESG risks and harness opportunities. Next-Gen consumers are defined as those born after 1980 i.e. generations Y, Z and alpha. The Sub-Fund is actively managed without replicating any benchmark. The Sub-Fund is managed without reference to any benchmark.

### Net Performance (in EUR) as of 31.08.2024



	1 Month	3 Months	YTD	1 year	3 years p.a.	5 years p.a. 10	years p.a.
Fund	1.22%	-0.09%	13.90%	16.79%	2.73%	8.31%	n.a.
BM	n.a.	n.a.	n.a.	n.a.	n.a.	n.a.	n.a.

	2023	2022	2021	2020	2019	Since Inception
Fund	20.00%	-23.38%	19.51%	14.84%	24.76%	50.41%
BM	n.a.	n.a.	n.a.	n.a.	n.a.	n.a.

Past performance does not guarantee future returns. The performance shown does not take account of any commissions and costs charged when subscribing and redeeming units.

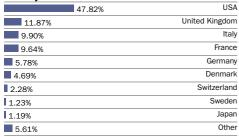
### **Top Ten Holdings**

Amazon Com	6.35%
Microsoft	4.75%
Ferrari NV	4.27%
Hermès International S.A.	4.00%
L'Oreal	3.65%

Haleon Plc	3.56%
Mercadolibre Inc	3.52%
Chipotle Mexican Grill Inc.	3.13%
Facebook Inc.	2.89%
Alphabet Inc	2.85%

Top 10 positions: 38.97%

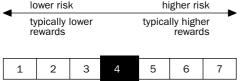
## **Country Allocation**



### **Sector Allocation**

45.23%	Consumer Discretionary
	Consumer Staples
	Communication Services
	Inform.Technology
	Health Care
	Materials
	Financials
	Other
	45.23%

# Risk and reward profile



The risk and reward category shown is based on historical data and can not be used as a reliable indicator of the future risk profile of the fund. The classification of the fund may change over time and is not a guarantee.

#### **Fund Overview**

Net asset value per	share	150.41
Fund size in millions	6	52.42
Investment company	y	J. Safra Sarasin Fund
	Man	agement (Luxembourg) S.A
Depositary		CACEIS Investor Service
		Bank S.A., Luxembourg
Portfolio manageme	nt	AM Equities
		Bank J. Safra Sarasin Ltd
Portfolio manager		Jean-Charles Belvo
		Kaisa Paavilainer
Domicile of fund		Luxembourg
ISIN code		LU1752455292
Swiss SecNo.		39 894 509
Bloomberg		JSGLPED LX
Launch date Share	class	31 May 2018
Launch date Sub-Fu	nd	31 May 2018
End of fiscal year		June
Ongoing charges*		2.19%
Management fee		1.60%
Reference currency		EUF
Dividend payment 2	023	EUR 0.00
Last dividend payme	ent	Octobe
Sales fee		max. 3.00%
Exit charge		0.0%
Legal structure		SICAV
Benchmark (BM)	No	representative benchmark
	availal	ble for this fund share class
SFDR classification		Article 8

\*The costs of managing the sub-fund are calculated quarterly in arrears and may vary. Detailed information on these costs and any additional costs can be found in the Sales Prospectus / KID.

### **Settlement Details**

n.a.
T+2 / T+2
12:00
yes
n.a.

Statistical Ratios	Fund		
Volatility	17.24%		
Beta	n.a.		
Sharpe Ratio	0.05		
Information Ratio	n.a.		
Tracking Error	n.a.		

The statistical ratios are calculated on the basis of the previous months (36 months, basis EUR). Riskfree interest rate: 1.79%



# J. Safra Sarasin

# JSS Sust. Equity - Next-Gen Consumer P EUR dist

Data as of 31 August 2024 | Source: JSS Investmentfonds Ltd | Page 2 of 2

#### Review

Global markets were slightly up in August but volatile at the start of the month. This was due to weaker than expected US non-farm payrolls and ISM manufacturing data for July, as well as the Bank of Japan rate hike followed by unwinding of yen carry trades. The Next-gen Consumer fund performed in line with the Morningstar category in August, with the year-to-date outperformance amounting to about 750 basis points. Consumer staples were strong during the month as the markets were first concerned about the state of the job market and strength of consumer demand in the beginning of the month. As the concerns were alleviated later on during the month, more cyclical sectors rebounded strongly. Amazon was a clear laggard during the month falling heavily beginning of the month on cyclical concerns. We continued to add defensive exposure by introducing Colgate, Zoetis and Walmart to the portfolio. We also built a position in Home Depot that is likely to benefit from lower rates. On the cyclical side we reduced Nvidia and Amazon.

#### Outlook

Whilst there are more signs of a weaker low-income consumer in the US and downtrading in the higher income bracket, the outlook continues to be well enough. Also, European consumers' real wage prospects are improving. While we identify some pockets of uncertainty (Chinese consumers, lower income households), we believe this remains a relatively favorable environment for consumption, especially for companies able to capitalise on new consumer trends. The portfolio strategy is unchanged. Consumer priorities are changing at a fast pace - a transformation driven by the specific consumption choices of next-gen consumers. We position the portfolio to benefit from this transformation with a concentrated selection of quality companies well exposed to next-gen consumer preferences across 12 subthemes. The quality bias is clear: the average ROE of companies in the portfolio currently sits above 23%, with modest leverage. The PE premium we pay for names in the portfolio seems to be justified when discounting superior quality and growth.

# Legal notices - Edition Switzerland:

Information for investors in Switzerland: This publication is marketing material for an investment, which has been prepared solely for the information and exclusive use of the recipient in Switzerland. The articles of incorporation as well as the annual and semi-annual reports, prospectus (all in German or English) and/or key information document (KID) are generally (in German, French, Italian, English) available free of charge from J. Safra Sarasin Investmentfonds Ltd. or at https://jsafrasarasin.com/content/jsafrasarasin/language-masters/de/products/funds-list.html The statements in this document neither can be interpreted as investment, tax or other advice nor do they constitute an offer nor an invitation to buy shares of the Sub-Fund, and do not replace individual advice and risk disclosure by a qualified financial, legal and/or tax advisor.

JSS Investmentfonds SICAV is a UCITS organised as an open-ended investment company (société d'investissement à capital variable – "SICAV") under the law of Luxembourg (the "Fund"), and is regulated by the Commission de Surveillance du Secteur Financier ("CSSF"). The investment described in this document is a sub-fund of JSS Investmentfonds SICAV (the "Sub-Fund"). Potential investors should consult the key information document (KID), the prospectus and all legally relevant local offering documents before making any investment and, in particular, inform themselves comprehensively about the risks associated with the Sub-Fund. Detailed information about risks and rewards is available in the prospectus or KID of the share classes of the Sub-Fund. Past performance is not indicative of current or future performance.

Performance was calculated on the basis of the net asset value and, if applicable, the reinvested gross dividend. When calculating the performance, all costs charged to the Fund and Sub-Fund were taken into account in order to obtain a net performance. The performance shown does not include (if and where applicable) any commissions and costs incurred at investor level on subscription and redemption of shares. Additional commissions, costs and taxes incurred at investor level have a negative impact on performance. Investments in foreign currencies involve a currency risk, as the return in the investor's currency may be higher or lower due to exchange rate fluctuations. The value of the investor's investment may therefore, as well as for other reasons, increase or decrease. Therefore, there is no guarantee that investors will receive back the full amount of their invested capital upon redemption.

The issuer of this factsheet is not in a position to provide details of any one-off or recurring commissions paid to the bank / by the bank and / or to the fund broker / by the fund broker in connection with this Sub-Fund. Source of performance data: J. Safra Sarasin Investmentfonds AG, Datastream & SIX. All views and forecasts are based on the best of the issuer's knowledge and belief at the time of publication and are subject to change without notice. As some of the information in this publication has been obtained from third parties, the accuracy, completeness and correctness of the information contained in this publication cannot be guaranteed. The list of countries where the Sub-Fund is registered can be obtained from J. Safra Sarasin Investmentfonds Ltd., which may decide to terminate the arrangements made for the marketing of the Fund or Sub-Fund in any given country. Persons domiciled, resident or located in the U.S. or having U.S. citizenship are not permitted to hold shares of the Sub-Fund and it is prohibited to publicly offer, issue or sell these shares to persons domiciled, resident or located in the U.S. or having U.S. citizenship. © J. Safra Sarasin